Agenda Item 2.3

Review of New Information on Threats to Small Cetaceans (reporting cycle 2017 only)

Marine debris

Document Inf.2.3.a

Report of the Joint ACCOBAMS/ASCOBANS/RAC-SPA workshop on marine debris and cetacean stranding (ECS 2018)

Action Requested

• Take note

Submitted by

ACCOBAMS



Secretariat's Note

The Rules of Procedure adopted at the ASCOBANS 8th Meeting of Parties remain in force until and unless an amendment is called for and adopted.

ACCOBAMS- ECS Joint WK on Marine Debris and Stranding /2018/ Report









REPORT OF THE JOINT ACCOBAMS/ASCOBANS/ECS/SPA-RAC WORKSHOP ON MARINE DEBRIS AND CETACEAN STRANDING



Friday 6th April 2018, La Spezia, Italy



Gouvernement Princier PRINCIPAUTÉ DE MONACO

This document has been prepared thanks to a financial support from Italy and from the Principality of Monaco and cannot, in any way, reflect the position of these Governments. ACCOBAMS- ECS Joint WK on Marine Debris and Stranding /2018/ Report



REPORT OF THE JOINT ACCOBAMS/ASCOBANS/ECS/SPA-RAC WORKSHOP ON MARINE DEBRIS AND CETACEAN STRANDING

Friday 6th April 2018, La Spezia, Italy

Ι.	INTRODUCTION	3
11.	MARINE LITTERS – (Chair: Mr. Mark SIMMONDS)	4
III.	CETACEAN STRANDINGS – (Chair: Mr. Patrick VAN KLAVEREN)	7
	DISCUSSION AND CONCLUSIONS: DATA MANAGEMENT AND NEEDS – (Chair: Mr. Aviad NN)	. 10
V.	RECOMMENDATIONS	. 13

ANNEXES

ANNEX I – AGENDA	. 15
ANNEX II – LIST OF PARTICIPANTS	. 16
ANNEX III – RELEVANT DEBRIS TO BE TARGETED FOR CETACEANS: A REVIEW OF AVAILABLE	
INFORMATION	. 25
ANNEX IV - DRAFT PROTOCOL FOR RELEVANT DATA GATHERING AND SHARING RELATED TO TH	ΙE
ISSUE OF MARINE DEBRIS AND CETACEANS	. 72
ANNEX V - SURVEY OF THE NATIONAL STRANDING NETWORKS IN THE ACCOBAMS AREA	. 86

I. INTRODUCTION

Cetaceans are known to be affected by marine litter through ingestion and entanglement in fishing nets; the phenomenon is well-known in the ACCOBAMS area, and information exists mainly from the monitoring of strandings in the Mediterranean and the Black Seas.

Overall, in comparison to the level of understanding that exists for some other marine species such as sea turtles and albatrosses, the current level of understanding of the threat posed by marine debris to cetaceans is poor (Simmonds, 2012).

In 2016, Parties to ACCOBAMS identified marine debris as a potentially key conservation issue to be addressed in priority by assessing impacts of ghost nets and plastic materials on cetaceans, in their 2017-2019 Work Programme. One way to improve the assessment would be to propose a standardized protocol to collect relevant data, including those to be collected through stranded cetaceans.

In this context, a collaborative approach of ACCOBAMS with other relevant Organizations is essential to address the issue of marine litter impacts. Therefore, a joint ACCOBAMS/ASCOBANS/SPA-RAC workshop on marine debris and cetacean stranding was held on Friday 8th April 2018 in La Spezia, Italy. It was organized jointly by the Agreement on Conservation of Cetaceans of the Black Sea, Mediterranean Sea and contiguous Atlantic area (ACCOBAMS), and the Agreement on the Conservation of Small Cetaceans of the Baltic, North East Atlantic, Irish and North Seas (ASCOBANS). Strengthening collaboration between global and regional intergovernmental organizations and NGOs interested in this issue was an objective of this workshop, in order to ensure better synergy and to optimize efforts.

It was supported by ACCOBAMS, through Voluntary Contributions from Italy and the Principality of Monaco, and by the Regional Activity Centre for Specially Protected Areas (SPA/RAC -MAP-UNEP).

The agenda of the workshop appears in <u>Annex 1</u> of the report.

More than eighty attendees from 21 different Countries participated in the workshop. The list of participants can be found in <u>Annex 2</u> of the report.

The workshop provided the opportunity (i) to further develop effective cooperation with the ongoing regional initiatives on marine debris, including ghost nets, (ii) to assess the impact of plastic materials on cetaceans and (iii) to discuss requirements for the development of a common approach and joint guidelines.

II. MARINE LITTERS – (Chair: Mr. Mark SIMMONDS)

• **Morgana Vighi** – MEDSEALITTER^{*}: setting common methodologies for monitoring floating litter and its impact on biodiversity in the Mediterranean Sea

Marine litter is a global threat for marine organisms, including large vertebrates as marine mammals. Unfortunately the semi enclosed Mediterranean basin is heavily affected by this issue. To prioritize marine conservation measures, consistent data are needed to analyse litter impact on marine fauna. Regional, national and international programs highlight the necessity of effective and widely agreed standardized monitoring protocols of floating litter and its impact. The (Interreg MED) MEDSEALITTER project rises in this framework and focuses on the development of effective methodologies to monitor the potential impact of macro litter on megafauna. The partnership of the project brings together Italy, France, Spain and Greece with scientific organizations, MPAs and NGOs to develop, test, and implement efficient monitoring protocols for marine litter both at basin and local MPA scale. The project focuses on monitoring both micro- and macro-litter, floating and ingested, using different methods and platforms of observation. During the first 'studying' phase synoptic monitoring of macrolitter and macro-fauna were conducted from different platforms (visually from ferries, smaller boats, and aircrafts, and through aerial photographs taken from aircrafts and drones). The effects of potential covariates were analysed to set the protocol parameters: type of platform (height / speed), strip width, weather and visibility conditions, experience of observers, lower size limit of items, prevalent item sizes and colors of items, type and resolution of sensors. Preliminary results highlight a series of recommendations for monitoring including: spatial and temporal stratification; adaptation of the collection data sheet, strip width and size classes of litter to the type of platform and techniques used; review of the JRC/UNEP-MAP masterlists according to surveys results; synoptically collection of macrofauna data to identify areas and seasons of higher risk. The draft protocol is going to be tested during 2018 in pilot areas representative of the various Mediterranean ecological conditions and results will be used both for the direct management of the MPAs involved in the project and to support the establishment of standardized conservation procedures at large basin scale.

• Léa David – Floating marine litter distribution and overlap with cetacean distribution in the western Mediterranean sea

Léa David presented on behlaf of her co-authors Di-méglio N. and Campana I., their study investigating the composition, density and distribution of floating macro-litter along the Liguro- Provençal basin with respect to cetaceans presence. Survey transects were performed in summer between 2006 and 2015 from sailing vessels with simultaneous cetaceans observations. During 5171 km travelled, 1993 floating items were recorded. Plastics was the predominant category (86.7%) and overall mean density reached 15 items/km². Kernel density estimation for plastics revealed ubiquitous distribution rather than high accumulation areas, mainly due to the circulation dynamics of this area. The presence range

^{*} Vighi Morgana¹; Aguilar Alex¹; Arcangeli Antonella²; Atzori Fabrizio³; Borrell Asunción¹; Carosso Lara³; Crosti Roberto²; Darmon Gaëlle⁴; David Léa⁵; Di-Méglio Nathalie ⁵; Di Vito Stefania⁶; Fraija-Fernández Natalia⁷; Frau Francesca²; Gambaiani Delphine⁴; Garcia-Garin Odei¹; Miaud Claude⁴; Raga Juan Antonio⁷.

¹University of Barcelona – Spain; ²ISPRA - Italy; ³Capo Carbonara MPA - Italy; ⁴Cnrs-cefe -France; ⁵EcoOcéan Institut - France; ⁶Legambiente ONLUS - Italy; ⁷University of Valencia - Spain.

of cetaceans (259 sightings, 6 species) corresponded by ~50% with plastic distribution, indicating high potential of interaction, especially in the eastern part of the area, but effective risks for marine species might be underrepresented. Amongst the perspectives, data collecting from ferries (FLT Network med), on marine litter and fauna in parallel, might expand the coverage in the Mediterranean Sea and allow such analysis at a larger scale.

• **Marian Paiu** – Project on the Black Sea Cross border cooperation program: Assessing the vulnerability of the Black Sea marine ecosystem to human pressures - ANEMONE

The scope of the project ANEMONE is an harmonized monitoring and assessment, based on scientific knowledge, of the sea and coast is the indispensable basis for the management of human activities, in view of promoting sustainable use of the seas and coasts and conserving marine ecosystems and their sustainable development.

The overall objective is to deliver, through collaborative efforts among partners, a common strategy, themes and products related to regional harmonized monitoring and assessment of the Black Sea, as an indispensable basis for the management of human activities in view of promoting sustainable use of the Black Sea and its coasts and conserving its marine ecosystems.

• University of La Rochelle & Benjamin Guichard** - Sea mammals and marine litter: existing protocols, data and analyses from French waters

Interaction of sea mammals with marine litter is ancient but poorly documented. So far the issue has not been a primary objective for monitoring in France, therefore available data are by-products of preexisting protocols, mostly anecdotal information and little summary statistics. This presentation gives an overview of the French stranding network, provides available information on marine mammal interaction with marine litter, as documented from stranded animals, and shows an attempt to map risk areas from aerial surveys. The French strading network has been established in 1972 and its general goal is to monitor changes marine mammal species composition, cause of death, health status, biological parameters. It is composed of 400 field correspondents, including 25 veterinarians, and is run the national marine mammal stranding data base and associated organ and tissue bank. An online reporting system is now available. Routine analyses include carcass drift back calculation to identify areas of mortality at sea, age and reproductive status, necropsies – including entanglement in marine litter - and associated analyses. Other analyses (diet including ingestion of marine litter, contaminants, genetics, stable isotopes) are conducted on a project by project basis. Among seals, 0.5% individuals were found to be entangled in marine litter, over the period 2000-present, whereas for cetaceans no more than 0.1% were found entangled, mostly deep-divers as sperm or beaked whales. As a complement to stranding data, aerial visual survey can provide valuable data on the distribution of marine litter floating at sea and allow risk areas to be highlighted by examining how marine megafauna and marine litter distributions overlap. An example of this approach involving sea turtles is given.

^{**} Benjamin Guichard¹, Cécile Dars², Fabien Demaret², Vincent Ridoux^{2,3},

^{1 -} Agence Française pour la Biodiversité, Brest;

^{2 -} Observatoire Pélagis, Université de La Rochelle/CNRS, La Rochelle;

^{3 -} CEBC, Université de La Rochelle/CNRS, La Rochelle

• Nino Pierantonio - Relevant debris to be targeted for cetaceans

The 2017-2019 Work Programme of The Agreement on the Conservation of Cetaceans of the Black Sea, Mediterranean Sea and contiguous Atlantic area (ACCOBAMS) requested an assessment of the impact of plastic bags, microplastics and other plastic materials ingested by cetaceans. This review considers the available information, which has increased in recent years, although a clear and quantifiable assessment of effects specifically on cetaceans remains elusive. Here we identify the cetacean species in which impacts of plastic debris and, more generally, marine litter have been documented. The types of debris affecting cetaceans are also presented.

The study concludes that cetaceans are affected by a wide range of types of debris and that effects range from negligible, through chronic to debris-related mortalities, although clear cases of ingested marine debris causing deaths remain few and scattered. The study is unable at this time to point at particular debris types as presenting a particular threat to cetaceans but we do make a series of recommendations which will help this situation to be better understood and addressed. These includes development and dissemination of standard post mortem protocols and further research to identify hot-spots.

The full study is available in <u>Annex 3</u> of the report.

• Mark Simmonds - Draft protocol for relevant data gathering and sharing related to the targeted debris

It is essential to identify standardised procedures to collect information on debris, and to be included in the many well established necropsy protocol already existing worldwide.

The study proposes that the following types of information related to marine debris, should be collected during cetacean strandings :

- 1. Post-mortem examinations should be conducted using a classical differential diagnostic approach, when possible, to enable:
 - a. The detection of trauma, chemical exposure and other sequelae related to exposure; and
 - b. The analysis of their roles in contributing to morbidity and mortality in the context of other potential causes, such as infectious or non infectious disease, nutrition, and other possible aetiologies.
- In situations when a full differential diagnostic approach is not possible, efforts to document the presence of marine debris, both ingested and entangled, should still be put into place. These efforts should focus on both macrodebris and microdebris and should include the following components:
 - a. Standard cetacean necropsy protocols should be followed (e.g. McLellan et al. 2004, Pugliares et al. 2007, Moore & Barco 2013);
 - Gross necropsy examination and report: description, sketches, images, measurements, collection and preservation of entanglement/debris, and affected body part(s);
 - c. The entire gastrointestinal tract should be opened and examined, and debris should be characterised by:
 - i. Material (if plastic, polymer type e.g. polyethylene, polypropylene, polystyrene, polyamide (nylon), polyester, acrylic, polyoximethylene,

polyvinyl, polyvinylchloride, poly methylacrylate, polyethylene terephthalate, alkyd, polyurethane).

- ii. Size (please refer to the definition of micro-, meso- and macrodebris): the size of each item should be recorded.
- iii. Colour (e.g. transparent, crystalline, white, clear-white, cream, red, orange, blue, opaque, black, grey, brown, green, pink, tan, yellow)
- Shape (e.g. for pellets: cylindrical, disks, flat, ovoid, spheroids; for fragments: rounded, sub-rounded, sub-angular, angular; for general- irregular, elongated, degraded, rough, and broken edges)
- v. Mass
- vi. Volume
- d. All evidence should be identified as to source using established techniques (Browne et al. 2010, 2015b, a) as practical and in collaboration with the relevant industries, to maximize the integration of data into these industries, such as plastics and fishing.
- e. Further analyses such as histopathology, imaging, analytical chemistry, blood test and organ function tests, should be undertaken to document the presence of and type of debris as well as possible impacts.
- f. Criteria for the assignation of degree of confidence of findings (e.g. quality of data) of entanglement or ingestion contributing to or causing morbidity and mortality should be used (Moore et al. 2013).

The full study is available in <u>Annex 4</u> of the report.

III. <u>CETACEAN STRANDINGS – (Chair: Mr. Patrick VAN KLAVEREN)</u>

• Patrick Van Klaveren – Overview of National Stranding Networks in the ACCOBAMS Area

During the Sixth Meeting of the Parties to ACCOBAMS (Monaco, 22-25 November 2016), Parties requested the ACCOBAMS Scientific Committee to approach the ECS, IWC and ASCOBANS in order to develop a <u>common operational stranding¹ protocol</u> taking into account the proposed common definitions, the common data collection and the common necropsy protocol annexed to the Resolution 6.22.

Therefore, in order to draft recommendations, the ACCOBAMS Secretariat launched through the national focal points a questionnaire and a template "Stranding Network Organisation".

18 Countries (including 13 regional entities in Italy and Spain) answered to the questionnaire listing 102 entities involved in the national stranding networks (tab1). Unfortunately, none of the countries answered to the question "if you don't have a stranding network, why? "

Some of the information were collected from previous reports as the countries didn't answered or were in a process of restructuring their network.

The description of the involvement of each entities shows 25 which have a role in national coordination and give some precise information on the main others topics they are tackling, like biological analysis, reporting, necropsies.

¹ The term "stranded cetacean" is expanded to include animals, dead or alive found floating or swimming, respectively, in shallow waters, in the latter case, showing clear signs of physiological dysfunction.

Most of the Countries have either a well-documented on the field data collecting tool or a simple list of items to be observed.

From the questionnaire, some information could be collected on specific topics like necropsies, tissues banks, release and rehabilitation centre and the attention on marine debris during necropsies.

In some countries, the national coordinators implement a lot of missions but in others functions were dispatches in several specialised entities in a more "mature" networking system.

In the description of the "strong and weak topics", as quoted by the countries, it is clears that several countries are willing to go further in the analyse of data collected in particular related to the cause of the death and better use of the sampling for further studies. This was also reflected in the assistance or support expected from the ACCOBAMS permanent Secretariat.

The relation to MEDACES was actually the less documented aspect from the answers received. No one commented on the use of MEDACES data.

Follow up from the survey:

- On the field, it is clear that the well documented resolution ACCOBAMS 6.22 should be completed by a proposition of field datasheet for some countries able also to facilitate communications through the existing national data banks.
- This datasheet could be completed by some items related to marine debris.
- A web access dynamic register of the involved entities could be drafted including the availability for exchange and cooperation.
- Capacity building is needed in some several for samplings, necropsies and exchange with tissues banks

The full study is available in <u>Annex 5</u> of the report.

• Aline Kuehl-Stenzel - Overview National Stranding Networks in the ASCOBANS area

The aim of the Agreement is to promote close cooperation between countries, with a view to achieving and maintaining a favourable conservation status for small cetaceans throughout the Agreement Area. The principal measures by which this objective is to be achieved are outlined in the Conservation and Management Plan, which appears as an Annex to the Agreement, and which requires Parties, inter alia:

- to establish an efficient system for reporting and retrieving by-catches and stranded specimens and to carry out, in the framework of the studies mentioned above, full autopsies in order to collect tissues for further studies and to reveal possible causes of death and to document food composition. The information collected shall be made available in an international database.
- to establish the obligation to release immediately any animals caught alive and in good health. (applies to live stranded animals also)

Resolution 8.10: Small Cetacean Stranding Response (2016) Calls for best practise guidelines for response to strandings events and establishment of an updated strandings protocol within the frameworks of IWC, ACCOBAMS and ECS.

Morever, in line with Resolution 8.1 ASCOBANS' national reporting in 2018 (covering 2017) focusses on bycatch, resource depletion, marine debris, surveys & research, use of bycatches & **strandings**.

• Lonneke I. Ijsseldijk - Strandings and marine debris: an overview for the Dutch situation***

Stranding records in the Netherlands are maintained by the Natural History museum of Leiden Naturalis, since 1970's and currently hold thousands of records, dating back as early as the 1255. The database is updated at least once a week and all records can be viewed online at <u>www.walvisstrandingen.nl</u>. Stranding numbers of harbour porpoises have always been below 100 per year, but increase since the 2000's till on average around 600 strandings annually nowadays, with peak years in 2011 and 2013 both counting almost 900 stranded porpoises. The beaches of the Netherlands, bordering the southern North Sea, are all sandy and well populated, therefore it is believed that all stranded animals are found and eventually reported. Since 2006, post mortem examination on a subsample of all stranded cases are conducted at the Faculty of Veterinary Medicine, Utrecht University (UU), by experienced veterinarians and biologist. The main aim of the research is to determine causes of death, especially the discrimination between natural and anthropogenic causes. The research is funded by the Dutch Government, due to the involvement of this species in several regional, international convention (e.g. ASCOBANS, MSFD and Habitat Directives). In addition, samples for tissue banking and other researches are collected.

One of the additional project that the UU is involved in focusses on the presence of marine debris in stranded cetaceans. This is a collaboration with Wageningen Marine Research and Bureau Waardenburg. Collectively, we published the results of the examination of 654 harbour porpoise stomachs for the presence of marine debris in AMBIO in January 2018². We showed that the frequency of occurrence of plastic litter was 7% using overflow method, but this percentage increased to 15% using a 1mm sieve in addition to the overflow method. We concluded that standardization of methods is necessary, as proven by our study, but that in general harbour porpoises in our sample size presented a low frequency of ingestion of minor numbers and masses of litter items. Therefore, porpoises do not seem to be the strongest candidate for annual monitoring of marine debris, as only catastrophic changes may become visible during monitoring of this species. In addition, post mortem investigations did not reveal any cases of fatal plastic ingestion, but at least one case of fatal entanglement in fishing gear (non-bycatch).

From ten other species comprising of 34 individuals (both baleen- as well as toothed whales), gastrointestinal tracts were analysed. Plastic items were found in sperm whales³ and beaked whales⁴, but not in any other species and no cases of fatal ingestion were determined. Standardized protocol are however required in order to compare results between animals, species and international, with considerations among sample procedure started at the stranding event. This include a best practise per species (e.g. which parts to sample from which species, depending on their size), logistics, environmental pollution from items flying in during beach necropsies, as well as in the lab.

^{***} By: Lonneke L. IJsseldijk, Faculty of Veterinary Medicine, Utrecht University

² van Franeker, J. A., Rebolledo, E. L. B., Hesse, E., IJsseldijk, L. L., Kühn, S., Leopold, M., & Mielke, L. (2018). Plastic ingestion by harbour porpoises Phocoena phocoena in the Netherlands: Establishing a standardised method. Ambio, 47(4), 387-397.

³ Unger, B., Rebolledo, E. L. B., Deaville, R., Gröne, A., Usseldijk, L. L., Leopold, M. F., ... & Herr, H. (2016). Large amounts of marine debris found in sperm whales stranded along the North Sea coast in early 2016. Marine pollution bulletin, 112(1-2), 134-141.

⁴ Rebolledo, E. L. B., IJsseldijk, L. L., Geelhoed, S.C.V. (2018). Investigating the occurrence of marine debris in stranded whales and dolphins in the Netherlands. Poster at European Cetacean Society conference, La Spezia, Italia, no. BS06.

• **Rob Deaville** - Evidence (positive and negative) of marine debris ingestion from the UK stranding programme side

• Sandro Mazzariol – The Data collection form proposed in the ACCOBAMS Resolution 6.22

An autopsy, also known as a postmortem examination or necropsy, is a specialized procedure that consists of a thorough examination of a carcass by dissection to determine the cause and manner of death and to evaluate any disease or injury that may be evident. It is usually performed by a specialized veterinarian with a specific training in animal pathology. If trained personnel is not available, veterinarians and/or biologist with an adequate training in cetaceans' anatomy could perform part of the gross and sampling procedures, as well as some of the main ancillary analyses (for instance life history, genetics, gastric content analyses, toxicological studies).

Information has scientific value only when carefully documented data are collected systematically using appropriate terminology. Depending on conditions listed in paragraph 1, data collection, as well as the postmortem procedure, may be basic (Level A), intermediate (Level B), or detailed (Level C). The use of standardized data sheets and forms is recommended working on the field. Please refer to the ACCOBAMS Resolution 6.22.

IV. DISCUSSION AND CONCLUSIONS: DATA MANAGEMENT AND NEEDS – (Chair: Mr. Aviad SCHEININ)

• **Benjamin Guichard** – INDICIT: Is entanglement a relevant indicator of the impact of marine litter on marine mammals with marine debris?

INDICIT (Implementation Of Indicators Of Marine Litter On Sea Turtles And Biota In Regional Sea Conventions And Marine Strategy Framework Directive Areas), is a two year project (february 2017 – february 2019 funded by the European Union. The consortium, composed of researchers from 7 different countries, is committed to support the implementation of EU's Marine Strategy Framework Directive (MSFD) and other international environmental policies aiming at protecting the marine environment (especially the Barcelona convention, the OSPAR convention, the HELCOM etc).

INDICIT focuses on the Descriptor 10 of the MSFD ("Marine Litter"), which aims to maintain or achieve the Good Environmental Status (GES) of the marine environment by 2020 with respect to marine litter. The overarching aim is to develop a set of standardized tools for monitoring the impacts of litter on marine fauna as bio-indicators: Indicator 1 "macro-litter ingested by sea turtle (debris items >5 mm)", Indicator 2 "Marine wildlife entanglement in debris (all taxa)" and Indicator 3 "micro-litter ingested by fish/ sea turtle (debris items <1mm)".

Targeted species were evaluated and the feasibility of implementing an entanglement indicator was assessed through a survey involving stranding/rescue networks, biologists and field naturalists. Cetaceans, sea birds, marine turtles, sharks but also benthic invertebrates were tested as indicator species. The main constraint for using vertebrates was linked to the difficulty to distinguish entanglement caused by active gears or by ghost fishing gears. The use of benthic invertebrates as a potential indicator of interactions between marine organisms and litter, monitored through Remotely Operated Vehicles, was also discussed.

• Céline Arnal - OBSENMER

OBSenMER is a collaborative platform that facilitates the capture and analysis of observations at sea. It concerns all types of observations: marine mammals, sea turtles, fish, birds, but also human activities, such as boating, fishing. , pollution, etc.

OBSenMER is aimed at collecting and sharing data on the Mediterranean macro-fauna and envitonmental factors.

A possible development of OBSenMER would be a dynamic interface for general public application (cetacean stranding monitoring, turtle nesting monitoring, marine waste monitoring), a creation of a new user type (species or group referees), exportation tools...

More information on http://www.obsenmer.org/ .

• Rob Deaville - A web-accessed database for marine mammal stranding and necropsy data

Across the ASCOBANS region, several long-term strandings monitoring and investigation programmes have been in place for several decades. Data that are collected during the course of such investigations are routinely recorded on national/local databases and in many instances, made available through reports and/or public release of information.

However, no centralised point of access across the ASCOBANS region currently exists to facilitate the display of centralized data on both strandings and any necropsies that may have been carried outSeveral international initiatives are currently being pursued that have lead or will lead to such data portals on strandings e.g. the Mediterranean Database for Cetacean Strandings (MEDACES) in the ACCOBAMS region and the 'Marine Mammal Health Monitoring and Analysis Platform in the USA (Simeone et al. 2015). The creation of a web-accessed database of data on strandings in the ASCOBANS region would help facilitate the delivery of a long-standing objective of the Conservation and Management Plan of the Agreement.

It would initially allow periodic upload and display of data on strandings, followed at a later date by the upload and display of data on causes of death in animals where necropsies have been carried out. It would allow display to a variety of end users, with allocation of appropriate access levels. End users could include, but not be limited to the general public, media/press, policy officials, the scientific community and of course, stranding networks that contribute data.

The collective integration of stranding datasets across the region, leading to the production of a significant combined dataset on strandings over a 20+ year period, would create significant synergies between stranding networks and will hopefully help facilitate additional collaborations. The inception of such a system would also potentially enable more efficient investigation of issues that may be transnational in nature (e.g. Dolman et al. 2008, Unger et al. 2016, Peltier et al. 2017).

The putative web-accessed database would also help promote the roles of all stakeholders involved in the project, from ASCOBANS and Parties and Range States to national funders and of course, collaborating stranding networks. Finally, it would help educate and inform the public about the drivers behind cetacean stranding events and enable us to further our understanding of a wide range of issues, so that we can try to improve the long-term conservation status of these charismatic marine species.

• Sandro Mazzariol – The necropsy protocol proposed in the ACCOBAMS Resolution 6.22

In order to quantify and explain the real impact of diseases, human activities and other causes of stranding, it is necessary to perform systematically postmortem examination of cetaceans found

stranded on the coast. These procedures should be carried out through a shared approach in order to compare and exchange data collected during necropsies.

These approaches should be maintained not only within the ACCOBAMS Area but worldwide since the need of comparison and sharing is a common feeling. For these reasons, the document has been prepared after consulting several colleagues (i.e. pathologists, stranding responders) working in the ACCOBAMS and ASCOBAMS Areas and also within the International Whaling Commission (IWC).

The present document should be considered as a postmortem examination guideline supporting the development of national postmortem best practices in the Mediterranean Sea, Black Sea and riparian waters in order to standardize data collection and support those stranding networks without specialists working in these fields.

For those countries without a structured network including veterinarians and laboratories, these procedures could offer a simple tool to collect data in the proper way also by untrained personnel; furthermore, the document give also indication and suggestion to develop a more detail postmortem examination. On the other hand, for countries where a more developed procedure has been established, the present guidelines could give the minimum standard to be achieved.

These guidelines should be considered as the first step of a multi-level approach considering:

BASIC: basic gross examination and data collection

- collection of data on stranding event (date and location coordinates)
- data on animal involved (species, sex, age class, physiological status)
- measuring the animal
- gross examination with general description of main findings
- possible external signs of human interaction
- stomach content examination

INTERMEDIATE: sampling for general ancillary analyses

- sampling and performing microscopic examination and tissue bank
- sampling and performing microbiology
- sampling and performing toxicology
- sampling and performing and life history

ADVANCED: specific postmortem examinations and analyses with specific data and samples collection

- Dolphin morbillivirus
- Human interaction (bycatch and ship strikes)
- Sound related mortality
- Mass strandings

In order to diagnose specific causes of death, more detailed analyses and diagnostic procedures should be implemented: for these reasons, the creation of a list of internationally recognized experts and diagnostic laboratories is proposed and it is recommended to give whoever needs a proper support for more detailed examinations and/or in case of specific causes of strandings and diseases. In particular, this "expert panel" could develop dedicated diagnostic protocols in case of specific problems, as dolphin morbillivirus mortalities, ship strikes and interaction with fisheries, sound related unusual mortalities or be considered as advisory consultant. They could also support ACCOBAMS directly in the case of specific problems related to cetaceans' mortality or intervene in case of unusual mortality events.

Finally, the expert panel could be appointed to revise and implement the present document with those indications and recommendations coming from the dialogue with ACCOBAMS and IWC in order to compare and share data as well as implement the guidelines with new information and diagnostic approaches. These could be foreseen periodically during international meeting as European Cetacean Society which could also support a common protocol for postmortem investigation to be used around Europe.

V. <u>RECOMMENDATIONS</u>

Collaboratively identify, prioritise and mitigate impacts of marine debris on marine mammals, informing policy making decisions and helping to address the marine debris problem in particular through data collected during strandings.

Stranding Networking

1.1. Stranding events

- Evaluation of the needs for further development of national stranding networks;
- Promotion of establishment of National Stranding Networks under the national coordination/support;
- Promotion of harmonization of stranding protocols (collection, analysis, etc.) in order to exchange common data, as appropriate* ;
- Assessment of existing stranding protocols. Tiered guidelines- simpler as required: What is the *de minimis* approach? *;
- Addition of tiered marine debris collection protocols to updated ACCOBAMS/ASCOBANS strandings protocols;
- Implementation of relevant Capacity building ;
- Promotion/exchange of best practices in addressing cetacean stranding events*;
- Particular focus in areas of known high density of marine debris (e.g. Adriatic);
- Special focus on stranding data from low densities and/or data deficient species (e.g. Grampus).

1.2. Data banks

- Collation of existing data- which species, which regions, etc.;
- Inventory of all stranding information available from stranding data banks;
- Promotion of the establishment of regional tissue databank where there are none (e.g. Black Sea area);
- Improvement of communication between tissue data banks and between possible providers. Improvement also of access in both ways, providing and collection;
- Establishment of the minimum set of samples and the proper way of collection for tissue banks.

^{*} See ASCOBANS Resolution 8.10 (2016) and ACCOBAMS Resolution 6.22 (2016)

Necropsies - Improve general results from necropsies

- Investigation of pathogens presence;
- Investigation of contaminant levels released by debris ingestion and by prey ingestion (trophic transfer);
- Establishment of a list of the most important pollutants, pathogens, etc. which should be investigated in order to have a starting base line in common studies;
- Investigation of potential impacts of underwater anthropogenic noise;
- Identification of research groups/labs that may be able to analyse material collected by stranding networks;
- Identification of best practices worldwide;*
- Harmonization of pathology sampling methodologies;*
- Consideration should be given in using categorization of debris resulting from the MedSealitter project;
- Establishment of a common approach in interpreting results from postmortem analyses identifying a common language and code for mechanisms, as well as causes of death.

Data Gaps

- Collection and collation of existing and prospective "negative" data (absence of marine debris) recorded during necropsies;
- Identification and assessment of data banks and new tools/techniques globally;
- Improvement of stranding context by relating to species population distribution and abundance.

Research needs with future proofing

- Aerial surveys / boat surveys (see MedSealitter project): cost/benefits analyses;
- Investigation of relevance of using other animals (marine turtles^{**} and seabirds) protocols for including marine debris data in cetacean stranding monitoring;
- Look into human impacts and initiatives; WHO initiatives, etc.;
- Encourage national/international collaborations.

Policy

• Promotion of relations stranding-marine debris data for advocating conservation policies.

^{**} See e.g. classification from INDICIT, MedSealitter projects

ANNEX I – AGENDA

I. MARINE LITTERS – (Chair: Mr. Mark SIMMONDS)

- a. Regional initiatives / projects,
- **b.** Assessment of impacts on cetaceans (turtles and birds might also be addressed)
- c. Identification of debris to be targeted (plastic, ghost nets,...)
- d. Protocol for relevant data gathering / sharing related to the targeted marine debris

II. <u>CETACEAN STRANDINGS – (Chair: Mr. Patrick VAN KLAVEREN)</u>

- a. Overview of National Stranding Networks in the ACCOBAMS and ASCOBANS areas
- b. Overview of national stranding data sheets and inclusion of marine debris information

III. DISCUSSION AND CONCLUSIONS: DATA MANAGEMENT AND NEEDS – (Chair: Mr. Aviad SCHEININ)

- a. Data sources / Databases: what is needed?
- **b.** Recommendation on the use of stranding / necropsy to gather data on marine debris
- c. Proposition for a common operational stranding protocol
- d. Research priorities

ANNEX II – LIST OF PARTICIPANTS

Organizers:

Florence DESCROIX COMANDUCCI				
ACCOBAMS Executive Secretary				
Les Terrasses de Fontvieille, Jardin de l'UNESCO				
MC-98000 MONACO				
Tel: +37798 98 80 10				
fcdescroix@accobams.net				
Aline KÜHL-STENZEL				
ASCOBANS Coordinator, CMS Aquatic Species Team				
Joint CMS/ASCOBANS Secretariat				
Platz der Vereinten Nationen 1, 53113 Bonn, Germany				
+49 228 815-2418				
aline.kuehl-stenzel@cms.int				
Sandro MAZZARIOL				
Dipartimento di Biomedicina Comparata e Alimentazione (BCA)				
Università degli Studi di Padova				
Cetaceans strandings Emergency Response Team (CERT)				
AGRIPOLIS - Ed. Museo				
Viale dell'Università 16 - 35020 - Legnaro (PD)				
+39 049 827 2963				
<u>sandro.mazzariol@unipd.it</u>				
Nino PIERANTONIO				
Associate Researcher				
Tethys Research Institute				
Viale G. B. Gadio, 2				
20121, Milano, Italy				
+44 (0)7581737669				
nino.pierantonio@protonmail.com				
Maÿlis SALIVAS				
Programme Officer				
Les Terrasses de Fontvieille, Jardin de l'UNESCO				
MC-98000 MONACO				
Tel: +377 98 98 42 75				
<u>msalivas@accobams.net</u>				
Aviad SCHEININ				
Dolphin & Sea Center Manager, IMMRAC - Israeli Marine Mammals Research &				
Assistance Center.				
The Morris Kahn Marine Research Center - Top Predators Project manager,				
University of Haifa, Israel				
Hairusim 33,				
Nes-Zionna - ISRAEL				
Tel: (+)972-8-9408463 / (+)972-52 357 11 93				
<u>shani.aviad@gmail.com</u>				
Mark Peter SIMMONDS				
Humane Society International				
Senior Marine Scientist				
c/o 5 Underwood Street,				
London N1 7LY, UK				
+44 7809 643000				
mark.simmonds@sciencegyre.co.uk				
Patrick VAN KLAVEREN				
Les Terrasses de Fontvieille, Jardin de l'UNESCO				
MC-98000 Monaco				

pvanklaveren@monaco.mc

Participants

Elena AKRITOPOULOU				
WWF Greece				
+306942236682				
<u>e.akritopoulou@wwf.gr</u>				
Céline ARNAL				
Directrice				
Programmes d'écologie participative :				
Cybelle Ecovolontariat - Cybelle Méditerranée				
Association Cybelle Planète				
Bâtiment « le Janus », 8 rue des Troènes,				
34750 Villeneuve-Lès-Maguelone, France				
Tel : 00 33 (0) 9 72 64 04 27				
celine.arnal@cybelle-planete.org				
Marina ARREGUİ GİL				
Centro Atlántico de Investigación de Cetáceos,				
Instituto Universitario de Sanidad Animal y Seguridad Alimentaria,				
Facultad de Veterinaria. Universidad de Las Palmas de Gran Canaria.				
Campus Universitario Cardones de Arucas,				
35413 Arucas, Gran Canaria – España				
+34609967924				
marina.arregui@ulpgc.es				
Hedia ATTIA EL HILI				
Médecin Vétérinaire Inspecteur Général				
Direction de la surveillance zoosanitaire et de l'évaluation Centre National de Veille				
Zoosanitaire				
38 Avenue Charles Nicolle. Cité el Mahragène, 1082 Tunis				
+216 71 849 812/+216 71 849 790				
hedia.attia@instm.rnrt.tn				
Dott. Biol. Fabrizio ATZORI				
Direttore AMP "Capo Carbonara"				
Via Roma 60, 09049 – Villasimius - ITALY				
+39 070 790234 / +39 3483424917				
direzione@ampcapocarbonara.it				
Marco BALLARDINI				
C.Re.Di.Ma - Centro di Referenza per le indagini diagnostiche sui mammiferi marini				
spiaggiati				
Istituto Zooprofilattico Sperimentale del Piemonte, Liguria e Valle d'Aosta				
Via Bologna 148 10154 TORINO				
marco.ballardini@izsto.it				
Rimel BENMESSAOUD				
Institut National Agronomique de Tunisie				
INSTM, Port de la Goulette				
2060, Tunis - TUNISIE				
benmessaoud rimel@yahoo.fr; benmessaoudrimel83@gmail.com				
Eyal BIGAL				
Morris Khan Marine Research Station				
Israel Marine Mammals Research & Assistance				
eyalbigal@gmail.com				

Elisa BRAVO REBOLLEDO
Bureau Waardenburg
Varkensmarkt 9, P.O. Box 365, 4100 AJ Culemborg, Netherlands
+31 645 162 015
<u>e.l.bravorebolledo@buwa.nl</u>
Andrew BROWNLOW
Scottish Marine Animal Stranding Scheme
SAC Veterinary Services
Drummondhill, Inverness, UK, IV2 4JZ
+44 (0) 1463 246044
andrew.brownlow@gmail.com
Alessandra CANI
Galway-Mayo Institute of Technology,
Dublin Road, Galway, IRELAND
+830040020
alecani93@gmail.com
Francesca CAPANNI
University of Trieste
+39 320 1185167
<u>capanni.fra@gmail.com;</u> <u>francesca.capanni@phd.units.it</u>
Joséphine CHAZOT
Chargée de mission
Souffleurs d'Ecume
Hôtel de ville, 83170 La Celle - France
+33(0)4 94 69 44 93
josephine.chazot@souffleursdecume.com
Cristiano COCUMELLI
Istituto Zooprofilattico Sperimentale del Lazio e della Toscana M. Aleandri
Ufficio di Staff Accettazione, Refertazione e Sportello dell'Utente
Laboratorio Anatomoistopatologia
Via Appia Nuova, 1411 - 00178 Roma (Capannelle)
+39-0679099468 - 442
<u>cristiano.cocumelli@izslt.it</u>
Léa DAVID
EcoOcéan Institut
18 rue des Hospices
34090 Montpellier
+33 (0)467842887 / +33 (0)609496839
lea.david2@wanadoo.fr
Rob DEAVILLE
Project Manager
UK Cetacean Strandings Investigation Programme
The Wellcome Building
Institute of Zoology / Zoological Society of London
Regent's Park - London NW1 4RY
Regent's Park - London NW1 4RY +44 (0)20 7449 6672
Regent's Park - London NW1 4RY
Regent's Park - London NW1 4RY +44 (0)20 7449 6672 <u>Rob.Deaville@ioz.ac.uk</u> Tatyana DENISENKO
Regent's Park - London NW1 4RY +44 (0)20 7449 6672 <u>Rob.Deaville@ioz.ac.uk</u> Tatyana DENISENKO Moscow Academy of Veterinary Science and Biotechnology
Regent's Park - London NW1 4RY +44 (0)20 7449 6672 <u>Rob.Deaville@ioz.ac.uk</u> Tatyana DENISENKO Moscow Academy of Veterinary Science and Biotechnology (named after K.I. Skryabin)
Regent's Park - London NW1 4RY +44 (0)20 7449 6672 <u>Rob.Deaville@ioz.ac.uk</u> Tatyana DENISENKO Moscow Academy of Veterinary Science and Biotechnology
Regent's Park - London NW1 4RY +44 (0)20 7449 6672 <u>Rob.Deaville@ioz.ac.uk</u> Tatyana DENISENKO Moscow Academy of Veterinary Science and Biotechnology (named after K.I. Skryabin) Moscow, Russia

Sylvain DELASPRE
Centre d'Etude et de Découverte des Tortues Marines (CEDTM)
Résidence Maryana Rishna, Appartement 5 - 6
6, chemin Dubuisson
97436 Saint Leu, La Réunion
Tel : (+262) 02 62 91 35 28
Tel Quiétude : 0692 64 12 19
sylvaindelaspre@cedtm-asso.org
Gabriella DI FRANCESCO
Laboratorio Sanità Animale - Area Anatomo-istopatologia
Istituto Zooprofilattico Sperimentale Abruzzo e Molise "G.Caporale"
Via Campo Boario 64100, Teramo – Italia
+39 0861 332420
<u>g.difrancesco@izs.it</u>
Giovanni DI GUARDO
University of Teramo
Faculty of Veterinary Medicine
gdiguardo@unite.it
Nathalie DI-MEGLIO
EcoOcéan Institut
18 rue des Hospices
34090 Montpellier
+33 (0)467842887 / +33 (0)619571860
nathalie.di-meglio@wanadoo.fr
Ludovica DI RENZO
University of Teramo in Italy
l.direnzo@izs.it
Ruth ESTEBAN, Ph.D.
+34 675 83 75 08
ruthesteban@gmail.com
Costanza FAVILLI
Assistant Executive Secretary
Permanent Secretariat of the Pelagos Agreement
Tour Odéon B1 – 36 avenue de l'Annonciade
MC 98000- Monaco
+377 92 16 11 57
costanzafavilli@pelagos-sanctuary.org
Oxana FEDOROVA
Dolphin rescue center "Delfa"
+1 (609)906 1015
saverussiandolphins@gmail.com
Ilias FOSKOLOS
Sea Mammal Research Unit, Scottish Oceans Institute,
University of St Andrews, St Andrews, Fife, KY16 8LB, UK
+447563924028.
if26@st-andrews.ac.uk
Mahmoud FOUAD
Environics, Environment and Development Advisors, SAE
Marine Ecologist
6 Dokki Street, Cairo - EGYPT
mahmoud_ncs@yahoo.com

Sofya GALANEVICH
Moscow Academy of Veterinary Science and Biotechnology
(named after K.I. Skryabin)
Moscow, Russia
Tel: 89296709207
<u>SGalanevich@gmail.com</u>
Matteo GALLI
University of Sienna
+39 348 6410884
galli13@student.unisi.it
Dr. Manel GAZO
Director SUBMON [®] – Divulgació, Estudi i Conservació del Medi Marí
c/ Rabassa, 49-51, local- 1. 08024 – Barcelona
Tel: + 34 93 213 58 49 - Mòbil:+34 616 098 455
manelgazo@submon.org
Silvia GHERARDİ
<u>sil.gherardi@gmail.com</u>
Federica GIORDA
C.Re.Di.Ma - Centro di Referenza per le indagini diagnostiche sui mammiferi marini
spiaggiati
Istituto Zooprofilattico Sperimentale del Piemonte, Liguria e Valle d'Aosta
Via Bologna 148 10154 TORINO
federica.giorda@izsto.it
Jean-Marie GRAÏC
Department of Comparative Biomedicine and Food Science
BCA, University of Padova (Italy)
Viale dell'università 16, 35020 Legnaro (PD)
+33 6 83 00 33 32
jm.graic@lilo.org
Carla GRATTAROLA
C.Re.Di.Ma - Centro di Referenza per le indagini diagnostiche sui mammiferi marini
spiaggiati
Istituto Zooprofilattico Sperimentale del Piemonte, Liguria e Valle d'Aosta
Via Bologna 148 10154 TORINO
<u>carla.grattarola@izsto.it</u>
Benjamin GUICHARD
Agence française pour la biodiversité
Chargé de mission « Mammifères marins - tortues marines »
Département milieux marins
Service Connaissance, évaluation et surveillance du milieu marin
+33 02 98 33 34 95
Pôle de Brest, 16 quai de la douane, 29229 BREST cedex 2
benjamin.guichard@afbiodiversite.fr
Lauren HARTNY-MİLLS
Science and Policy Manager
Hebridean Whale and Dolphin Trust (HWDT)
01688 302620
science@hwdt.org
Ludovic HOARAU
Chargé de mission "Quiétude des cétacés et des tortues marines
Centre d'Etude et de Découverte des Tortues Marines (CEDTM)
Résidence Maryana Rishna, Appartement 5 - 6
6, chemin Dubuisson
97436 Saint Leu, La Réunion

Tel : (+262) 02 62 91 35 28
Tel Quiétude : 0692 64 12 19
ludovichoarau@cedtm-asso.org
Lonneke L. IJSSELDIJK, MSc
Project Manager Cetacean Research
Faculty of Veterinary Medicine, Utrecht University
Department of Pathobiology
T +31 30 253 5312, M +31 6 244 556 98
L.L.IJsseldijk@uu.nl
Barbara IULINI
C.Re.Di.Ma - Centro di Referenza per le indagini diagnostiche sui mammiferi marini
spiaggiati
Istituto Zooprofilattico Sperimentale del Piemonte, Liguria e Valle d'Aosta
Via Bologna 148 10154 TORINO
barbara.iulini@izsto.it
Dan JARVIS
Welfare Development and Field Support Officer
British Divers Marine Life Rescue
Lime House Regency Close Uckfield East Sussex U.K. TN22 1DS
Head Office: 01825 765546 Mob: 07810 460603
dan@bdmlr.org.uk
Sara KAST
Scientific assistant
Deutsches Meeresmuseum
Museum für Meereskunde und Fischerei · Aquarium
Stiftung des bürgerlichen Rechts Katharinenberg 14 – 20 18439 Stralsund
+49 (0) 3831 26 50 392
Sara.Kast@meeresmuseum.de
Sami KARAA
Institut National des Sciences et Technologies de la Mer
INSTM, Centre de Sfax, B.P. 1035, Sfax 3018 - TUNISIE
<u>k-sami@hotmail.fr</u>
Hélène LABACH
GIS3M - Groupement d'Intérêt Scientifique pour les Mammifères Marins de
Méditerranée et leur environnement
Le Kalliste Bât B4, 1 avenue Clément Monnier, 13960 Sausset-les-pins, France
Tel : +33(0)9.53.92.92.63, Mob :+33 (0)6.36.50.03.03
hlgis3m@gmail.com
Jan LAKEMEYER
Institute for Terrestrial and Aquatic Wildlife Research (ITAW)
University of Veterinary Medicine Hannover, Foundation
Werftstr. 6 / 25761 Büsum / Germany
Phone: +49 511 856 8175
Jan.Helge.Carl.Lakemeyer@tiho-hannover.de
Souad LAMOUTI
CNRDPA
11 bvd Colonel Amirouche
42415 Boulsmail - ALGERIE
souad.lamouti@gmail.com
Bénédicte MADON
benedicte.madon@gmail.com

Edda Elísabet MAGNÚSDÓTTIR, Ph.D
1) Faculty of Education Studies
School of Education
Stakkahlid, 105 Reykjavík
2) Faculty of Life and Environmental Science
University of Iceland
Sturlugötu 7, 101 Reykjavík
Iceland
Tel. +354-698-4478
<u>eddaem@hi.is</u>
Céline MAHFOUZ
Centre National des sciences marines
CNRS Liban, Batroun,
Rue San Stephano, Lebanon
<u>celine.mahfouz@gmail.com</u>
Yaly MEVORACH
ben gurion university of the negev
+972526611616
yaly.me@gmail.com
Gabriele MEYER
Official veterinarian at the city administration of Ansbach, Germany
Rangaustr. 15, D-91578 Leutershausen, Germany
49 151 1845 9853
gabriele.meyer@gmx.de
Maria MORELL
Institute for Neurosciences of Montpellier
Inserm UNR 1051, France
+33 7 71 20 44 37
Maria.morell@inserm.fr
Paula NAGL
Federal University of Rio Grande do Sul,
Porto Alegre, Brazil
+43 677 61473332
p.aula@gmx.at
Marian PAIU
Manager de proiect Coordonator activitati de teren
Organizatia Ecologista Neguvernamentala MARE NOSTRUM
+40720 258 785
romulus.marian@gmail.com Simone PANIGADA
Chair of the ACCOBAMS Scientific Committee
Tethys Research Institute
Viale G.B. Gadio2
20 121 Milan – ITALY
Tel: (+39) 02 7200 1947 – (+39) 02 6694 114
panigada69@gmail.com
Beatrice PARODI
beatrice.parodi16@imperial.ac.uk

Rod PENROSE
Strandings Co-ordinator (Wales)
UK Cetacean Strandings Investigation Programme (CSIP). Tel: +44 1239 682405
rodpenrose@strandings.com
Matthew PERKINS
Senior Technician (Pathology)
Institute of Zoology
Regent's Park
London
NW1 4RY
Tel: 020 7449 6695
matthew.perkins@ioz.ac.uk
Michael PETRONI
Michael.a.petroni.95@gmail.com
Michael.a.petrom.55@gmail.com
Rachel POOL
PhD Student – Universidad de Valencia
Tel: +34 602357278
<u>rachel.v.pool@gmail.com</u>
Dimitar POPOV
Project Coordinator
GREEN BALKANS NGO
1, Skopie str., office 10
Plovdiv 4004, Bulgaria
+359 (0)885 108712
dpopov@greenbalkans.org
Raquel PUIG LOZANO
Atlantic Center of Cetacean Research, Institute of Animal Health, University of Las
Palmas de Gran Canaria.
raquelpuiglozano@gmail.com
Morgane RATEL
Coordinatrice projets
Souffleurs d'Ecume
Hôtel de ville, 83170 La Celle
Tél. : +33(0)4 94 69 44 93 / +33(0)9 72 55 92 34
morgane.ratel@souffleursdecume.com
Conor RYAN
R/V Song of the Whale,
Marine Conservation Research
United Kingdom
+44 7850250156
miolmor@gmail.com
Almokhtar SAIED
Environment General Authority
Janzoor Road Alghiran - 218 – Tripoli - LIBYA
mok405@yahoo.com
Maria SERRANO CUERVA
University of Barcelona
SPAIN
+34 666 28 15 42
mserracu@gmail.com

Texa SIM

Scottish Association for Marine Science (SAMS); Cetacean Research & Rescue Unit (CRRU) 07717804243

texasim92@gmail.com

Vanessa SIMONS PhD Student

University of St Andrews +447414605717 vas5@st-andrews.ac.uk

Stéphanie SORBY

Université de la Réunion et Institut de Recherche pour le Développement Doctorante en droit international de l'environnement <u>steph.sorby@gmail.com</u>

Bianca UNGER

Dipl.-Biologin Bianca Unger

Institute for Terrestrial and Aquatic Wildlife Research (ITAW) University of Veterinary Medicine Hannover, Foundation Werftstr. 6 / 25761 Büsum / Germany +49 511 856 8176

Bianca.Unger@tiho-hannover.de

Imane TAI

Institut National de Recherche Halieutique Boulevard Sidi Abderrahmane, 2 Aïn Diab, 20180 Casablanca - MAROC taiimane.it@gmail.com

Giuliana TERRACCIANO

giuliana.terracciano@izslt.it

Morgana VİGHİ

Department of Evolutionary Biology, Ecology and Environmental Sciences University of Barcelona Av. Diagonal 643, 08028 Barcelona, Spain +34 633656763 (Spanish number) & +39 3388269806 (Italian number) morgana.vighi@gmail.com Biagio VIOLi

PhD student in Marine Sciences Department of Earth, Environment and Life Sciences (DISTAV) University of Genoa Genoa (Italy) +39 340 5869904 violi.biagio@gmail.com

ANNEX III –RELEVANT DEBRIS TO BE TARGETED FOR CETACEANS: A REVIEW OF AVAILABLE INFORMATION

NINO PIERANTONIO¹, MARK SIMMONDS², SONJA EISFELD-PIERANTONIO³

¹ Tethys Research Institute, Viale G. B. Gadio 2, 20121, Milano, Italy

² Humane Society International, c/o 5 Underwood St, Hoxton, London N1 7LY and School of Veterinary Sciences, University of Bristol.

³ Whale and Dolphin Conservation, Brookfield House, 38 St Paul Street, Chippenham SN15 1LJ, UK

I. <u>Abstract</u>

The 2017-2019 Work Programme of The Agreement on the Conservation of Cetaceans of the Black Sea, Mediterranean Sea and contiguous Atlantic area (ACCOBAMS) requested an assessment of the impact of plastic bags, microplastics and other plastic materials ingested by cetaceans. This review considers the available information, which has increased in recent years, although a clear and quantifiable assessment of effects specifically on cetaceans remains elusive. Here we identify the cetacean species in which impacts of plastic debris and, more generally, marine litter have been documented. The types of debris affecting cetaceans are also presented.

We conclude that cetaceans are affected by a wide range of types of debris and that effects range from negligible, through chronic to debris-related mortalities, although clear cases of ingested marine debris causing deaths remain few and scattered. We are unable at this time to point at particular debris types as presenting a particular threat to cetaceans but we do make a series of recommendations which will help this situation to be better understood and addressed. These includes development and dissemination of standard post mortem protocols and further research to identify hot-spots.

II. Introduction

Marine debris (or marine litter) pollution in the ocean is a global environmental concern (e.g. Sebille et al. 2015, Worm 2015, Haward 2018). Recent studies (e.g. Law et al. 2010, Sebille et al. 2012, Cózar et al. 2015, Suaria et al. 2016, Walker 2018) have demonstrated that plastics, which account for most of marine debris (Galgani et al. 2000, Barnes et al. 2009, Law et al. 2010, Thiel et al. 2013, Law 2017), are ubiquitous and occur across all oceans, including in remote areas (e.g. Waller et al. 2017). Evidence suggests that plastics pose a serious threat to marine wildlife, with an ever-increasing list of species linked to negative effects from debris (e.g. Laist 1987, Gall & Thompson 2015), and also indirectly to human health (Thompson et al. 2009a, Rochman et al. 2015, Vethaak & Leslie 2016). A recent review by the United Nations Convention on Biological Diversity along with more recent investigations demonstrate that about 700 species, 17% of which are listed on the IUCN Red List as near threatened or above, are affected by marine plastic litter (Secretariat of the Convention on Biological Diversity and the Scientific and Technical Advisory Panel—GEF 2012, Gall & Thompson 2015).

Virtually any man-made product can become marine debris when it reaches the marine environment. Marine debris is normally classified, based on size, into four main categories (here described in terms of plastics): macroplastics – size greater than 200 mm, mesoplastics – size between 5 and 200 mm, microplastics – size between 0.001 mm and 5 mm and and nanoplastics – size smaller than 0.001 mm (e.g. Germanov et al. 2018 and references therein).

Macroplastics are predominantly made up of any sort of item derived from human daily usage, ranging from plastic sheets to lost fishing gear (e.g. Eriksen et al. 2014). Once released in the ocean, their fate primarily depends on the density of the item which in turns influences its buoyancy, its position in the water column and its consequent availability to interact with marine species (e.g. Wright et al. 2013). Processes such as biofouling and the colonization of organisms on the surfaces of the plastic items, and also the leaching of additives from the plastics, can change the weight of particles, also affecting whether they float and their position in the water column (e.g. Ye & Andrady 1991, Kooi et al. 2016, Andrady 2017, Avio et al. 2017). Through photodegradation and other weathering processes (Gregory & Andrady 2003, Barnes et al. 2009), large plastic pieces can fragment and generate the so called secondary microplastics (and smaller particles). Microplastic pieces are also produced by industry directly and used in personal-care products and in other industrial applications; these are termed 'primary microplastics'. For a short but exhaustive synthesis of the classification, origins and trophic transfer of microplastics please refer to the Box 1 and Figure 1 in Germanov et al. (2018).

Large pieces of litter, in particular plastics, affect wildlife primarily via entanglement and ingestion (e.g. Derraik 2002, Gregory 2009), although recent experimental studies describe toxicological effects of smaller pieces of debris at environmentally relevant concentrations in higher vertebrates (e.g. Talsness et al. 2009, Teuten et al. 2009, Whitacre 2012, Rochman et al. 2013, Rochman 2015, Avio et al. 2017).

Entanglement in macroplastics can restrict the movement of marine mammals and other megavertebrates and, in the worst instances, lead to their deaths, sometimes via a protracted process of increasing debilitation (Baulch & Perry 2014; Moore & van der Hoop 2012; van der Hoop et al. 2017). Similarly, ingestion can cause blockages and serious damage to the gastro-intestinal tract which can also lead to death (e.g. Denuncio et al. 2011, Brandao et al. 2011, Di Beneditto & Ramos 2014, Deudero et al. 2017).

Smaller particles of plastic and litter in general, and in particular microplastics, can be ingested (or aspired) by organisms of all sizes, from plankton to humans. These particles have been detected in all marine environments (Barnes et al. 2009) and also enter the human food chain (Mathalon & Hill 2014).

Floating marine macrolitter, only constitutes a small portion of the plastic in the world's oceans (e.g. Cózar et al. 2015) and it is not yet possible to fully estimate the magnitude of oceanic marine litter pollution (Worm 2015). Nonetheless, it is now recognised as a critical threat to marine fauna (Thompson et al. 2014) and, accordingly, marine litter is included in several national and international regulations (e.g. Thompson et al. 2009b, Löhr et al. 2017). These include the EU Marine Strategy Framework Directive (MSFD 2008/56/EC), with Descriptor 10 specifically focussing on marine litter (Galgani et al. 2013), amongst other legal measures^{6,7,8}.

Scientific research on interactions between marine debris and cetaceans has been growing, with increasing information and data available, and a more than sevenfold rise in the number of reported ingestion events in the last 50 years (Baulch & Perry 2014). There is also a concomitant increase in the number of cetacean species recorded to have ingested or been entangled in debris (Denuncio et al. 2011, Poeta et al. 2017).

In this work we present a review of available information on the number of species in which impacts of plastic debris and, more generally, marine litter have been documented in terms of both ingestion and entanglement. The most relevant types of debris affecting cetaceans are discussed in an effort to provide a comprehensive overview on the issue and inform appropriate mitigation and conservation decisions.

III. <u>Methods</u>

Information on the type of interaction (ingestion and/or entanglement) and type of litter (micro-, meso- and macrolitter and further details were available) were obtained through a content review of available sources such as peer-reviewed scientific papers and reports as well as other scientific grey literature and built upon previous reviews on the topic (e.g. Laist 1987, 1997, Walker & Coe 1990, Simmonds 2012, Baulch & Perry 2014, Poeta et al. 2017). Furthermore, given that many of the species impacted by marine litter are charismatic species *par excellence*, such as whales, sea turtles and birds, we have also investigated public and media attention to the issue by monitoring the evolution of web

⁶ Marine Litter Legislation: A Toolkit for Policymakers (<u>https://goo.gl/Zc588N</u>)

⁷ Marine plastic debris and microplastics – Global lessons and research to inspire action and guide policy change (<u>https://goo.gl/nSMzxw</u>)

⁸ International Law and Marine Plastic Pollution - Holding Offenders Accountable (<u>https://goo.gl/484U2w</u>)

searches of two simple terms, "*plastic*" and "*ocean*", during the time period between January 2004 and the present.

IV. <u>Results and discussion</u>

We reviewed 182 sources, the great majority being scientific peer reviewed articles. Published papers from the last 5 decades that provide specific details on the occurrence of interactions between marine litter and cetaceans, reveal a strong positive trend (Figure 1). A similar pattern can be observed in the evolution of web searches of two terms "*plastic*" and "*ocean*" during the last 14 years (Figure 2). Both media coverage and public perception and concerns over marine plastics pollution and its detrimental effects on the oceans has greatly increased.

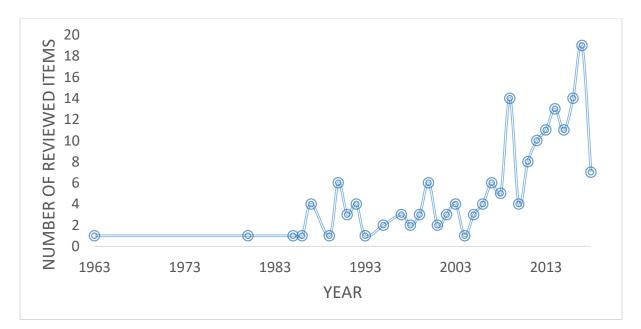


Fig. 1 - Evolution of number of published accounts reviewed in this paper and reporting interactions between marine debris and cetaceans during the time period 1963- March 2018.

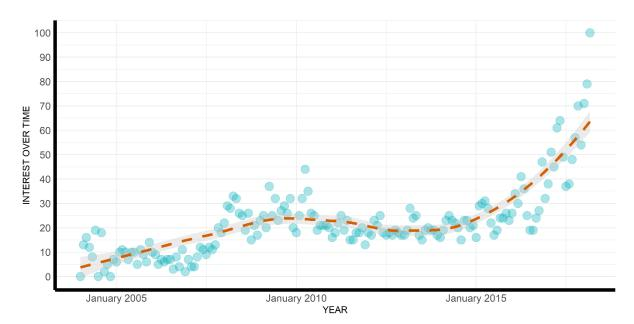


Fig. 1 - Evolution of web searches for the terms "*plastic*" and "*ocean*" during the time period between January 2004 and the present. Numbers represent search interest relative to the highest point on the chart. A value of 100 is the peak popularity for the term. A value of 50 means that the term is half as popular. A score of 0 means that there was not enough data for this term. Data source: Google Trends (<u>www.google.com/trends</u>).

Overall, 69 (77.5%) of the 89 cetacean species officially recognised by the International Union for the Conservation of Nature (IUCN)⁹ and the Society for Marine Mammalogy (SMM)¹⁰ have been reported to be in some way affected by marine debris pollution (either by ingestion or entanglement). A higher number of species seem to be impacted by entanglement (n=60; 67.4%) rather than ingestion (n=48; 53.9%), with macrolitter representing the main issue for all Families. Microlitter shows the highest reported incidence in the Balaenopteridae Family, while the Delphinidae seems to be particularly affected by meso and macrolitter. This variation can most likely be explained by the species' different feeding behaviours. To date, the Families (together only accounting for four species), that are not reported to be affected in any way by marine litter are *Lipotidae*, *Monodontidae* and *Platanistidae*. A summary of the collated information presented per Family is shown in Table 1 while the complete list of species along with the source of information used in the review process is presented in Annex I (Table S1).

⁹ http://www.iucn-csg.org/index.php/2017/12/15/2017-cetacean-red-list-update/

¹⁰ https://www.marinemammalscience.org/species-information/list-marine-mammal-species-subspecies/

Tab. 1 – Summary of the number of Families of Cetaceans and the number of Species per Family impacted by marine debris. MD= Marine Debris; Ing.= Ingestion; Ent.= Entanglement; Micro.= Microlitter; Meso.= Mesolitter; Macro.= Macrolitter.

	SPECIES PER FAMILY AFFECTED BY:					
Family	MD %)	Ing. (%)	Ent. (%)	Micro. (%)	Meso. (%)	Macro.
(Species per Family)	1112 707		2(70)		1110501 (70)	(%)
Balaenidae (4)	3 (75)	3 (75)	3 (75)	0 (0)	0 (0)	3 (75)
Balaenopteridae (8)	6 (75)	5 (62.5)	6 (75)	2 (25)	2 (25)	6 (75)
Delphinidae (38)	33 (86.8)	18 (47.4)	32 (84.2)	1 (2.6)	10 (26.3)	33 (86.8)
Eschrichtiidae (1)	1 (100)	1 (100)	1 (100)	0 (0)	0 (0)	1 (100)
Iniidae (1)	1 (100)	0 (0)	1 (100)	0 (0)	0 (0)	1 (100)
Kogiidae (2)	2 (100)	2 (100)	2 (100)	0 (0)	1 (50)	2 (100)
Lipotidae (1)	0 (0)	0 (0)	0 (0)	0 (0)	0 (0)	0 (0)
Monodontidae (2)	0 (0)	0 (0)	0 (0)	0 (0)	0 (0)	0 (0)
Neobalaenidae (1)	1 (100)	0 (0)	1 (100)	0 (0)	0 (0)	1 (100)
Phocoenidae (7)	6 (85.7)	4 (57.1)	6 (85.7)	0 (0)	3 (42.9)	6 (85.7)
Physeteridae (1)	1 (100)	1 (100)	1 (100)	1 (100)	1 (100)	1 (100)
Platanistidae (1)	0 (0)	0 (0)	0 (0)	0 (0)	0 (0)	0 (0)
Pontoporiidae (1)	1 (100)	1 (100)	0 (0)	1 (100)	1 (100)	1 (100)
Ziphiidae (21)	14 (66.7)	13 (61.9)	7 (33.3)	1 (4.8)	6 (28.6)	12 (57.1)
Grand Total (89)	69 (77.5)	48 (53.9)	60 (67.4)	6 (6.7)	24 (27)	67 (75.3)

Evidence suggests an increase in the number of cases reported per species, with a concomitant increase in the number of cetacean species recorded to have ingested debris. As an example, Baird & Hooker (2000) describe 26 species of whales and dolphins as having been affected by marine litter as do Denuncio et al. (2011). A few years later, however, Baulch & Perry (2014) describe 48 (56% of) species as known to be affected. Then, 61.5% are reported by Kühn et al. (2015) and 70 (79.5%) species by Poeta et al. (2017). These last figures (from the most recent review) match closely with our results. As a matter of caution, it is important to highlight that this drastic increase is due in part also to a rise in the number of reports and papers available which includes specific descriptions of the presence and occurrence of plastics and debris in general. We can expect that observer effort will have changed over time with more attention being paid to the issue.

When available, temporal analyses of interactions between cetaceans and marine debris show clear patterns and differences amongst regions and species. Ceccarelli (2009), for example, shows that most of the cetaceans occurring in Australian waters are impacted by debris primarily between June and September, with between 50 and 60% of interactions recorded between June and August involving humpback whales.

Ingestion

The ingestion of debris can have a variety of detrimental health effects including but not limited to:

- laceration or ulceration of the gastro-intestinal tract, leading to infection and internal bleeding;
- direct blockage of the digestive tract, reducing or preventing nutrient uptake;
- satiation (i.e. reducing the urge to feed);
- failure of digestive tract compartmentalization, allowing highly acidic gastric secretions into areas not adequately shielded; and
- retention, leading to an increasing amount of debris in the digestive system of the organism.

Once ingested, sharp debris can puncture the lining of the digestive system and cause ulceration, persistent lesions, secondary infections and parasitism and inflammation of the surrounding tissues (Gregory 1991), leading to reduced fitness and disease. Gastrointestinal blockages due to ingesting non-food items have often been reported (e.g. Laist 1997, Derraik 2002), with such blockages causing malnutrition, starvation, and gastric rupture (e.g. Stamper et al. 2006, Jacobsen et al. 2010, de Stephanis et al. 2013). In general, regardless of the species, debris in the digestive tract, particularly the stomach, may lead to a false sense of satiation, reducing the animal's urge to feed properly (e.g. Secchi & Zarzur 1999).

As previously suggested (e.g. Simmonds 2012, Baulch & Perry 2014, Poeta et al. 2017), plastics, especially plastic bags, wrappers, plastic sheets, fragments of large plastic containers and to a lesser extent plastic bottles, represent the type of plastic item most frequently ingested by cetaceans.

The available information suggests that some types of marine debris may be especially problematic. For example, items linked to fishing activities, such as portions of ropes, nets, lines and hooks constitute a substantial portion of ingested debris (Simmonds 2012, 2017, Baulch & Perry 2014, Poeta et al. 2017, Lusher et al. 2018). Similarly, lethal cases, where plastic bags fully occluded gastrointestinal passages or filled up stomach cavities, are reported worldwide (e.g. Secchi & Zarzur 1999). While examples exist where large cetaceans, mainly sperm whales and some large mysticetes, have been found with large hard pieces of plastic in their stomach (e.g. Unger et al. 2016), such as car parts, these events remain uncommon.

Recent investigations (Lusher et al. 2015, 2018) reviewing the current and historical incidence of marine debris in cetaceans stranded and bycaught in Irish waters, show that deep-diving offshore species such as True's and Cuvier's beaked whales ingest significantly more plastics than those species inhabiting coastal or shallower areas. Simmonds (2012) and Baulch & Perry (2014) in their earlier reviews also came to similar conclusions, suggesting that deep-diving cetaceans such as sperm and beaked whales could be more vulnerable than other species to the ingestion of marine debris.

Differences in the ingestion of marine debris by coastal species of sympatric dolphins of the same taxonomic group and trophic level have also been reported (Di Beneditto & Ramos 2014, Di Beneditto & Awabdi 2014). Similarly, variations in the amount, type and rate of ingestion of debris between estuarine and oceanic dolphins have been recently reported (Denuncio et al. 2011). Clearly habitat preferences, diving and feeding behaviour - as well as the "behaviour" and position of debris in the water column - affect the amount, type and rate of ingestion with clear differences amongst species.

Filter feeding species are reported to be mostly affected by the unintentional ingestion of microplastics, and microdebris, most likely through ingestion associated with lunge feeding or possibly as a result of trophic transfer through their prey. Fin whales in the Mediterranean Sea seem to be particularly vulnerable to microplastics because of direct ingestion and consumption of contaminated prey, with the potential impact of microplastics in this region being far greater that other areas, for example in the Sea of Cortez (e.g. Fossi et al. 2012, 2014, 2016, 2017b). Other species of mysticete that seems to be affected by microplastics include, but are not limited to, minke and sei whales (Baulch & Perry 2014) and humpback whales (Besseling et al. 2015). The latter seems to be the most impacted species in Australian waters (Ceccarelli 2009). There, deaths and injuries of 14 species of cetaceans could be attributed directly to interactions with plastic debris between 1998 and 2008, with humpback whales dominating the available records. In terms of ingestion, Ceccarelli (2009) despite reporting only 9 known cases between 1998 and 2008, suggests that this value does not necessarily reflect the rarity of the phenomenon.

In many areas, even including where there are strandings networks, data are scant or missing mostly due to the fact that marine debris has only relatively recently started to be considered an issue of conservation concern. Many studies, while investigating in depth the potential causes of strandings, do not give any specific detail on ingested plastic unless this was considered the primary cause of

32

death. The lack of information may also reflect the decreasing frequency with which necropsies have been carried out over recent years in some areas (Ceccarelli 2009).

Although the effects of microplastic on baleen whales yet have to be fully understood, and despite not being reported yet for most whale species, it may still be of particular concern and we recommend it should be studied alongside ingestion of macroplastics. Filter-feeders also seem potentially susceptible to large sheets of plastic debris that can become entangled in their baleen (Lambertsen et al. 2005), which may partially limit food intake.

Entanglement

Entanglement in marine debris is a global concern that is known to affect a large number of marine species (e.g. Macfadyen et al. 2009, NOAA Marine Debris Program. 2015). In the United States alone there have been at least 104 accounts of cetaceans impacted by plastic debris through entanglement or ingestion since 1998; of these, the vast majority (92.2%) relate to entanglement.

Fishing gear, including at least some abandoned, lost or otherwise discarded fishing gears (ALDFG), constitutes the vast majority of baleen whale entanglements. The majority of entanglement records are related to direct, incidental or by-catch events during active fishing activity, rather than entanglement in marine debris (e.g. Laist 1997, Butterworth et al. 2012, Baulch & Perry 2014). Nonetheless, diverse ALDFGs appear to pose a serious entanglement risks.

The rate and number of entanglements in marine debris are generally difficult to decipher. Very high numbers of reports do not differentiate between ALDFGs, active fishing gear, or any other marine debris, and usually describe the cause of the entanglement as "Unknown" when clearly not attributable to active fishing gears (e.g. Johnson 1989, Johnson et al. 2005, Neilson et al. 2009). Evidence suggests that entanglement of cetaceans in marine debris has increased dramatically in recent decades (e.g. Laist 1997, Simmonds 2012, Baulch & Perry 2014). However, data are insufficient to quantify trends.

Baleen whales with entanglement records that have clearly been attributed to marine debris include, but are not limited to, humpback, North Atlantic right, minke, gray, fin and bowhead whales (e.g. Laist 1997, Simmonds 2012, Baulch & Perry 2014), with the sources of entanglement being mostly line and net fragments attached through the mouth or around the tail and flippers. Southern right whales are also considered at high risk of entanglement due to their tendency to aggregate inshore, but available records are very few (Ceccarelli 2009). Odontocete species where marine debris entanglement has been shown are the sperm whale, the bottlenose dolphin, the harbour porpoise, and the Dall's porpoise, with most entanglements involving monofilament line, net fragments, or ropes attached to the animals' appendages.

Relevant debris that might be targeted for cetacean conservation

Whale and dolphin strandings provide a unique opportunity to assess the rates, extents and volumes of interaction with marine debris, even though the presence of litter might not be the primary cause of mortality. However, there are problems in the frequency and geographical extent of detailed reports specifying whether or not debris was identified and the type of debris involved in interactions with wildlife. This is particularly true for older accounts where, usually, the presence of plastic, and debris in general, when reported, was just mentioned rather than properly accounted for. Only relatively recently have detailed descriptions of items ingested by cetaceans started to be made available.

Lusher et al. (2018) provide a detailed list of items found in cetaceans stranded or by-caught in Ireland between 1990 and 2015, most of them being fibres rather than fragments. Plastic bags and portions of large plastic sheets were by far the most commonly identified items (Table S1 in Annex II).

Unger et al. (2016, 2017) report on gastrointestinal contents of sperm whales and harbour porpoises respectively, stranded along the coast of the North Sea and from German waters. In both cases, fishery related items, such as filaments, portions of ropes and nets, including monofilament netting, were the most abundant items along with plastic pieces and in general plastic bags and plastic sheeting (Table S2 and S3 in Annex II).

de Stephanis et al. (2013) in their review of debris found in stranded sperm whale describe 15 cases of ingestion of marine debris between 1895 and 2013 with most of the items being of plastic/rubber origin including plastic bottles, bags, large amounts of plastic sheets, portions of nets and lines. In the one Mediterranean sperm whale necropsied by de Stephanis et al. (2013) the largest amount of litter originated from greenhouse cover material with pieces ranging between 0.04 and 5.55 grams and amounting to a total area of 29.94 m². For two sperm whales stranded along the northern California coast Jacobsen et al. (2010) report large amounts of fishing related items and plastic bags. In particular, one animal had a ruptured stomach and the other was emaciated, and gastric impaction was suspected as the cause of both deaths. Overall, 134 different types of fragments and pieces of nets were found in these two animals, all made of floating material, varying in size from 10 cm² to about 16 m². Other findings included a variety of plastic garbage bag scraps and one large bag woven of narrow plastic strips.

Despite the scarcity of available information and the lack of detailed reports, evidence clearly suggests plastic bags, sheeting, food wrappers, portions of plastic bottles, disposable plates, cups, and miscellaneous broken pieces of polystyrene are the most frequently observed marine debris found in stranded cetaceans. Portions of nettings, fishing gear, floats, monofilament lines and hooks are the most commonly found fishery related items.

Identifying the origin of marine debris is a challenging process that increases the complexity of better understanding the nature of the interactions between cetaceans and marine debris. While for some items it is easier to identify their source and reconstruct the transportation processes (e.g. de Stephanis et al. 2013, Lusher et al. 2015, 2018), in the case of microplastics, we cannot infer the sources in the same way as with at least some macrodebris.

Patterns, including geographical and temporal differences in the occurrence and types of debris also emerge from the available literature. Marine litter occurs in different areas at different concentrations and quantities; moreover, the behaviour, transportability and position of each single item in the water column varies considerably. The number of species affected by each type of debris varies accordingly. In the Mediterranean Sea, recent studies suggest that the highest plastic concentrations are found in regions distant from land as well as in the first kilometre adjacent to the coastline. As expected, plastic concentrations are significantly higher in the vicinity of large human settlements (e.g. Pedrotti et al. 2016, 2018). The great accumulation of floating plastic in the Mediterranean Sea (Cózar et al. 2015) is clearly related to the high human pressure and the complex hydrodynamic characteristics of the basin (Suaria et al. 2016, Avio et al. 2017).

An increasing number of studies investigate the type of interactions between marine fauna and debris in the Mediterranean covering an ever-growing list of species that in some way are affected by this issue (e.g. Campani et al. 2013, Codina-García et al. 2013, Deudero & Alomar 2015, Romeo et al. 2015, Alomar et al. 2016, Deudero et al. 2017). Nonetheless, a full understanding of the impacts of litter, in particular plastic, remains poor (Fossi et al. 2017b). Given the general biological richness of the region (Coll et al. 2010), along with the occurrence of cetacean species of conservation concern (Notarbartolo di Sciara 2016), the effects of marine debris, in particular plastics, are expected to be of particular concern (Avio et al. 2017). Overall, in the Mediterranean Region, the sperm, fin and Cuvier's beaked whales, the common bottlenose, Risso's and striped dolphins have been reported to have ingested marine litter to some extent (Viale et al. 1992, Roberts 2003, Katsanevakis 2008, Levy et al. 2009, Mazzariol et al. 2011, Cañadas 2012, de Stephanis et al. 2013, Baulch & Perry 2014, Fossi et al. 2014, 2017a, Baini et al. 2017). The large number of factors determining the magnitude of interactions between wildlife and marine debris (e.g. population size and distributions of species, behavioural traits, distributions and conduct of nearby fisheries and sizes of nearby urban centres, ocean currents, weather patterns etc.) contribute to the difficulty in obtaining accurate estimates of trends in debris-based mortality rates.

It is therefore essential, in the first place, to conduct as many necropsies as possible on stranded animals using standardised necropsy protocols shared at all spatial scales as previously suggested within the IWC (e.g. Section 3.4 in IWC 2013 and IWC 2014), ACCOBAMS, ASCOBANS (Marine Debris Working Group 2013), amongst others.

If data are not collected in a standardised or consistent manner, with a lack of homogeneity in sampling protocols between regional organisations, then information cannot be adequately compared or reviewed to accurately quantify impacts at both local and regional scales. The development of and sharing of national stranding information is of critical importance if a more detailed examination of all available evidence is to be made, including better understanding the magnitude of impacts. Despite the availability of many national and regional examples^{11,12,13,14}, a single unified protocol has only very recently been proposed for harbour porpoises (Franeker et al. 2018).

Furthermore, the application of a systematic classification of marine debris found ingested by or entangling cetaceans is essential to allow improved understanding of its sources, distribution, and impacts, and to allow the development of potential monitoring, mitigation and conservation actions. As previously suggested, especially for those species able to produce and use echolocation clicks, mechanisms other than involuntary ingestion during feeding activity might be responsible for the swallowing of marine debris (e.g. Walker & Coe 1990). As an instance, it has been suggested that the bottom feeding habits of sperm whales could explain the tendency of this species to ingest a variety of debris, including sand, rocks, coconuts and other debris (e.g. Nemoto and Nasu 1963), elevating its risk of involuntary fatal ingestion of litter than other cetacean species. Conversely, findings from Jacobsen et al. (2010) highlight how the very same species would ingest debris, in particular discarded or abandoned nettings, found near or at the surface. This evidence, therefore suggests that both unintentional ingestion and other behaviour leading to ingestion may be important in the same species.

¹¹ https://bit.ly/2HUfiAL

¹² https://bit.ly/2G3lmX2

¹³ https://bit.ly/2pyNRpx

¹⁴ https://bit.ly/2GiiNDW

Including information such as debris' physical nature – for example, colour (which may affect its visibility), flexibility, rigidity and presence of sharp edges, size, strength, density, shape/aspect ratio, will help in understanding the process of debris ingestion. Similar work, such as the effect of visual cues – is in progress for marine turtles (Schuyler et al. 2012, 2014). In addition, the physical nature of the debris may give clues as to where it might have originated in the water column.

V. <u>Conclusions</u>

We note that better understanding and mitigating the impacts of marine debris pollution specifically on cetaceans and, in general, on wildlife will require a multi-disciplinary approach delivered across different spatial and temporal scales. So here we present a series of priority research questions (building on those developed by Vegter and colleagues, 2014):

- 1. What are the impacts of plastic pollution on the physical condition of key marine habitats?
- 2. What are the impacts of plastic pollution on trophic linkages?
- 3. How does plastic pollution contribute to the transfer of non-native species?
- 4. What are the species-level impacts of plastic pollution, and can they be quantified?
- 5. What are the population-level impacts of plastic pollution, and can they be quantified?
- 6. What are the impacts of wildlife entanglement?
- 7. How will climate change influence the impacts of plastic pollution?
- 8. What, and where, are the main sources of plastic pollution entering the marine environment?
- 9. What factors drive the transport and deposition of plastic pollution in the marine environment, and where have these factors created high concentrations of accumulated plastic?
- 10. What are the chemical and physical properties of plastics that enable their persistence in the marine environment?
- 11. What are some standard approaches for the quantification of plastic pollution in marine and coastal habitats?
- 12. What are the barriers to, and opportunities for, delivering effective education and awareness strategies regarding plastic pollution?
- 13. What are the economic and social effects of plastic pollution in marine and coastal habitats?
- 14. What are the costs and benefits of mitigating plastic pollution, and how do we determine viable mitigation options?
- 15. How can we improve data integration to evaluate and refine management of plastic pollution?
- 16. What are the alternatives to plastic?

Finally, in conclusion, and based mainly on the recommendations of the recent series of workshops on marine debris (IWC 2013, 2014; Marine Debris Working Group 2013), and in line with the suggestions made in Lusher et al. (2015) and Fossi et al. (2017a), we recommend:

- The dissemination of standard post mortem protocols to support collection of data on marine debris ingestion/entanglement (see for example those developed by the first IWC debris workshop);
- Collation of rates of debris ingestion and entanglements in stranded/bycaught cetaceans via national progress reports, for example as provided to the IWC (and/or other reporting mechanisms) and addition to a suitable database (this might be combined with the IWC 'large whale entanglement' database);
- Further development and application of methods to determine whether fishing gear was active or discarded when entanglement occurred (for a discussion see Bernaldo de Quirós et al. 2018);
- Analysis to identify potential hotspot areas for cetacean entanglement and ingestion of marine debris, for example through ecological risk assessment methods or other mapping and modelling approaches (e.g. Schuyler et al. 2016, Currie et al. 2017; Darmon et al. 2017, Koelmans et al. 2017); and
- Further investigation of the impacts of debris ingestion and entanglement at an individual and population level, including that of microplastics.

In terms of whether particular types of marine debris should be targeted to help mitigate the threat to cetaceans, there seems to be no clear signal in the current literature pointing towards a focused action beyond urgently trying to stop all forms of plastics entering the seas and oceans. However, the high level of ingestion of 'greenhouse-related' waste reported from one sperm whale (de Stephanis et al. 2013) certainly makes a case that localised escapes or discharges of such materials into important habitat areas should be halted.

VI. <u>References</u>

Please refer to ANNEX III

<u>ANNEX I</u>

Index	Family	Scientific Name	Common Name	Ingestion	Entanglement	Microlitter	Mesolitter	Macrolitter
1	Balaenidae	Balaena mysticetus	bowhead whale	Х	Х	-	-	Х
2	Balaenidae	Eubalaena australis	southern right whale	Х	Х	-	-	Х
3	Balaenidae	Eubalaena glacialis	North Atlantic right whale	Х	Х	-	-	Х
4	Balaenidae	Eubalaena japonica	North Pacific right whale	-	-	-	-	-
5	Balaenopteridae	Balaenoptera acutorostrata	Common minke whale	Х	х	-	х	Х
6	Balaenopteridae	Balaenoptera bonaerensis	Antarctic minke whale	-	-	-	-	-
7	Balaenopteridae	Balaenoptera borealis	sei whale	-	Х	-	-	Х
8	Balaenopteridae	Balaenoptera edeni	Bryde's whale	Х	Х	-	-	Х
9	Balaenopteridae	Balaenoptera musculus	blue whale	Х	х	-	-	Х
10	Balaenopteridae	Balaenoptera omurai	Omura's whale	-	-	-	-	-
11	Balaenopteridae	Balaenoptera physalus	fin whale	Х	Х	Х	-	Х
12	Balaenopteridae	Megaptera novaeangliae	humpback whale	х	х	х	х	х
13	Delphinidae	Cephalorhynchus commersonii	Commerson's dolphin	-	x	-	-	х

14	Delphinidae	Cephalorhynchus eutropia	Chilean dolphin	-	Х	-	-	х
15	Delphinidae	Cephalorhynchus heavisidii	Heaviside's dolphin	-	х	-	-	х
16	Delphinidae	Cephalorhynchus hectori	Hector's dolphin	-	-	-	-	-
17	Delphinidae	Delphinus capensis	long-beaked common dolphin	-	-	-	-	-
18	Delphinidae	Delphinus delphis	common dolphin	Х	Х	-	Х	Х
19	Delphinidae	Feresa attenuata	pygmy killer whale	-	Х	-	-	Х
20	Delphinidae	Globicephala macrorhynchus	short-finned pilot whale	Х	х	-	-	х
21	Delphinidae	Globicephala melas	long-finned pilot whale	Х	Х	-	Х	Х
22	Delphinidae	Grampus griseus	Risso's dolphin	Х	Х	-	-	Х
23	Delphinidae	Lagenodelphis hosei	Fraser's dolphin	Х	Х	-	Х	Х
24	Delphinidae	Lagenorhynchus acutus	Atlantic white-sided dolphin	-	х	-	-	х
25	Delphinidae	Lagenorhynchus albirostris	white-beaked dolphin	х	х	-	-	х
26	Delphinidae	Lagenorhynchus australis	Peale's dolphin	-	х	-	-	х
27	Delphinidae	Lagenorhynchus cruciger	hourglass dolphin	-	-	-	-	-

28	Delphinidae	Lagenorhynchus obliquidens	Pacific white-sided dolphin	Х	х	-	х	Х
29	Delphinidae	Lagenorhynchus obscurus	dusky dolphin	-	х	-	-	Х
30	Delphinidae	Lissodelphis borealis	northern right whale dolphin	Х	Х	-	Х	Х
31	Delphinidae	Lissodelphis peronii	southern right whale dolphin	-	Х	-	-	Х
32	Delphinidae	Orcaella brevirostris	Irrawaddy dolphin	Х	Х	-	-	Х
33	Delphinidae	Orcaella heinsohni	Australian snubfin dolphin	-	Х	-	-	Х
34	Delphinidae	Orcinus orca	killer whale	Х	Х	-	-	Х
35	Delphinidae	Peponocephala electra	melon-headed whale	-	Х	-	-	Х
36	Delphinidae	Pseudorca crassidens	false killer whale	Х	Х	-	Х	Х
37	Delphinidae	Sotalia fluviatilis	Tucuxi	Х	-	-	Х	Х
38	Delphinidae	Sotalia guianensis	Guiana dolphin	Х	Х	Х	Х	Х
39	Delphinidae	Sousa chinensis	Indo-Pacific humpbacked dolphin	-	х	-	-	х
40	Delphinidae	Sousa plumbea	Indian Ocean humpback dolphin	-	-	-	-	-
41	Delphinidae	Sousa sahulensis	Australian humpback dolphin	-	-	-	-	-
42	Delphinidae	Sousa teuszii	Atlantic humpback dolphin	-	Х	-	-	Х
43	Delphinidae	Stenella attenuata	pantropical spotted dolphin	Х	Х	-	-	Х
44	Delphinidae	Stenella clymene	clymene dolphin	-	Х	-	-	X

45	Delphinidae	Stenella coeruleoalba	striped dolphin	Х	Х	-	-	Х
46	Delphinidae	Stenella frontalis	Atlantic spotted dolphin	Х	Х	-	-	Х
47	Delphinidae	Stenella longirostris	spinner dolphin	-	Х	-	-	Х
48	Delphinidae	Steno bredanensis	rough-toothed dolphin	Х	Х	-	Х	Х
49	Delphinidae	Tursiops aduncus	Indo-Pacific bottlenose dolphin	-	Х	-	-	Х
50	Delphinidae	Tursiops truncatus	Common bottlenose dolphin	Х	Х	-	Х	Х
51	Eschrichtiidae	Eschrichtius robustus	gray whale	Х	Х	-	-	Х
52	Iniidae	Inia geoffrensis	Boto	-	Х	-	-	Х
53	Kogiidae	Kogia breviceps	pygmy sperm whale	Х	Х	-	Х	Х
54	Kogiidae	Kogia sima	dwarf sperm whale	Х	Х	-	-	Х
55	Lipotidae	Lipotes vexillifer	Baiji	-	-	-	-	-
56	Monodontidae	Delphinapterus leucas	white whale	-	-	-	-	-
57	Monodontidae	Monodon monoceros	Narwhal	-	-	-	-	-
58	Neobalaenidae	Caperea marginata	pygmy right whale	-	Х	-	-	Х
59	Phocoenidae	Neophocaena	Narrow-ridged finless porpoise	-	-	-	_	_
00		asiaeorientalis						
60	Phocoenidae	Neophocaena	finless porpoise	х	х	-	х	х
		phocaenoides						
61	Phocoenidae	Phocoena dioptrica	spectacled porpoise	-	Х	-	-	Х
62	Phocoenidae	Phocoena phocoena	harbour porpoise	Х	Х	-	Х	Х
63	Phocoenidae	Phocoena sinus	Vaquita	-	Х	-	-	Х

64	Phocoenidae	Phocoena spinipinnis	Burmeister's porpoise	Х	Х	-	-	Х
65	Phocoenidae	Phocoenoides dalli	Dall's porpoise	Х	Х	-	Х	Х
66	Physeteridae	Physeter macrocephalus	sperm whale	х	х	х	х	х
67	Platanistidae	Platanista gangetica gangetica	South Asian river dolphin	-	-	-	-	-
68	Pontoporiidae	Pontoporia blainvillei	Franciscana	Х	-	Х	Х	Х
69	Ziphiidae	Berardius arnuxii	Arnoux's beaked whale	-	-	-	-	-
70	Ziphiidae	Berardius bairdii	Baird's beaked whale	Х	-	-	Х	Х
71	Ziphiidae	Hyperoodon ampullatus	northern bottlenose whale	Х	х	-	х	х
72	Ziphiidae	Hyperoodon planifrons	southern bottlenose whale	-	-	-	-	-
73	Ziphiidae	Indopacetus pacificus	Longman's beaked whale	Х	Х	-	-	Х
74	Ziphiidae	Mesoplodon bidens	Sowerby's beaked whale	Х	-	-	Х	Х
75	Ziphiidae	Mesoplodon bowdoini	Andrews' beaked whale	-	-	-	-	-
76	Ziphiidae	Mesoplodon carlhubbsi	Hubbs' beaked whale	х	х	-	-	х
77	Ziphiidae	Mesoplodon densirostris	Blainville's beaked whale	х	-	-	х	х
78	Ziphiidae	Mesoplodon europaeus	Gervais' beaked whale	х	-	-	-	х

79	Ziphiidae	Mesoplodon ginkgodens	ginkgo-toothed beaked whale	Х	-	-	-	-
80	Ziphiidae	Mesoplodon grayi	Gray's beaked whale	Х	Х	-	-	Х
81	Ziphiidae	Mesoplodon hectori	Hector's beaked whale	-	-	-	-	-
82	Ziphiidae	Mesoplodon layardii	strap-toothed whale	-	-	-	-	-
83	Ziphiidae	Mesoplodon mirus	True's beaked whale	Х	-	Х	-	Х
84	Ziphiidae	Mesoplodon perrini	Perrin's beaked whale	-	-	-	-	-
85	Ziphiidae	Mesoplodon peruvianus	pygmy beaked whale	-	х	-	-	х
86	Ziphiidae	Mesoplodon stejnegeri	Stejneger's beaked whale	Х	х	-	х	х
87	Ziphiidae	Mesoplodon traversii	spade-toothed whale	-	-	-	-	-
88	Ziphiidae	Tasmacetus shepherdi	Shepherd's beaked whale	Х	-	-	Х	-
89	Ziphiidae	Ziphius cavirostris	Cuvier's beaked whale	Х	Х	-	-	Х

ANNEX II

Table S1 - Incidence of marine debris ingestion by cetaceans recorded in Irish waters (1990-2015). Sex: M: male, F: female; Length in cm; Lat: latitude; Lon: longitude; Loc: location of macrodebris in the digestive tract (O: oesophagus, S: stomachs, I: intestines); PET: Polyethylene terephthalate; MP: microplastics. Diet: E: empty, E1: 1 otolith or beak from small specimen found, Sw: seaweed, M: milk, ++: full, +:1-3 fish, NA: data not available. * Animals with signs of entanglement/by-catch, \$ rope around tail stock, and ? fluke mutilation. § animal was not analysed following Lusher et al. (2015) but microplastic fragments were found.

Species	Sex	Length	Date	Lat	Lon	Loc	Type of debris	Diet	Reference
Balaenoptera physalus (FW 2/00)	5 M	1,905	06/12/2000	51,95	-7,77	0	Rope in baleen plates and swallowed. Nylon blue rope	E	Smiddy et al. 2002
Megaptera Novaeangliae	Μ	600	21/07/2006	53,23	-9,49	S	Piece of clear plastic (300x150mm)	Μ	Berrow et al. 2007
Mesoplodon bidens	Μ	452	24/11/2009	53,84	-9,43	S	Small piece of hard plastic (70x40mm)	NA	Berrow et al. 2010
Mesoplodon mirus (TBV 1/97)	/ F	385	01/06/1997	51,57	-9,00	S	Plastic bags & ice cream wrapper	E	Gassner et al. 2005
Mesoplodon miru (TBW_2013_077)	s F	476	12/05/2013	55,32	-7,34	S	PET (71x22mm) shotgun cartridge	++	Lusher et al. 2015
Mesoplodon miru (TBW_2013_088)	s F	500	27/05/2013	53,42	- 10,0 7	S+I	PET fragment (42x31mm) & MP	++	Lusher et al. 2015

Ziphius cavirostris (CBW_2014_087)	M 575	23/06/2014	52,39	-9 <i>,</i> 84	S+I	MP	E	This study
Ziphius cavirostris (CBW_2016_001)	F 370	31/12/2015	52,93	-9,35	S+I	2 plastic food bags & many pieces of plastic bags	E	This study
Delphinus delphis (CD 16/03)	M 145	28/11/2003	52,26	-6,34	S	Small piece of nylon rope (50mm)	++	This study
Delphinus delphis* § (CD 3/11)	M 188	12/07/2011	51,9	-8,39	I	3.92x1.54mm & 3.62x1 fragments. Other small fragments.	++	Curran et al. 2014
Delphinus delphis* § (CD 3/13)	M 217	30/01/2013	53,97	- 10,1 9	S	Black piece of debris: (3.6x1.9x1.4mm)	++	This study
Delphinus delphis* (CD 4/13)	M 199	30/01/2013	53,97	- 10,0 8	S	Black plastic (9.01x3.76x2.26mm)	+	This study
Delphinus delphis (CD_2013_074)	F 155	24/04/2013	54,1	- 10,0 7	S+I	MP	++	This study
Delphinus delphis* (CD_2013_131)	M 220	16/08/2013	52,74	-9,53	0+S	Piece of gillnet in mouth. MP	++	This study

Delphinus (CD_2013_154)	delphis	Μ	210	01/10/2013	52,64	-9,55	S	Plastic bag and lots of seaweed	Sw	This study
Delphinus (CD_2013_156)	delphis	F	202	05/10/2013	52,57	-9,86	S	MP	NA	This study
Delphinus (CD_2013_175a)	delphis	F	181	25/11/2013	54,11	- 10,1 2	S	MP	NA	This study
Delphinus (CD_2013_175b)	delphis	F	207	25/11/2013	54,19	- 10,0 9	S	MP	NA	This study
Delphinus (CD_2014_011)*	delphis	Μ	160	20/01/2014	53,25	-9,21	S	Plastic nurdle. MP	+	This study
Delphinus (CD_2014_074)	delphis	Μ	178	11/05/2014	52,74	-9,53	S	MP	NA	This study
Delphinus (CD_2015_038)	delphis*	Μ	220	30/01/2015	52,77	-9,5	S+I	MP	++	This study
Delphinus (CD_2015_152)	delphis	Μ	147	17/03/2015	53,17	-9,00	S	MP	NA	This study

Stenella coeruleoalba? (SD_2002_069)	M 168	15/09/2002	51,64	-8,57	O+S	Plastic bags: (40x500-600mm, 130x100mm)	E1	Hernandez-Milian 2014
Stenella coeruleoalba (SD 6/06)	F 134,5	11/10/2006	51,93	-7,86	I	Piece of twine nylon-like with a yellow fragment 1mm	++	This study
Stenella coeruleoalba (SD_2011_096)	M 188	07/09/2011	52,18	- 10,4 1	I	Piece of plastic sheet	E	This study
Stenella coeruleoalba (SD_2014_095)	F 183	14/07/2014	52,78	-9,48	S	MP	NA	This study
Stenella coeruleoalba (SD_2014_128)	F 150	19/10/2014	51.64	-8.57	S	MP	+	This study
Phocoena phocoena (HP 3/96)	F 137	28/02/1996	51,95	-7,72	S	23~15cm white rope	++	This study
Phocoena phocoena (HP 10/97)	M 113,5	14/08/1997	53,33	-6,21	S	Pieces of plastic bags	++	This study
Phocoena phocoena (HP 8/99)	F 169	27/04/1999	53,04	-6,07	S	Plastic shavings & unknown item	++	This study

Phocoena phocoer (HP_2000_033)	a F	172	16/08/2000	53,58	-6,1	S+I	White plastic (145x45x5mm), black thread (165mm) & piece of plastic (81.6x70.7mm)	E1	This study
Phocoena phocoena (H 1/03)	P F	122,5	12/01/2003	53,99	-6,12	0	Piece of white plastic bag (150x35mm), black plastic (~35x2mm) & orange twine (140mm)	++	This study
Phocoena phocoena* (H 2/11)	ΡM	149	22/10/2011	51,86	-8,27	I	Piece of black plastic bag. A piece of rubber.	+	This study
Phocoena phocoena (H 5/11)	P F	158	01/11/2011	51,64	-8,57	S+I	MP	E	This study
Phocoena phocoer (HP_2013_001)	a M	126	01/01/2013	52,68	- 93,6 5	S	MP	++	This study
Phocoena phocoer (HP_2013_004)	a F	122	10/01/2013	52.75	-9.50	S	MP	E	This study
Phocoena phocoer (HP_2014_051)	a UNK	153	30/03/2014	53,42	-6,12	S	MP	E1	This study
Phocoena phocoer (HP_2015_004)	a M	160	03/01/2015	52,56	-9,89	S+I	MP	NA	This study

Grampus gr 5/97)	riseus* (RD	F	255	23/07/1997	52,19	-6,53	S	Metal hook	+	This study
Grampus gr 1/03)	riseus* (RD	Μ	154	23/07/2003	52,16	-6,99	S	Piece of plastic wrap (45x25mm)	Μ	This study
Orcinus orca	(KW 1/01)	F	545	08/07/2001	51,8	-8,3	I	Piece of paint sheet	E	This study
Orcinus (KW_2015_03	orca 31)	F	512	31/01/2015	52,16	-7,14	S+I	MP	E	Hernandez-Milian et al. 2017
Tursiops (BND_2005_0	truncatus)43)	Μ	340	26/04/2005	53,12	-9,67	S	Plastic bag (200x150mm), canvas (100x200mm)	++Sw	O'Brien & Berrow 2006
Tursiops (BND_2013_1	truncatus L50)	F	177	20/09/2013	52,61	-9,71	S	MP	NA	This study
Tursiops (BND_2014_1	truncatus L41)	Μ	252	28/11/2014	51.91	-7.9	S	MP	+	This study

Table S2 - List of all marine debris findings in sperm whales stranded in Germany (GER), The Netherlands (NET), the United Kingdom (UK) and France (FRA). In some cases the material could be identified: Polyethylene (PE), Polypropylene (PP), Polyvinyl chloride (PVC) and Polyamide (PA).

Animal no.	Locality in body	Debris items	Size (cm)/diametre (cm)	Material	Comment	Total weight (kg)
GER-02	Stomach	Net	250 × 150/0.4: mesh size: 8	PE		2
	(1. Compartement)	Foil	0.9 × 0.2			
		Wood (3)	Between 0.8 × 0.25-0.13 × 0.6			
GER-04	Stomach (1. Compartement)	Rope Foil	98 × 1.5 9 × 9	PP, PE		0.22
	(1. compartement)	Duct tape	29×1.0			
		Thread	3.3			
GER-06	Stomach	Net	1355 × 1.2/0.3; mesh size: 5	PE	Most likely protection net	
	(1. Compartement)				(shrimp fishery)	
		Net	156 × 0.51/0.1; mesh size: 3		Most likely protection net	10.53
		Net	42/0.2; mesh size: 8	PE	(shrimp fishery) Most likely protection net	
		196.5	44/04, 10.01 000.0		(shrimp fishery)	
		Netting yarns (30)	Between 5.4 × 0.4 and 169 × 0.6		(
		Rope	441 × 0.4		Longline rope	
		Strapping tapes (3)	between 5 and 15 × 0.5 and 20 × 0.5			
		Coffee capsule	Diametre: 3 Between 1.1 and 16.6			
		Monofilaments (66) Foil	8.0			
	Stomach	Net	46.5 × 24.5/0.6; mesh size: 10	PE	Most likely protection net	0.078
	(2. Compartement)				(shrimp fishery)	
		Foils (9)	Between 3.3 × 2.3 and 26 × 14.7			
		Screw-cap	Diametre: 7	PP		
		Plastic tube	18.1 × 1			
		"Snickers" wrap Netting yarn	13.4 × 9.3 43.3 × 0.3			
		Strapping tape	30.7			
		Monofilaments (64)	Between 0.9 and 15.9			
		Plastic piece	1 × 0.6			
	Stomach	Plastic cap	1.7/0.7			0.016
	(n.d.)	Netting yarn Woods (2)	5.7 × 0.1			
		Woods (3) Plastic bag	0.7-1.5 × 0.3 3.3 × 1.2	PE	Part of a plastic bag (suture)	
		Plastic pieces (8)	Between 2 × 2.1 and 8.3 × 0.1		rate of a plastic oag (succee)	
		Netting yarns (4)	Between 13 × 0.3 and 21.5 × 0.4/0.5			
		Rope	9.3/1.4			
GER-07	Jaw/Mouth	Thread	101		Synthetic material (flame test)	0.002
GER-15	Stomach	Car part	68 × 23.5	PP	Engine protection (against wind, ©Ford),	0.66
	(1. Compartement)				one strapping tape and one rope attached	
		Plastic bucket	Diametre: 32			
		Foils (3)	Between 31 × 32.5 and 101.5 × 96	PVC	Agricultural foil	
		Plastic bag	32 × 19	PE	Part of a plastic bag (suture)	
	Pharynx	Plastic part of a bucket	10.8 × 14.5		the life has all a find and	
NET-01	Stomach (n.d.)	Fish hook	5.6 × 2.1 × 0.18		Used in longline fishery	0.001
NET-02	Stomach	Fragment plastic	13.5 × 7 × 2			0.453
	(n.d.)	Ropes (3)	381-1314 × 0.5		Longline ropes	
		Ribbon	7.3 × 0.46		Used for ballons or present wrapping	
		Ropes (7)	Between 22.3 × 0.25 and 168.2 ×		Most likely fishery related	
			0.05			
		Threadball	3.4 × 3.2		the state of the s	
		Foil Stranning tane	17 × 13		Accumulation of foils and bags (suture)	
		Strapping tape Packaging material	53.4 × 0.51 n.a.		Sutures	
		Foil	n.a.		Agricultural foil	
		Sheetlike plastic (4)	Between 28 × 28 × 0.05 and			
		-	$188 \times 83 \times 0.02$			
UK-01	Stomach	Plastic pieces (2)	2-3			<0.001
FRA-01	Stomach	Plastic bags (2) (Cereal bar) wrann	55 × 55 and 75 × 30 10 × 3			24.84
		(Cereal bar) wraps Plastic cable	10×3 10×0.1			
		Strapping tape (4)	Between 4 × 2 and 140 × 1			
		Jute canvas	75 × 60			
		Plastic sheeting	130×115			
		Textile lifting strap (3)	Between 170 × 7 and 600 × 7		The second second second second second second second second second second second second second second second se	
		Ropes (13)	Between 45 × 0.8-2000 × 0.8		Rope with plastic sleeve	
		Netting yarns (39) Net (2)	Between 8 × 0.4 and 280 × 0.5 45 × 10 mesh size: 1 - 35 × 8			
		···· (*)	45 × 10 mesh size: 1 = 55 × 8 mesh size: 0.5			
		Bundle of monofilament	and the second sec	PÅ		

Table			S2	_		Continued
Animal no.	Locality in body	Debris items	Size (cm)/diam	etre (cm) Material	Comment	Total weight (kg)
		Net Net Nets (4) Net	105 × 22/1; me 200 × 10/0.4; m 140 × 50/0.4; m (total) 466 × 17 300 × 140/0.3;	nesh size: 7 nesh size: 14 70/0.3 mesh size: 15		

Table S3 – Details on findings of marine debris in marine mammals of German waters between 1990 and 2014. SH: Schleswig-Holstein; MWP: Mecklenburg-Western Pomerania; NS: North Sea;BS: Baltic Sea; Ppho: Phocoena phocoena (harbour porpoise); Pvit: Phoca vitulina (harbour seal); Hgry: Halichoerus grypus (grey seal); m: male; f: female; N.A.: Not available. Internal findingsare marked in grey, external findings left white. a) marine debris without evidence of tissue alterations or b) intralesional marine debris indicating that the debris represents the most likelycauseofthetissuedamage

ID	species ID	origin	federal state	sea	year of recov ery	age (est.)	state of decay	nutritional state	pathological findings on location of finding	location of debris finding	debris items
1	Pvit_01	Eiderstedt	SH	NS	1997	juvenile	4	N.A.	no pathological investigation	stomach	plastic sheeting
2	Pvit_02	Isle of Helgoland	SH	NS	1998	juvenile	2	moderate	b) severe wound around the neck, corner in the mouth and tongue, severe granulomatous inflammation in skin, blubber and tongue (no histology conducted)	jaw	netting remains
3	Ppho_01	Isle of Sylt	SH	NS	1998	adult	3	emaciated	a) no lesions associated with debris	stomach	plastic piece and fish line
4	Ppho_02	Eiderstedt	SH	NS	2000	juvenile	2	good	a) no lesions associated with debris	stomach	three plastic pieces
5	Ppho_03	Isle of Helgoland	SH	NS	2002	juvenile	4	N.A.	no pathological investigation	jaw	monofilament netting
6	Pvit_03	Isle of Amrum	SH	NS	2002	juvenile	3	moderate	a) no lesions associated with debris	stomach	several wooden pieces

-

Table

S3

Continued

7	Pvit_04	Eiderstedt	SH	NS	2002	adult	2	moderate	b) perforation of the oesophagus, oedema of surrounding tissue	oesophagus	fish hook (mackerel)
8	Pvit_05	Eiderstedt	SH	NS	2006	juvenile	2	moderate	b) large wounds and severe ulceration with suppurative dermatitis	neck	netting loop
9	Ppho_04	Kiel Bight	SH	BS	2007	juvenile	4	moderate	a) no lesions associated with debris	stomach	fish hook
10	Ppho_05	Isle of Fehmarn	SH	BS	2007	juvenile	5	N.A.	no pathological investigation	fluke	fish line
11	Ppho_06	Kiel Bight	SH	BS	2009	adult	5	good	no pathological investigation	fluke	netting remains
12	Ppho_07	Isle of Sylt	SH	NS	2009	adult	4	moderate	a) no lesions associated with debris	mouth	bracelet
13	Pvit_06	Eckernförde Bight	SH	BS	2010	adult	2	good	a) no lesions associated with debris	stomach	rubber bait, sweets wrapper, lead sinker for rubber bait
14	Pvit_07	Großenbrode	SH	BS	2010	juvenile	3	emaciated	b) intestinal rupture, severe suppurative serositis and peritonitis	stomach, intestine	nylon string, fish hook
15	Pvit_08	Eiderstedt	SH	NS	2010	juvenile	4	N.A.	N.A.	neck	rubber band

-

Table

S3

Continued

16	Hgry_01	Lübeck Bight	SH	BS	2011	adult	3	good	b) perforation of the oesophagus, with abscessation and final septicaemia due to hemolytic streptococci	oesophagus	fish hook
17	Hgry_02	Isle of Sylt	SH	NS	2011	juvenile	3	moderate	b) large wounds and severe ulcerative dermatitis and panniculitis with fibrosis, final septicaemia due to hemolytic streptococci	neck	netting remains
18	Pvit_09	Isle of Sylt	SH	NS	2011	juvenile	3	moderate	b) large wounds and severe ulcerative dermatitis and panniculatis with granulation tissue with final septicaemia due to hemolytic streptococci	neck	monofilament netting
19	Pvit_10	Isle of Föhr	SH	NS	2011	juvenile	3	emaciated	a) no lesions associated with debris	stomach	green plastic piece
20	Pvit_11	Eiderstedt	SH	NS	2012	juvenile	4	emaciated	a) no lesions associated with debris	stomach	several wooden pieces

-

Table

S3

Continued

21	Pvit_12	Isle of Sylt	SH	NS	2012	juvenile	3	emaciated	b) large wounds and focal necrosis with severe suppurative deep dermatitis and panniculitis	neck	monofilament netting
22	Pvit_13	Isle of Sylt	SH	NS	2013	juvenile	3	emaciated	b) moderate gastritis (type not identifiable due to state of decay)	stomach	thread
23	Hgry_03	Isle of Sylt	SH	NS	2014	juvenile		emaciated	b) large wounds and severe suppurative dermatitis with suspected final septicaemia due to hemolytic streptococci	neck	netting remains
24	Pvit_14	Kiel Bight	SH	BS	2014	juvenile	5	good	a) no pathological lesions macroscopically detectable	neck	netting remains
25	Pvit_15	Elbe River (Wedel)	SH	NS (Elbe River)	2014	adult	3	emaciated	b) moderate mononuclear gastritis	stomach	rubber bait
26	Pvit_16	Isle of Hiddensee	MWP	BS	2002	adult	N.A.	N.A.	b) perforation of fish hook into abdominal cavity	stomach	fish hook

Table				S3					-	-		Contir
27	Ppho_08	Groß Schwansee	MWP	BS	2008	n.a.	N.A.	N.A.		N.A.	body	netting remains
28	Ppho_09	Brook	MWP	BS	2009	n.a.	N.A.	N.A.		N.A.	body	netting remains
29	Hgry_04	Isle of Rügen	MWP	BS	2009	adult	N.A.	N.A.		N.A.	stomach	fish hook
30	Hgry_05	Peninsula of Usedom	MWP	BS	2010	juvenile	1	good	0	b) wounds around the neck, no histology	body	entangled in monofilament netting
31	Hgry_06	Thiessow, Peninsula of Mönchgut	MWP	BS	2010	juvenile	N.A.	good		b) suspected perforation of the stomach, no histology	stomach	wooden stick

tinued

ANNEX III – References

The following list includes all the references cited in the main text as well as a list of reports, conference proceedings, peer reviewed articles contribution to workshops and other grey literature reviewed to generate the list in ANNEX I. Please, for the description of specific case studies and original sources such as personal communications included in some of the above sources, refer to the single items listed below

- Abreo N., Macusi E., Blatchley D. (2016) First Evidence of Plastic Ingestion by the Rare Deraniyagala's Beaked Whale (Mesoplodon hotaula). *IAMURE International Journal of Ecology and Conservation* 19: 21.
- Adimey NM, Hudak CA, Powell JR, Bassos-Hull K, Foley A, Farmer NA, White L, Minch K (2014) Fishery gear interactions from stranded bottlenose dolphins, Florida manatees and sea turtles in Florida, U.S.A. *Marine Pollution Bulletin* 81: 103–115.
- Alomar C, Estarellas F, Deudero S (2016) Microplastics in the Mediterranean Sea: Deposition in coastal shallow sediments, spatial variation and preferential grain size. *Marine Environmental Research* 115: 1–10.
- Andrady AL (2017) The plastic in microplastics: a review. *Marine pollution bulletin* 119: 12–22.
- Avio CG, Gorbi S, Regoli F (2017) Plastics and microplastics in the oceans: From emerging pollutants to emerged threat. *Marine environmental research* 128: 2–11.
- Baini M, Martellini T, Cincinelli A, Campani T, Minutoli R, Panti C, Finoia MG, Fossi MC (2017) First detection of seven phthalate esters (PAEs) as plastic tracers in superficial neustonic/planktonic samples and cetacean blubber. ANALYTICAL METHODS 9: 1512–1520.
- Baird RW, Hooker SK (2000) Ingestion of Plastic and Unusual Prey by a Juvenile Harbour Porpoise.
 Marine Pollution Bulletin 40: 719–720.
- Barnes DKA, Galgani F, Thompson RC, Barlaz M (2009) Accumulation and fragmentation of plastic debris in global environments. *Philosophical Transactions of the Royal Society of London B: Biological Sciences* 364: 1985–1998.
- Baulch S, Perry C (2014) Evaluating the impacts of marine debris on cetaceans. *Marine Pollution Bulletin* 80: 210–221.
- Bernaldo de Quirós Y, Hartwick M, Rotstein D, Garner M, Bogomolni A, Greer W et al. (2018) Discrimination between bycatch and other causes of cetacean and pinniped stranding. Diseases of Aquatic Organisms 127: 83–95.

- Besseling E, Foekema EM, Franeker JAV, Leopold MF, Kühn S, Rebolledo ELB et al. (2015) Microplastic in a macro filter feeder: Humpback whale Megaptera novaeangliae. *Marine Pollution Bulletin* 95: 248–252.
- Bogomolni AL, Pugliares KR, Sharp SM, Patchett K, Harry CT, LaRocque JM, Touhey KM, Moore M (2010) Mortality trends of stranded marine mammals on Cape Cod and southeastern Massachusetts, USA, 2000 to 2006. *Diseases of Aquatic Organisms* 88: 143–155.
- Bortolotto GA, Morais IOB, Ferreira PRB, Reis M do SS dos, Souto LRA (2016) Anthropogenic impact on a pregnant Cuvier's beaked whale (Ziphius cavirostris) stranded in Brazil. *Marine Biodiversity Records* 9: 30.
- Br\a ate ILN, Huwer B, Thomas KV, Eidsvoll DP, Halsband C, Almroth BC, Lusher A (2017) *Micro-and macro-plastics in marine species from Nordic waters*. Nordic Council of Ministers.
- Bradford AL, Weller DW, Ivashchenko YV, Burdin AM, Brownell, Jr RL (2009) Anthropogenic scarring of western gray whales (*Eschrichtius robustus*). *Marine Mammal Science* 25: 161–175.
- Brandao ML, Braga KM, Luque JL (2011) Marine debris ingestion by Magellanic penguins, Spheniscus magellanicus (Aves: Sphenisciformes), from the Brazilian coastal zone. *Marine pollution bulletin* 62: 2246–2249.
- Brownlow A, Reid B (2011) Marine Mammal Strandings Co-ordination and Investigation (Scotland) annual report.
- Butterworth A, Clegg I, Bass C (2012) Marine debris: a global picture of the impact on animal welfare and of animal-focused solutions. London: World Society for the Protection of Animals.
- Byrd BL, Hohn AA, Lovewell GN, Altman KM, Barco SG, Friedlaender A et al. (2014) Strandings as indicators of marine mammal biodiversity and human interactions off the coast of North Carolina. *Fishery Bulletin* 112: 1–23.
- Campani T, Baini M, Giannetti M, Cancelli F, Mancusi C, Serena F, Marsili L, Casini S, Fossi MC (2013)
 Presence of plastic debris in loggerhead turtle stranded along the Tuscany coasts of the Pelagos
 Sanctuary for Mediterranean Marine Mammals (Italy). *Marine Pollution Bulletin* 74: 225–230.
- Cañadas A (2012) Ziphius cavirostris (Mediterranean subpopulation) (Cuvier's Beaked Whale). *The IUCN Red List of Threatened Species 2012*: e.T16381144A16382769.
- Cassoff R, Moore K, McLellan W, Barco S, Rotstein D, Moore M (2011) Lethal entanglement in baleen whales. *Diseases of Aquatic Organisms* 96: 175–185.
- Cawthorn MW (1985) Entanglement in, and ingestion of, plastic litter by marine mammals, sharks, and turtles in New Zealand waters. *Proceedings of the workshop on the fate and impact of marine debris, 27-29 November 1984, Honolulu, Hawaii.*
- Ceccarelli DM (2009) Impacts of plastic debris on Australian marine wildlife.

- Chatto R, Warneke RM (2000) Records of Cetacean Strandings in the Northern Territory of Australia. Beagle: Records of the Museums and Art Galleries of the Northern Territory, The 16: 163.
- Codina-García M, Militão T, Moreno J, González-Solís J (2013) Plastic debris in Mediterranean seabirds. *Marine Pollution Bulletin* 77: 220–226.
- Coe JM, Rogers D (2011) *Marine Debris: Sources, Impacts, and Solutions.* Springer-Verlag New York Inc. ;, New York, NY.
- Cole T, Hartley D, Garron M (2006) *Mortality and Serious Injury Determinations for Baleen Whale Stocks along the Eastern Seaboard of the United States, 2000-2004*. U. S. Department of Commerce.
- Coll M, Piroddi C, Steenbeek J, Kaschner K, Ben Rais Lasram F, Aguzzi J et al. (2010) The Biodiversity of the Mediterranean Sea: Estimates, Patterns, and Threats. *PLoS ONE* 5: e11842.
- Cózar A, Sanz-Martín M, Martí E, González-Gordillo JI, Ubeda B, Gálvez JÁ, Irigoien X, Duarte CM (2015) Plastic Accumulation in the Mediterranean Sea. *PLoS ONE* 10: e0121762.
- Crespo EA, Pedraza SN, Dans SL, Alonso MK, Reyes LM, García NA, Coscarella M, Schiavini ACM (1997) Direct and Indirect Effects of the Highseas Fisheries on the Marine Mammal Populations in the Northern and Central Patagonian Coast. *Journal of Northwest Atlantic Fishery Science* 22: 189–207.
- Currie JJ, Stack SH, McCordic JA, Kaufman GD (2017) Quantifying the risk that marine debris poses to cetaceans in coastal waters of the 4-island region of Maui. *Marine pollution bulletin* 121: 69–77.
- D'agrosa C, Lennert-Cody CE, Vidal O (2000) Vaquita Bycatch in Mexico's Artisanal Gillnet Fisheries:
 Driving a Small Population to Extinction. *Conservation Biology* 14: 1110–1119.
- Darmon G, Miaud C, Claro F, Doremus G, Galgani F (2017) Risk assessment reveals high exposure of sea turtles to marine debris in French Mediterranean and metropolitan Atlantic waters. *Deep Sea Research Part II: Topical Studies in Oceanography* 141: 319–328.
- De Pierrepont JF, Dubois B, Desormonts S, Santos MB, Robin JP (2005) Stomach contents of English Channel cetaceans stranded on the coast of Normandy. *Journal of the Marine Biological Association of the United Kingdom* 85: 1539–1546.
- de Stephanis R, Giménez J, Carpinelli E, Gutierrez-Exposito C, Cañadas A (2013) As main meal for sperm whales: plastics debris. *Mar. Pollut. Bull.* 69: 206–214.
- Degange AR, Newby TC (1980) Mortality of seabirds and fish in a lost salmon driftnet. *Marine Pollution Bulletin* 11: 322–323.
- Denuncio P, Bastida R, Dassis M, Giardino G, Gerpe M, Rodríguez D (2011) Plastic ingestion in Franciscana dolphins, Pontoporia blainvillei (Gervais and d'Orbigny, 1844), from Argentina. *Marine Pollution Bulletin* 62: 1836–1841.
- Derraik JGB (2002) The pollution of the marine environment by plastic debris: a review. *Marine Pollution Bulletin* 44: 842–852.

- Deudero S, Alomar C (2015) Mediterranean marine biodiversity under threat: reviewing influence of marine litter on species. *Marine Pollution Bulletin* 98: 58–68.
- Deudero S, Frank A, Alomar C (2017) Evidence of Microplastic Ingestion in Elasmobranchs in the Western Mediterranean Sea. In: Baztan J, Jorgensen B, Pahl S, Thompson RC, Vanderlinden J-P (eds) Fate and Impact of Microplastics in Marine Ecosystems, 79–80. Elsevier.
- Di Beneditto APM, Awabdi DR (2014) How marine debris ingestion differs among megafauna species in a tropical coastal area. *Marine pollution bulletin* 88: 86–90.
- Di Beneditto APM, Ramos RMA (2014) Marine debris ingestion by coastal dolphins: what drives differences between sympatric species? *Marine Pollution Bulletin* 83: 298–301.
- Donohue M, Foley DG (2007) Remote sensing reveals links among the endangered hawaiian monk seal, marine debris, and el niño. *Marine Mammal Science* 23: 468–473.
- Duignan PJ, Gibbs NJ, Jones GW, New Zealand, Department of Conservation (2003) Autopsy of cetaceans incidentally caught in fishing operations, 1997/98, 1999/2000, and 2000/01. Dept. of Conservation, Wellington, N.Z.
- Eriksen M, Lebreton LCM, Carson HS, Thiel M, Moore CJ, Borerro JC, Galgani F, Ryan PG, Reisser J (2014) Plastic Pollution in the World's Oceans: More than 5 Trillion Plastic Pieces Weighing over 250,000 Tons Afloat at Sea. *PloS One* 9: e111913.
- Evans K, Hindell MA (2004) The age structure and growth of female sperm whales (Physeter macrocephalus) in southern Australian waters. *Journal of Zoology* 263: 237–250.
- Fernández R, Santos MB, Carrillo M, Tejedor M, Pierce GJ (2009) Stomach contents of cetaceans stranded in the Canary Islands 1996–2006. *Journal of the Marine Biological Association of the United Kingdom* 89: 873–883.
- Fertl D, AJ S, S C, Worthy G (1997) Stranding of a Cuvier's beaked whale (Ziphius cavirostris) in Southern Texas with comments on stomach contents. *Gulf of Mexico Science* 15: 92–93.
- Fossi MC, Coppola D, Baini M, Giannetti M, Guerranti C, Marsili L, Panti C, de Sabata E, Clò S (2014) Large filter feeding marine organisms as indicators of microplastic in the pelagic environment: The case studies of the Mediterranean basking shark (Cetorhinus maximus) and fin whale (Balaenoptera physalus). *Marine Environmental Research* 100: 17–24.
- Fossi MC, Marsili L, Baini M, Giannetti M, Coppola D, Guerranti C et al. (2016) Fin whales and microplastics: The Mediterranean Sea and the Sea of Cortez scenarios. *Environmental Pollution* (*Barking, Essex: 1987*) 209: 68–78.
- Fossi MC, Panti C, Guerranti C, Coppola D, Giannetti M, Marsili L, Minutoli R (2012) Are baleen whales exposed to the threat of microplastics? A case study of the Mediterranean fin whale (Balaenoptera physalus). *Marine Pollution Bulletin* 64: 2374–2379.

- Fossi MC, Pedà C, Compa M, Tsangaris C, Alomar C, Claro F et al. (2017a) Bioindicators for monitoring marine litter ingestion and its impacts on Mediterranean biodiversity. *Environmental Pollution*.
- Fossi MC, Romeo T, Baini M, Panti C, Marsili L, Campani T et al. (2017b) Plastic Debris Occurrence, Convergence Areas and Fin Whales Feeding Ground in the Mediterranean Marine Protected Area Pelagos Sanctuary: A Modeling Approach. *Frontiers in Marine Science* 4: 167.
- Foster NR, Hare MP (1990) Cephalopod Remains from a Cuvier's Beaked Whale (Ziphius cavirostris) Stranded in Kodiak, Alaska. *Northwestern Naturalist* 71: 49–51.
- Franeker JA van, Rebolledo ELB, Hesse E, IJsseldijk LL, Kühn S, Leopold M, Mielke L (2018) Plastic ingestion by harbour porpoises *Phocoena phocoena* in the Netherlands: Establishing a standardised method. *Ambio* 47: 387–397.
- Gales N, Hindell M, Kirkwood R (eds) (2003) *Marine mammals: fisheries, tourism, and management issues*. CSIRO, Collingwood, Vic.
- Galgani F, Hanke G, Werner S, De Vrees L (2013) Marine litter within the European Marine Strategy Framework Directive. *ICES Journal of Marine Science* 70: 1055–1064.
- Galgani F, Leaute JP, Moguedet P, Souplet A, Verin Y, Carpentier A et al. (2000) Litter on the Sea Floor Along European Coasts. *Marine Pollution Bulletin* 40: 516–527.
- Gall SC, Thompson RC (2015) The impact of debris on marine life. *Marine pollution bulletin* 92: 170– 179.
- Garrigue C, Oremus M, Dodémont R, Bustamante P, Kwiatek O, Libeau GL, Lockyer CL, Vivier J-C, Dalebout ML (2016) A mass stranding of seven Longman's beaked whales (Indopacetus pacificus) in New Caledonia, South Pacific. *Marine Mammal Science* 32: 884–910.
- Germanov ES, Marshall AD, Bejder L, Fossi MC, Loneragan NR (2018) Microplastics: No Small Problem for Filter-Feeding Megafauna. *Trends in Ecology & Evolution* 0.
- Gill A, Reid RJ, Fairbairns BR (2000) Photographic and strandings data highlighting the problem of marine debris and creel rope entanglement to minke whales (Balaenoptera acutorostrata) and other marine life in Scottish waters,. European Research on Cetaceans: Proceedings of the... Annual Conference of the European Cetacean Society, 173–178. Cork.
- Glass AH, Cole TVN, Garron M, Merrick RL, Pace RM (2008) Mortality and Serious Injury Determinations for Baleen Whale Stocks along the United States Eastern Seaboard and Adjacent Canadian Maritimes, 2002-2006. U. S. Department of Commerce.
- Gomerči H, Đuras Gomerči M, Gomerči T, Luci H, Dalebout M, Galov A et al. (2006) Biological aspects
 of Cuvier's beaked whale (Ziphius cavirostris) recorded in the Croatian part of the Adriatic Sea. *European Journal of Wildlife Research* 52: 182–187.

- Gomerčić MĐ, Galov A, Gomerčić T, Škrtić D, Ćurković S, Lucić H, Vuković S, Arbanasić H, Gomerčić H (2009) Bottlenose dolphin (*Tursiops truncatus*) depredation resulting in larynx strangulation with gill-net parts. *Marine Mammal Science* 25: 392–401.
- Good TP, June JA, Etnier M, Broadhurst G (2007) Quantifying the impact of derelict fishing gear on the marine fauna of Puget Sound and the Northwest Straits. : 28.
- Goodall RNP (1987) Report on the small cetaceans stranded on the coasts of Tierra del Fuego.
- Gorzelany JF (1998) Unusual deaths of two free-ranging Atlantic bottlenose dolphins (Tursiops truncatus) related to ingestion of recreational fishing gear. *Marine Mammal Science* 14: 614–617.
- Gowans S, Whitehead H, K Arch J, Hooker S (2000) Population size and residency patterns of northern bottlenose whales (Hyperoodon ampullatus) using the Gully, Nova Scotia. *Journal of Cetacean Research Management* 2.
- Gregory MR (1991) The hazards of persistent marine pollution: drift plastics and conservation islands. *Journal of the Royal Society of New Zealand* 21: 83–100.
- Gregory MR (2009) Environmental implications of plastic debris in marine settings--entanglement, ingestion, smothering, hangers-on, hitch-hiking and alien invasions. *Philosophical Transactions of the Royal Society of London. Series B, Biological Sciences* 364: 2013–2025.
- Gregory MR, Andrady AL (2003) Plastics in the Marine Environment. In: Andrady AL (ed) *Plastics and the Environment*, 379–401. John Wiley & Sons, Inc.
- Haward M (2018) Plastic pollution of the world's seas and oceans as a contemporary challenge in ocean governance. *Nature Communications* 9: 667.
- Heyning JE, Lewis T (1990) Entanglements of Baleen Whales in Fishing Gear off Southern California.
- Hofer TN (ed) (2008) *Marine pollution: new research*. Nova Science Publishers, New York.
- Hong S, Lee J, Jang YC, Kim YJ, Kim HJ, Han D, Hong SH, Kang D, Shim WJ (2013) Impacts of marine debris on wild animals in the coastal area of Korea. *Marine Pollution Bulletin* 66: 117–124.
- ICES (2017) Report of the Working Group on Marine Mammal Ecology (WGMME). St Andrews, Scotland, UK.
- IWC (2013) *Report of the 2013 IWC Scientific Committee workshop on Marine Debris*. Woods Hole Oceanographic Institution (WHOI), Woods Hole, Massachuset, US.
- IWC (2014) Report of the IWC Workshop on Mitigation and Management of the Threats Posed by Marine Debris to Cetaceans. Honululu, Hawaii.
- Jacobsen JK, Massey L, Gulland F (2010) Fatal ingestion of floating net debris by two sperm whales (Physeter macrocephalus). *Marine Pollution Bulletin* 60: 765–767.
- Johnson A, Salvador G, Kenney J, Robbins J, Kraus S, Landry S, Clapham P (2005) Fishing Gear Involved in Entanglements of Right and Humpback Whales. *Marine Mammal Science* 21: 635–645.

- Johnson SW (1989) Deposition, fate, and characteristics of derelict trawl web on an Alaskan beach.
 Marine Pollution Bulletin 20: 164–168.
- Kastelein RA, Lavaleije MSS (1992) Foreign bodies in the stomach of a female Harbour porpoise (Phocoena phocoena) from the North Sea. *Aquatic mammals* 18: 40–46.
- Katsanevakis S (2008) Marine debris, a growing problem: Sources, distribution, composition, and impacts. In: Hofer TN (ed) *Marine pollution: new research*, 53–100. Nova Science Publishers, New York.
- Kemper C, Coughran D, Warneke R, Pirzl R, Watson M, Gales R, Gibbs S (2008) Southern right whale (Eubalaena australis) mortalities and human interactions in Australia, 1950-2006: 8.
- Knowlton AR, Hamilton PK, Marx MK, Pettis HM, Kraus SD (2012) Monitoring North Atlantic right whale Eubalaena glacialis entanglement rates: a 30 yr retrospective. *Marine Ecology Progress Series* 466: 293–302.
- Knowlton AR, Kraus SD (2001) Mortality and serious injury of northern right whales (Eubalaena glacialis) in the western North Atlantic Ocean. *Journal of Cetacean Research Management (Special Issue*: 193–208.
- Koelmans AA, Besseling E, Foekema E, Kooi M, Mintenig S, Ossendorp BC et al. (2017) Risks of Plastic Debris: Unravelling Fact, Opinion, Perception, and Belief. *Environmental Science & Technology* 51: 11513–11519.
- Kooi M, Reisser J, Slat B, Ferrari FF, Schmid MS, Cunsolo S et al. (2016) The effect of particle properties on the depth profile of buoyant plastics in the ocean. *Scientific Reports* 6: 33882.
- Kraus S (1990) Rates and potential causes of mortality in north atlantic right whales (eubalaena glacialis). *Marine Mammal Science* 6: 278–291.
- Kraus SD, Kenney RD, Mayo CA, McLellan WA, Moore MJ, Nowacek DP (2016) Recent Scientific Publications Cast Doubt on North Atlantic Right Whale Future. *Frontiers in Marine Science* 3.
- Kühn S, Rebolledo ELB, Franeker JA van (2015) Deleterious Effects of Litter on Marine Life. *Marine Anthropogenic Litter*, 75–116. Springer, Cham.
- Kühn S, van Werven B, van Oyen A, Meijboom A, Bravo Rebolledo EL, van Franeker JA (2017) The use of potassium hydroxide (KOH) solution as a suitable approach to isolate plastics ingested by marine organisms. *Marine pollution bulletin* 115: 86–90.
- Laist DW (1987) Overview of the biological effects of lost and discarded plastic debris in the marine environment. *Marine Pollution Bulletin* 18: 319–326.
- Laist DW (1997) Impacts of Marine Debris: Entanglement of Marine Life in Marine Debris Including a Comprehensive List of Species with Entanglement and Ingestion Records. *Marine Debris*, Springer Series on Environmental Management, 99–139. Springer, New York, NY.

- Lambertsen RH, Kohn BA (1987) Unusual Multisystemic Pathology in a Sperm Whale Bull. *Journal* of Wildlife Diseases 23: 510–514.
- Lambertsen RH, Rasmussen KJ, Lancaster WC, Hintz RJ (2005) Functional morphology of the mouth of the bowhead whale and its implications for conservation. *Journal of Mammalogy* 86: 342–352.
- Law KL (2017) Plastics in the marine environment. Annual review of marine science 9: 205–229.
- Law KL, Morét-Ferguson S, Maximenko NA, Proskurowski G, Peacock EE, Hafner J, Reddy CM (2010)
 Plastic Accumulation in the North Atlantic Subtropical Gyre. *Science* 329: 1185–1188.
- Levy AM, Brenner O, Scheinin A, Morick D, Ratner E, Goffman O, Kerem D (2009) Laryngeal snaring by ingested fishing net in a common bottlenose dolphin (Tursiops truncatus) off the Israeli shoreline. *Journal of wildlife diseases* 45: 834–838.
- Löhr A, Savelli H, Beunen R, Kalz M, Ragas A, Van Belleghem F (2017) Solutions for global marine litter pollution. *Current Opinion in Environmental Sustainability* 28: 90–99.
- Lusher AL, Hernandez-Milian G, Berrow S, Rogan E, O'Connor I (2018) Incidence of marine debris in cetaceans stranded and bycaught in Ireland: Recent findings and a review of historical knowledge. *Environmental Pollution* 232: 467–476.
- Lusher AL, Hernandez-Milian G, O'Brien J, Berrow S, O'Connor I, Officer R (2015) Microplastic and macroplastic ingestion by a deep diving, oceanic cetacean: The True's beaked whale Mesoplodon mirus. *Environmental Pollution* 199: 185–191.
- Macfadyen G, Huntington T, Cappell R (2009) *Abandoned, lost or otherwise discarded fishing gear*.
 United Nations Environment Programme: Food and Agriculture Organization of the United Nations, Rome.
- Mann J, Smolker RA, Smuts BB (1995) Responses To Calf Entanglement In Free-Ranging Bottlenose Dolphins. *Marine Mammal Science* 11: 100–106.
- Marine Debris Working Group (2013) *Report of the Marine Debris Working Group*. ASCOBANS, Warsaw, Poland.
- Martin AR, Clarke MR (1986) The Diet of Sperm Whales (Physeter Macrocephalus) Captured Between Iceland and Greenland. *Journal of the Marine Biological Association of the United Kingdom* 66: 779–790.
- Mathalon A, Hill P (2014) Microplastic fibers in the intertidal ecosystem surrounding Halifax Harbor, Nova Scotia. *Marine Pollution Bulletin*.
- Mauger G, Kerleau F, Robin JP, Dubois B, De Pierrepont JF, De Meersman D, Custers I (2002) Marine debris obstructing stomach of a young minke whale (Balaenoptera acutorostrata) stranded in Normandy, France. Seattle.

- Mazzariol S, Di Guardo G, Petrella A, Marsili L, Fossi CM, Leonzio C et al. (2011) Sometimes sperm whales (Physeter macrocephalus) cannot find their way back to the high seas: a multidisciplinary study on a mass stranding. PLoS ONE 6: e19417.
- Mazzuca L, Atkinson S, Nitta E. (1998) Deaths and Entanglements of Humpback Whales, Megaptera novaeangliae, in the Main Hawaiian Islands, 1972-1996: 13.
- McCarthy JF, Shugart LR (eds) (1990) *Biomarkers of environmental contamination*. Lewis Publishers, Chelsea, MI.
- Mcfee W, Hopkins-Murphy SR, Schwacke L (2006) Trends in bottlenose dolphin (Tursiops truncatus) strandings in South Carolina, USA, 1997-2003: Implications for the Southern North Carolina and South Carolina Management Units. *J. Cetacean Res. Manage*. 8: 195–201.
- Moore E, Lyday S, Roletto J, Litle K, Parrish JK, Nevins H et al. (2009) Entanglements of marine mammals and seabirds in central California and the north-west coast of the United States 2001-2005. *Mar. Pollut. Bull.* 58: 1045–1051.
- Moore, M.J and van der Hoop, JM 2012. The painful side of trap and fixed net fisheries: chronic entanglement of large whales *Journal of Marine Biology* Article ID 230653, 4 pp. doi: 10.1155/2012/230653
- Neilson JL, Straley JM, Gabriele CM, Hills S (2009) Non-lethal entanglement of humpback whales (Megaptera novaeangliae) in fishing gear in northern Southeast Alaska. *Journal of Biogeography* 36: 452–464.
- Nelson M, Garron M, Merrick RL, III RMP, Cole TVN (2007) Mortality and Serious Injury Determinations for Baleen Whale Stocks along the United States Eastern Seaboard and Adjacent Canadian Maritimes, 2001-2005. U.S. Department of Commerce.
- Nemoto T., K. Nasu (1963) Stones and other aliens in the stomachs of the sperm whales in the Bering Sea. Sci. Rep. Whales Res. Inst. 17:83-91
- NOAA Marine Debris Program. (2014) Entanglement of Marine Species in Marine Debris with an Emphasis on Species in the United States. Silver Spring, MD.
- NOAA Marine Debris Program. (2015) *Impact of "Ghost Fishing" via Derelict Fishing Gear*. Silver Spring, MD.
- Notarbartolo di Sciara G (2016) Chapter One Marine Mammals in the Mediterranean Sea: An Overview. In: Giuseppe Notarbartolo Di Sciara MP and BEC (ed) *Advances in Marine Biology*, 1–36. Academic Press.
- Ofori-Danson PK, Van Waerebeek K, Debrah S (2003) A survey for the conservation of dolphins in Ghanaian coastal waters. *Journal of the Ghana Science Association*.
- Oliveira AC, Duarte HM, Barros R (2007) Plastic debris ingested by a rough-toothed dolphin, Steno bredanensis, stranded alive in northeastern Brazil: 5.

- Pace DS, Miragliuolo A, Mussi B (2008) 131 Behaviour of a social unit of sperm whales (Physeter macrocephalus) entangled in a driftnet off Capo Palinuro (Southern Tyrrhenian Sea, Italy). J. Cetacean Res. Manage 10: 131–135.
- Pedrotti ML, Mazzocchi MG, Lombard F, Galgani F, Kerros ME, Henry M et al. (2018) TARA Mediterranean Expedition: Assessing the Impact of Microplastics on Mediterranean Ecosystem. *Proceedings of the International Conference on Microplastic Pollution in the Mediterranean Sea*, Springer Water, 25–29. Springer, Cham.
- Pedrotti ML, Petit S, Elineau A, Bruzaud S, Crebassa J-C, Dumontet B, Martí E, Gorsky G, Cózar A (2016) Changes in the Floating Plastic Pollution of the Mediterranean Sea in Relation to the Distance to Land. *PloS One* 11: e0161581.
- Philo LM, George JC, Albert TF (1992) Rope entanglement of bowhead whales (Balaena mysticetus). Marine Mammal Science 8: 306–311.
- Piatt JF, Nettleship DN (1987) Incidental catch of marine birds and mammals in fishing nets off Newfoundland, Canada. *Marine Pollution Bulletin* 18: 344–349.
- Poeta G, Staffieri E, Acosta ATR, Battisti C (2017) Ecological effects of anthropogenic litter on marine mammals: A global review with a "black-list" of impacted taxa. *Hystrix, the Italian Journal of Mammalogy* 28: 253–264.
- Pribanić S, Holcer D, Mioković D (1999) First report of plastic ingestion by striped dolphin (Stenella coeruleoalba) in the croatian part of the adriatic sea. Valencia, Spain.
- Razafindrakoto Y, Andrianarivelo N, Cerchio S, Rasoamananto I, Rosenbaum H (2008) Preliminary Assessment of Cetacean Incidental Mortality in Artisanal Fisheries in Anakao, Southwestern Region of Madagascar. Western Indian Ocean Journal of Marine Science 7.
- Reyes J, Van Waerebeek, K (1991) Peru. Progress Report on cetacean research, 1984–1989.
- Roberts SM (2003) Examination of the stomach contents from a Mediterranean sperm whale found south of Crete, Greece. *Journal of the Marine Biological Association of the United Kingdom* 83: 667– 670. Rochman CM (2015) The Complex Mixture, Fate and Toxicity of Chemicals Associated with Plastic Debris in the Marine Environment. *Marine Anthropogenic Litter*, 117–140. Springer, Cham.
- Rochman CM, Hoh E, Kurobe T, Teh SJ (2013) Ingested plastic transfers hazardous chemicals to fish and induces hepatic stress. *Scientific Reports* 3: 3263.
- Rochman CM, Tahir A, Williams SL, Baxa DV, Lam R, Miller JT, Teh F-C, Werorilangi S, Teh SJ (2015) Anthropogenic debris in seafood: Plastic debris and fibers from textiles in fish and bivalves sold for human consumption. *Scientific Reports* 5: 14340.
- Romeo T, Pietro B, Pedà C, Consoli P, Andaloro F, Fossi MC (2015) First evidence of presence of plastic debris in stomach of large pelagic fish in the Mediterranean Sea. *Marine Pollution Bulletin* 95: 358–361.

- Sadove S, Morreale SJ (1990) Marine mammal and sea turtle encounters with marine debris in the New York Bight and the Northeast Atlantic. In: Shomura R, Godfrey M (eds) *Proceedings of the Second International Conference on Marine Debris*, NOAA Tech. Memo. NMFS, NOAA-TM-NMFS-SWFSC-154, 562–570. Honululu, Hawaii.
- Santos MB, Martin V, Arbelo M, Fernández A, Pierce GJ (2007) Insights into the diet of beaked whales from the atypical mass stranding in the Canary Islands in September 2002. *Journal of the Marine Biological Association of the United Kingdom* 87: 243–251.
- Santos MB, Pierce GJ, Herman J, López A, Guerra A, Mente E, Clarke MR (2001) Feeding ecology of Cuvier's beaked whale (Ziphius cavirostris): a review with new information on the diet of this species. *Journal of the Marine Biological Association of the United Kingdom* 81: 687–694.
- Schuyler Q, Hardesty BD, Wilcox C, Townsend K (2012) To Eat or Not to Eat? Debris Selectivity by Marine Turtles (GC Hays, Ed). *PLoS ONE* 7: e40884.
- Schuyler QA, Wilcox C, Townsend K, Hardesty B, Marshall N (2014) Mistaken identity? Visual similarities of marine debris to natural prey items of sea turtles. *BMC Ecology* 14: 14.
- Schuyler QA, Wilcox C, Townsend KA, Wedemeyer-Strombel KR, Balazs G, van Sebille E, Hardesty BD (2016) Risk analysis reveals global hotspots for marine debris ingestion by sea turtles. *Global Change Biology* 22: 567–576.
- Sebille E van, England MH, Froyland G (2012) Origin, dynamics and evolution of ocean garbage patches from observed surface drifters. *Environmental Research Letters* 7: 044040.
- Sebille E van, Wilcox C, Lebreton L, Maximenko N, Hardesty BD, Franeker JA van et al. (2015) A global inventory of small floating plastic debris. *Environmental Research Letters* 10: 124006.
- Secchi ER, Zarzur S (1999) Plastic debris ingested by a Blainville's beaked whale, Mesoplodon densirostris, washed ashore in Brazil.
- Secretariat of the Convention on Biological Diversity and the Scientific and Technical Advisory Panel—GEF (2012). Impacts of Marine Debris on Biodiversity: Current Status and Potential Solutions, Montreal, Technical Series No. 67, 61 pages.
- Shoham-Frider E, Amiel S, Roditi-Elasar M, Kress N (2002) Risso's dolphin (Grampus griseus) stranding on the coast of Israel (eastern Mediterranean). Autopsy results and trace metal concentrations. *Science of The Total Environment* 295: 157–166.
- Shomura RS, Godfrey ML (1990) Proceedings of the Second International Conference on Marine Debris 2-7 April 1989, Honolulu, Hawaii, volume 1. NOAA Technical Memorandum.
- Sierra E, Espinosa de los Monteros A, Fernández A, Díaz-Delgado J, Suárez-Santana C, Arbelo M, Sierra MA, Herráez P (2017) Muscle Pathology in Free-Ranging Stranded Cetaceans. *Veterinary Pathology* 54: 298–311.

- Simmonds MP (2012) Cetaceans and marine debris: the great unknown. *Journal of Marine Biology* 2012.
- Simmonds MP (2017) Of Poisons and Plastics: An Overview of the Latest Pollution Issues Affecting Marine Mammals. *Marine Mammal Welfare*, Animal Welfare, 27–37. Springer, Cham.
- Stamper MA, Whitaker BR, Schofield TD (2006) Case Study: Morbidity in a Pygmy Sperm Whale Kogia Breviceps Due to Ocean-Bourne Plastic. *Marine Mammal Science* 22: 719–722.
- Stolen M, Noke Durden W, Mazza T, Barros N, St. Leger J (2013) Effects of fishing gear on bottlenose dolphins (*Tursiops truncatus*) in the Indian River Lagoon system, Florida. *Marine Mammal Science* 29: 356–364.
- Suaria G, Avio CG, Mineo A, Lattin GL, Magaldi MG, Belmonte G, Moore CJ, Regoli F, Aliani S (2016) The Mediterranean Plastic Soup: synthetic polymers in Mediterranean surface waters. *Scientific Reports* 6: 37551.
- Talsness CE, Andrade AJM, Kuriyama SN, Taylor JA, Saal FS vom (2009) Components of plastic: experimental studies in animals and relevance for human health. *Philosophical Transactions of the Royal Society of London B: Biological Sciences* 364: 2079–2096.
- Tarpley RJ, Marwitz S (1993) Plastic debris ingestion by cetaceans along the Texas coast: two case reports. *Aquatic Mammals* 19: 93–98.
- Teuten EL, Saquing JM, Knappe DRU, Barlaz MA, Jonsson S, Björn A et al. (2009) Transport and release of chemicals from plastics to the environment and to wildlife. *Philosophical Transactions of the Royal Society of London B: Biological Sciences* 364: 2027–2045.
- Thiel M, Hinojosa IA, Miranda L, Pantoja JF, Rivadeneira MM, Vasquez N (2013) Anthropogenic marine debris in the coastal environment: a multi-year comparison between coastal waters and local shores. *Marine pollution bulletin* 71: 307–316.
- Thompson RC, Moore CJ, Saal FS vom, Swan SH (2009a) Plastics, the environment and human health: current consensus and future trends. *Philosophical Transactions of the Royal Society of London B: Biological Sciences* 364: 2153–2166.
- Thompson RC, Swan SH, Moore CJ, Saal FS vom (2009b) Our plastic age. *Philosophical Transactions* of the Royal Society of London B: Biological Sciences 364: 1973–1976.
- Tonay M, Dede A, Öztürk A, Oztürk B (2007) Stomach content of harbour porpoises (Phocoena phocoena) from the Turkish western Black Sea in Spring and early Summer. 38, article 616.
- Torres P, Oporto JA, Brieva LM, Escare L (1992) Gastrointestinal helminths of the cetaceans Phocoena spinipinnis (Burmeister, 1865) and Cephalorhynchus eutropia (Gray, 1846) from the southern coast of Chile. *J. Wildl. Dis.* 28: 313–315.
- Unger B, Herr H, Benke H, Böhmert M, Burkhardt-Holm P, Dähne M et al. (2017) Marine debris in harbour porpoises and seals from German waters. *Marine Environmental Research* 130: 77–84.

- Unger B, Rebolledo ELB, Deaville R, Grone A, IJsseldijk LL, Leopold MF et al. (2016) Large amounts of marine debris found in sperm whales stranded along the North Sea coast in early 2016. *Marine pollution bulletin* 112: 134–141.
- van der Hoop J, Corkeron P, Moore M (2016) Entanglement is a costly life-history stage in large whales. *Ecology and Evolution* 7: 92–106.
- van der Hoop J, Moore M, Fahlman A, Bocconcelli A, George C, Jackson K et al. (2014) Behavioral impacts of disentanglement of a right whale under sedation and the energetic cost of entanglement. *Marine Mammal Science* 30: 282–307.
- van der Hoop JM, Vanderlaan ASM, Taggart CT (2012) Absolute probability estimates of lethal vessel strikes to North Atlantic right whales in Roseway Basin, Scotian Shelf. *Ecological Applications* 22: 2021–2033.
- Vegter AC, Barletta M, Beck C, Borrero J, Burton H, Campbell ML et al. (2014) Global research priorities to mitigate plastic pollution impacts on marine wildlife. *Endangered Species Research* 25: 225–247.
- Vethaak AD, Leslie HA (2016) Plastic Debris Is a Human Health Issue. *Environmental Science & Technology* 50: 6825–6826.
- Viale D, Verneau N, Tison Y (1992) Stomach obstruction in a sperm whale beached on the Lavezzi islands: macropollution in the Mediterranean. *Journal de Recherche Oceanographique*: 100–102.
- Volgenau L, Kraus SD, Lien J (1995) The impact of entanglements on two substocks of the western North Atlantic humpback whale, *Megaptera novaeangliae*. *Canadian Journal of Zoology* 73: 1689– 1698.
- Walker TR (2018) Drowning in debris: Solutions for a global pervasive marine pollution problem. *Marine Pollution Bulletin* 126: 338.
- Walker WA, Coe JM (1990) Survey of marine debris ingestion by odontocete cetaceans. In: Shomura R, Godfrey M (eds) *Proceedings of the Second International Conference on Marine Debris*, NOAA Tech. Memo. NMFS, NOAA-TM-NMFS-SWFSC-154, 757–774. Honululu, Hawaii.
- Walker WA, Hanson MB (1999) Biological observations on Stejneger's beaked whale, Mesoplodon stejnegeri, from strandings on Adak Island, Alaska. *Marine Mammal Science* 15: 1314–1329.
- Waller CL, Griffiths HJ, Waluda CM, Thorpe SE, Loaiza I, Moreno B, Pacherres CO, Hughes KA (2017) Microplastics in the Antarctic marine system: An emerging area of research. *The Science of the Total Environment* 598: 220–227.
- Weir CR, Waerebeek KV, Jefferson TA, Collins T (2011) West Africa's Atlantic Humpback Dolphin (Sousa teuszii): Endemic, Enigmatic and Soon Endangered? *African Zoology* 46: 1–17.

- Whitacre DM (2012) *Reviews of Environmental Contamination and Toxicology*. Springer New York, New York, NY.
- Williams R, Ashe E, O'Hara PD (2011) Marine mammals and debris in coastal waters of British Columbia, Canada. *Marine Pollution Bulletin* 62: 1303–1316.
- Worm B (2015) Silent spring in the ocean. *Proceedings of the National Academy of Sciences of the United States of America* 112: 11752–11753.
- Wright SL, Thompson RC, Galloway TS (2013) The physical impacts of microplastics on marine organisms: a review. *Environmental Pollution (Barking, Essex: 1987)* 178: 483–492.
- Ye S, Andrady AL (1991) Fouling of floating plastic debris under Biscayne Bay exposure conditions. *Marine Pollution Bulletin* 22: 608–613.

ANNEX IV – DRAFT PROTOCOL FOR RELEVANT DATA GATHERING AND SHARING RELATED TO THE ISSUE OF MARINE DEBRIS AND CETACEANS

NINO PIERANTONIO¹ AND MARK SIMMONDS²

¹ Tethys Research Institute, Viale G. B. Gadio 2, 20121, Milano, Italy

² Humane Society International, c/o 5 Underwood St, Hoxton, London N1 7LY and School of Veterinary Sciences, University of Bristol, UK

Rationale

A large and diverse number of factors determine the volume and severity of interactions between wildlife and marine debris. Population sizes and distributions, behavioural traits, proximity of urban centres, ocean currents and weather patterns, among many other factors, can all contribute to interactions and also to the difficulty in obtaining accurate estimates of trends in debris-based impacts, including mortality rates. Nevertheless, in this context, cetacean strandings provide a unique opportunity to assess the rates, extents and volumes of interaction with marine debris. There are, however, clear imbalances in the frequency and geographical extent of detailed reports. Older accounts, in particular, lack details. As a result, apparent differences in the frequency of occurrence of some types of debris can reflect regional variation in stranded cetacean recovery and detailed necropsy techniques rather than true geographic differences in abundance of marine debris (Walker & Coe 1990). Detailed descriptions of items ingested by cetaceans have only recently become available (e.g. de Stephanis et al. 2013, Unger et al. 2016, 2017, Lusher et al. 2018).

Appropriate examination of dead bodies can be useful for detecting ingestion and for assessing entanglement, including providing specific information on the type of gear or marine debris associated with an entanglement. However, despite an increase in the number of studies in recent years, information on the interaction between cetaceans and marine litter is still poor and this is in part caused by a lack of standardised methods and protocols for monitoring both the ingestion of and the entanglement in marine litter (e.g. Deudero & Alomar 2015, Fossi et al. 2017, Provencher et al. 2017).

It is therefore essential to identify standardised procedures to collect information on debris, and to be included in the many well established necropsy protocol already existing worldwide. These procedures should be shared at all spatial scales as previously suggested within the IWC, ACCOBAMS and ASCOBANS, amongst others. Examples of standardised procedures have already been proposed for some marine species such the northern fulmar (*Fulmarus glacialis*; Franeker et al. 2011, Provencher et

al. 2017, Terepocki et al. 2017)¹⁵ and the loggerhead sea turtle (*Caretta caretta*; Campani et al. 2013, Matiddi et al. 2017). Despite the availability of many national and regional examples^{16,17,18,19}, a single unified protocol has only very recently been proposed for harbour porpoises (Franeker et al. 2018).

Taking into account

- the conclusions from the two IWC marine debris workshops (IWC 2013, 2014);
- recommendations from ASCOBANS (Marine Debris Working Group 2013);
- the OSPAR Beach Litter Programme²⁰; and
- recalling the actions to be achieved under the 2017-2019 ACCOBAMS Work Programme²¹, amongst others,

we propose that the following types of information related to marine debris, should be collected during cetacean strandings. The inclusion of information such as debris' colour, flexibility, presence of sharp edges, size, strength, density, shape/aspect ratio, will help in understanding the process of debris ingestion and associated risk. It will also help better understand the possible significance of visual cues, as reported for marine turtles (e.g. Schuyler et al. 2014, 2016), and will contribute to the identification of those processes leading to both the unintentional and intentional ingestion of debris. Furthermore, considering that some species like the Mediterranean sub-populations of fin and sperm whales have been recognised (Fossi et al. 2017) to be reliable indicators to assess trends in the amount and composition of ingested marine litter under the Marine Strategy Framework Directive (MSFD; DIRECTIVE 2008/56/EC)^{22,23}, we used some of the categories provided within the Directive itself^{24,25} as integral parts of our proposals here

Recommendations:

3. Post-mortem examinations should be conducted using a classical differential diagnostic approach, when possible, to enable:

¹⁵ https://bit.ly/2GeLu4G

¹⁶ https://bit.ly/2HUfiAL

¹⁷ https://bit.ly/2G3ImX2

¹⁸ https://bit.ly/2pyNRpx

¹⁹ https://bit.ly/2GiiNDW

²⁰ https://bit.ly/2pmw7yd

²¹ https://bit.ly/2pxM57M

²² DIRECTIVE 2008/56/EC OF THE EUROPEAN PARLIAMENT AND OF THE COUNCIL. 17 June 2008. Establishing a framework for community action in the field of marine environmental policy (Marine Strategy Framework Directive); <u>http://eur-lex.europa.eu/legal-content/EN/TXT/PDF/?uri=CELEX:32008L0056&from=EN</u> We
²³ We specifically refer to the MSFD Descriptor 10, Criteria 10.2 and Indicator (iv) "Trends in the amount and composition of litter ingested by marine animals"

²⁴ Marine Litter Technical Recommendations for the Implementation of MSFD Requirements; <u>https://bit.ly/2INFVsb</u>

²⁵ Guidance on Monitoring of Marine Litter in European Seas; <u>https://bit.ly/2pE9GTU</u>

- The detection of trauma, chemical exposure and other sequelae related to exposure; and
- b. The analysis of their roles in contributing to morbidity and mortality in the context of other potential causes, such as infectious or non - infectious disease, nutrition, and other possible aetiologies.
- 4. In situations when a full differential diagnostic approach is not possible, efforts to document the presence of marine debris, both ingested and entangled, should still be put into place. These efforts should focus on both macrodebris and microdebris and should include the following components:
 - a. Standard cetacean necropsy protocols should be followed (e.g. McLellan et al. 2004, Pugliares et al. 2007, Moore & Barco 2013);
 - b. Gross necropsy examination and report: description, sketches, images, measurements, collection and preservation of entanglement/debris, and affected body part(s);
 - c. The entire gastrointestinal tract should be opened and examined, and debris should be characterised by:
 - vii. Material (if plastic, polymer type e.g. polyethylene, polypropylene, polystyrene, polyamide (nylon), polyester, acrylic, polyoximethylene, polyvinyl, polyvinylchloride, poly methylacrylate, polyethylene terephthalate, alkyd, polyurethane).
 - viii. Size (please refer to the definition of micro-, meso- and macrodebris): the size of each item should be recorded.
 - ix. Colour (e.g. transparent, crystalline, white, clear-white, cream, red, orange, blue, opaque, black, grey, brown, green, pink, tan, yellow)
 - Shape (e.g. for pellets: cylindrical, disks, flat, ovoid, spheroids; for fragments: rounded, sub-rounded, sub-angular, angular; for general- irregular, elongated, degraded, rough, and broken edges)
 - xi. Mass
 - xii. Volume
 - d. All evidence should be identified as to source using established techniques (Browne et al. 2010, 2015b, a) as practical and in collaboration with the relevant industries, to maximize the integration of data into these industries, such as plastics and fishing.
 - e. Further analyses such as histopathology, imaging, analytical chemistry, blood test and organ function tests, should be undertaken to document the presence of and type of debris as well as possible impacts.

f. Criteria for the assignation of degree of confidence of findings (e.g. quality of data) of entanglement or ingestion contributing to or causing morbidity and mortality should be used (Moore et al. 2013).

In relation specifically to item 2c of the above list, we propose a standard list of litter items to be used as a basis for preparing protocols and for collecting information during post-mortem examinations. The use of standard lists and definitions of items will enable the comparison of results between regions and environmental compartments. If the list is detailed enough it will be possible, to a certain degree, to infer about potential or/and most likely sources (e.g. fisheries, shipping) and type of item (e.g. packaging, user item). This is a crucial step to identify key priorities to tackle, design a programme of measures and support the monitoring of their effectiveness. We suggest the use of the list as proposed in the Guidance on Monitoring of Marine Litter in European Seas²⁶; the choice is based on the fact that this list has been built on the categories of items used in a series of other established programmes such as:

- For beach litter: UNEP, OSPAR, MCS, Slovenia, ICC.
- For floating litter: HELMEPA, NOAA, ECOOCEAN and Hinojosa/Thiel (2009).
- For seabed litter: OSPAR/ICES list (IBTS) and HELMEPA.
- For micro litter: CEFAS.
- For ingested litter: Monitoring programme of Fulmars (ingestion), used in the North Sea.

(Please refer to Table S1 in ANNEX I for a detailed list of items with a series of parameters.)

Accordingly, the list includes:

- "General Code" a unique alphanumeric code
- "General Name" a short description of the item
- "Materials" (main) materials that the items are made of. Each material has more items, but each item is associated with only one material.

Further levels of information can be added, which could improve the value of the data especially with regard to the identification of sources or the assessment of harm for example:

- "Source" if identifiable.
- "Pathway General use of the item" provides information on the activities in which items are most probably used and possible pathways of entry into the marine environment.
 "Source groupings" - sensible groupings of items, which will give the sum of items from a given source etc. (e.g. smoking related).

²⁶ https://bit.ly/2pE9GTU

The final list consists of a set of over 200 items. It includes a list of core items – which occur in all regions (e.g. cigarette ends, plastic bottles) and regionally specific items (e.g. octopus pots), which only occur in some sub-regions.

It will not always be practical to use such a long list of items, especially in conjunction with the further details on colour, size, etc. Many items do not occur regularly in a particular region; however, a considerable number of items will be common to all regions. It is suggested that each group collecting data on stranded animals, should create a basic list using those core items that occur more often in their analyses while keeping the general item codes unchanged. This will allow data to be easily comparable across different geographical scales once all the collated information is gathered in a unified single database.

We have focused here on marine debris. However, many cetacean entanglements occur in fishing gears and other fishery related items and tools. If the gear is not active at the point of entanglement then it might be deemed to be marine debris. Identification of fishing gear is a major topic in its own right and we do not cover it here. For further information we suggest to consider the information and the discussion provided in specific programmes such as the NOAA Marine Debris Programme²⁷ and similar initiatives^{28,29}.

References

Browne MA, Chapman MG, Thompson RC, Amaral Zettler LA, Jambeck J, Mallos NJ (2015a) Spatial and temporal patterns of stranded intertidal marine debris: is there a picture of global change? *Environmental science & technology* 49: 7082–7094.

Browne MA, Galloway TS, Thompson RC (2010) Spatial patterns of plastic debris along Estuarine shorelines. *Environmental Science & Technology* 44: 3404–3409.

Browne MA, Underwood AJ, Chapman MG, Williams R, Thompson RC, van Franeker JA (2015b) Linking effects of anthropogenic debris to ecological impacts. *Proceedings. Biological Sciences* 282: 20142929.

Campani T, Baini M, Giannetti M, Cancelli F, Mancusi C, Serena F, Marsili L, Casini S, Fossi MC (2013) Presence of plastic debris in loggerhead turtle stranded along the Tuscany coasts of the Pelagos Sanctuary for Mediterranean Marine Mammals (Italy). *Marine Pollution Bulletin* 74: 225–230.

Deudero S, Alomar C (2015) Mediterranean marine biodiversity under threat: reviewing influence of marine litter on species. *Marine Pollution Bulletin* 98: 58–68.

²⁷ www.marinedebris.noaa.gov

²⁸ www.greateratlantic.fisheries.noaa.gov

²⁹ Abandoned, lost or otherwise discarded gillnets and trammel nets; <u>http://www.fao.org/3/a-i5051e.pdf</u>

Fossi MC, Pedà C, Compa M, Tsangaris C, Alomar C, Claro F et al. (2017) Bioindicators for monitoring marine litter ingestion and its impacts on Mediterranean biodiversity. *Environmental Pollution*.

Franeker JA van, Blaize C, Danielsen J, Fairclough K, Gollan J, Guse N et al. (2011) Monitoring plastic ingestion by the northern fulmar Fulmarus glacialis in the North Sea. *Environmental Pollution* 159: 2609–2615.

Franeker JA van, Rebolledo ELB, Hesse E, IJsseldijk LL, Kühn S, Leopold M, Mielke L (2018) Plastic ingestion by harbour porpoises *Phocoena phocoena* in the Netherlands: Establishing a standardised method. *Ambio* 47: 387–397.

IWC (2013) *Report of the 2013 IWC Scientific Committee workshop on Marine Debris*. Woods Hole Oceanographic Institution (WHOI), Woods Hole, Massachuset, US.

IWC (2014) Report of the IWC Workshop on Mitigation and Management of the Threats Posed by Marine Debris to Cetaceans. Honululu, Hawaii.

Lusher AL, Hernandez-Milian G, Berrow S, Rogan E, O'Connor I (2018) Incidence of marine debris in cetaceans stranded and bycaught in Ireland: Recent findings and a review of historical knowledge. *Environmental Pollution* 232: 467–476.

Marine Debris Working Group (2013) *Report of the Marine Debris Working Group*. ASCOBANS, Warsaw, Poland.

Matiddi M, Hochsheid S, Camedda A, Baini M, Cocumelli C, Serena F et al. (2017) Loggerhead sea turtles (Caretta caretta): A target species for monitoring litter ingested by marine organisms in the Mediterranean Sea. *Environmental Pollution* 230: 199–209.

McLellan W, Rommel S, Moore M, Pabst DA (2004) RIGHT WHALE NECROPSY PROTOCOL. : 54.

Moore MJ, Barco SG (2013) Handbook for Recognizing, Evaluating, and Documenting Human Interaction in Stranded Cetaceans and Pinnipeds. U. S. Department of Commerce.

Moore MJ, der Hoop J van, Barco SG, Costidis AM, Gulland FM, Jepson PD, Moore KT, Raverty S, McLellan WA (2013) Criteria and case definitions for serious injury and death of pinnipeds and cetaceans caused by anthropogenic trauma. *Dis. Aquat. Org.* 103: 229–264.

Provencher JF, Bond AL, Avery-Gomm S, Borrelle SB, Rebolledo ELB, Hammer S et al. (2017) Quantifying ingested debris in marine megafauna: a review and recommendations for standardization. *Analytical Methods* 9: 1454–1469.

Pugliares KR, Bogomolni AL, Touhey KM, Herzig SM, Harry CT, Moore MJ (2007) *Marine mammal necropsy : an introductory guide for stranding responders and field biologists*. Woods Hole Oceanographic Institution.

Schuyler QA, Wilcox C, Townsend K, Hardesty BD, Marshall NJ (2014) Mistaken identity? Visual similarities of marine debris to natural prey items of sea turtles. *BMC ecology* 14: 14.

Schuyler QA, Wilcox C, Townsend KA, Wedemeyer-Strombel KR, Balazs G, van Sebille E, Hardesty BD (2016) Risk analysis reveals global hotspots for marine debris ingestion by sea turtles. *Global Change Biology* 22: 567–576.

de Stephanis R, Giménez J, Carpinelli E, Gutierrez-Exposito C, Cañadas A (2013) As main meal for sperm whales: plastics debris. *Mar. Pollut. Bull.* 69: 206–214.

Terepocki AK, Brush AT, Kleine LU, Shugart GW, Hodum P (2017) Size and dynamics of microplastic in gastrointestinal tracts of Northern Fulmars (Fulmarus glacialis) and Sooty Shearwaters (Ardenna grisea). *Marine Pollution Bulletin* 116: 143–150.

Unger B, Herr H, Benke H, Böhmert M, Burkhardt-Holm P, Dähne M et al. (2017) Marine debris in harbour porpoises and seals from German waters. *Marine Environmental Research* 130: 77–84.

Unger B, Rebolledo ELB, Deaville R, Gröne A, IJsseldijk LL, Leopold MF et al. (2016) Large amounts of marine debris found in sperm whales stranded along the North Sea coast in early 2016. *Marine Pollution Bulletin* 112: 134–141.

Walker WA, Coe JM (1990) Survey of marine debris ingestion by odontocete cetaceans. In: Shomura R, Godfrey M (eds) *Proceedings of the Second International Conference on Marine Debris*, NOAA Tech. Memo. NMFS, NOAA-TM-NMFS-SWFSC-154, 757–774. Honululu, Hawaii.

		_	ble S1. List of categories of fit				-	50		
TSG_ML General- Code	OSPAR- Code	UNEP- Code	General Name	Level 1 - Materials	Core	Beach	Seafloor	Floating	Biota	Micro
G1	1	PL05	4/6-pack yokes, six-pack rings	Artificial polymer materials	x	x				
G2		PL07	Bags	Artificial polymer materials	x		x	x		
G3	2	PL07	Shopping Bags incl. pieces	Artificial polymer materials		x				
G4	3	PL07	Small plastic bags, <i>e.g.</i> freezer bags incl. pieces	Artificial polymer materials		x				
G5	112		Plastic bag collective role; what remains from rip-off plastic bags	Artificial polymer materials		x				
G6	4	PL02	Bottles	Artificial polymer materials	x		x	x		
G7	4	PL02	Drink bottles <=0.51	Artificial polymer materials		x				
G8	4	PL02	Drink bottles >0.5l	Artificial polymer materials		x				
G9	5	PL02	Cleaner bottles & containers	Artificial polymer materials	x	x				
G10	6	PL06	Food containers incl. fast food containers	Artificial polymer materials	x	x	x			
G11	7	PL02	Beach use related cosmetic bottles and containers, <i>e.g.</i> Sunblocks	Artificial polymer materials		x				
G12	7	PL02	Other cosmetics bottles & containers	Artificial polymer materials	x	x				
G13	12	PL02	Other bottles & containers (drums)	Artificial polymer materials	x	x				
G14	8		Engine oil bottles & containers <50 cm	Artificial polymer materials		x				
G15	9	PL03	Engine oil bottles & containers >50 cm	Artificial polymer materials		x				
G16	10	PL03	Jerry cans (square plastic containers with handle)	Artificial polymer materials		x				
G17	11		Injection gun containers	Artificial polymer materials		x				
G18	13	PL13	Crates and containers / baskets	Artificial polymer materials		x	x	x		
G19	14		Car parts	Artificial polymer materials		x				
G20		PL01	Plastic caps and lids	Artificial polymer materials			x			
G21	15	PL01	Plastic caps/lids drinks	Artificial polymer materials		x				
G22	15	PL01	Plastic caps/lids chemicals, detergents (non-food)	Artificial polymer materials	x	x				
G23	15	PL01	Plastic caps/lids unidentified	Artificial polymer materials		x				
G24	15	PL01	Plastic rings from bottle caps/lids	Artificial polymer materials		x				
G25			Tobacco pouches / plastic cigarette box packaging	Artificial polymer materials		x				
G26	16	PL10	Cigarette lighters	Artificial polymer materials	x	x				
G27	64	PL11	Cigarette butts and filters	Artificial polymer materials		x	x			
G28	17		Pens and pen lids	Artificial polymer materials		x				
G29	18		Combs/hair brushes/sunglasses	Artificial polymer materials		x				
G30	19		Crisps packets/sweets wrappers	Artificial polymer materials		x				

ANNEX I – Table S1. List of categories of litter items

TSG_ML General- Code	OSPAR- Code	UNEP- Code	General Name	Level 1 - Materials	Core	Beach	Seafloor	Floating	Biota	Micro
G31	19		Lolly sticks	Artificial polymer materials		x				
G32	20	PL08	Toys and party poppers	Artificial polymer materials	x	x				
G33	21	PL06	Cups and cup lids	Artificial polymer materials	x	x				
G34	22	PL04	Cutlery and trays	Artificial polymer materials		x				
G35	22	PL04	Straws and stirrers	Artificial polymer materials		x				
G36	23		Fertiliser/animal feed bags	Artificial polymer materials		x				
G37	24	PL15	Mesh vegetable bags	Artificial polymer materials		x				
G38			Cover / packaging	Artificial polymer materials				x		
G39		PL09	Gloves	Artificial polymer materials			x	x		
G40	25	PL09	Gloves (washing up)	Artificial polymer materials	x	x				
G41	113	RB03	Gloves (industrial/professional rubber gloves)	Artificial polymer materials	x	x				
G42	26	PL17	Crab/lobster pots and tops	Artificial polymer materials		x				
G43	114		Tags (fishing and industry)	Artificial polymer materials		x				
G44	27	PL17	Octopus pots	Artificial polymer materials		x				
G45	28	PL15	Mussels nets, Oyster nets	Artificial polymer materials		x				
G46	29		Oyster trays (round from oyster cultures)	Artificial polymer materials		x				
G47	30		Plastic sheeting from mussel culture (Tahitians)	Artificial polymer materials		x				
G48			Synthetic rope	Artificial polymer materials			x	x		
G49	31	PL19	Rope (diameter more than 1cm)	Artificial polymer materials	x	x				
G50	32	PL19	String and cord (diameter less than 1cm)	Artificial polymer materials	x	x				
G51		PL20	Fishing net	Artificial polymer materials			x	x		
G52		PL20	Nets and pieces of net	Artificial polymer materials	x	x				
G53	115	PL20	Nets and pieces of net < 50 cm	Artificial polymer materials		x				
G54	116	PL20	Nets and pieces of net > 50 cm	Artificial polymer materials		x				
G55		PL18	Fishing line (entangled)	Artificial polymer materials			x			
G56	33	PL20	Tangled nets/cord	Artificial polymer materials		x				
G57	34	PL17	Fish boxes - plastic	Artificial polymer materials		x		x		
G58	34	PL17	Fish boxes - expanded polystyrene	Artificial polymer materials		x		x		
G59	35	PL18	Fishing line/monofilament (angling)	Artificial polymer materials	x	x	x			
G60	36	PL17	Light sticks (tubes with fluid) incl. packaging	Artificial polymer materials		x				
G61			Other fishing related	Artificial polymer materials			x			
G62	37	PL14	Floats for fishing nets	Artificial polymer materials	x	x				
G63	37	PL14	Buoys	Artificial polymer materials		x		x		

TSG_ML General- Code	OSPAR- Code	UNEP- Code	General Name	Level 1 - Materials	Core	Beach	Seafloor	Floating	Biota	Micro
G64			Fenders	Artificial polymer materials		x				
G65	38	PL03	Buckets	Artificial polymer materials		x				
G66	39	PL21	Strapping bands	Artificial polymer materials	x	х	х			
G67	40	PL16	Sheets, industrial packaging, plastic sheeting	Artificial polymer materials		x	x	x		
G68	41	PL22	Fibre glass/fragments	Artificial polymer materials		x				
G69	42		Hard hats/Helmets	Artificial polymer materials		x				
G70	43		Shotgun cartridges	Artificial polymer materials		x				
G71	44	CL01	Shoes/sandals	Artificial polymer materials		x				
G72			Traffic cones	Artificial polymer materials		x				
G73	45	FP01	Foam sponge	Artificial polymer materials		x				
G74			Foam packaging/insulation/polyurethane	Artificial polymer materials				x		
G75	117		Plastic/polystyrene pieces 0 - 2.5 cm	Artificial polymer materials		x				
G76	46		Plastic/polystyrene pieces 2.5 cm > < 50cm	Artificial polymer materials		x				
G77	47		Plastic/polystyrene pieces > 50 cm	Artificial polymer materials		x				
G78			Plastic pieces 0 - 2.5 cm	Artificial polymer materials		x				
G79			Plastic pieces 2.5 cm > < 50cm	Artificial polymer materials		x		x		
G80			Plastic pieces > 50 cm	Artificial polymer materials		x		x		
G81			Polystyrene pieces 0 - 2.5 cm	Artificial polymer materials		x				
G82			Polystyrene pieces 2.5 cm > < 50cm	Artificial polymer materials		x		х		
G83			Polystyrene pieces > 50 cm	Artificial polymer materials		x		x		
G84			CD, CD-box	Artificial polymer materials		x				
G85			Salt packaging	Artificial polymer materials		x				
G86			Fin trees (from fins for scuba diving)	Artificial polymer materials		х				
G87			Masking tape	Artificial polymer materials		x				
G88			Telephone (incl. parts)	Artificial polymer materials		x				
G89			Plastic construction waste	Artificial polymer materials		х				
G90			Plastic flower pots	Artificial polymer materials		x				
G91			Biomass holder from sewage treatment plants	Artificial polymer materials		x				
G92			Bait containers/packaging	Artificial polymer materials		x				
G93			Cable ties	Artificial polymer materials		x	x			
G94			Table cloth	Artificial polymer materials				x		
G95	98	ОТ02	Cotton bud sticks	Artificial polymer materials	x	x	x			
G96	99	ОТ02	Sanitary towels/panty liners/backing strips	Artificial polymer materials		x	x			

TSG_ML General- Code	OSPAR- Code	UNEP- Code	General Name	Level 1 - Materials	Core	Beach	Seafloor	Floating	Biota	Micro
G97	101	ОТ02	Toilet fresheners	Artificial polymer materials		x				
G98		ОТ02	Diapers/nappies	Artificial polymer materials		x	x			
G99	104	PL12	Syringes/needles	Artificial polymer materials		x	x			
G100	103		Medical/Pharmaceuticals containers/tubes	Artificial polymer materials		x				
G101	121		Dog faeces bag	Artificial polymer materials	x	x				
G102		RB02	Flip-flops	Artificial polymer materials		x				
G103			Plastic fragments rounded <5mm	Artificial polymer materials						x
G104			Plastic fragments subrounded <5mm	Artificial polymer materials						x
G105			Plastic fragments subangular <5mm	Artificial polymer materials						x
G106			Plastic fragments angular <5mm	Artificial polymer materials						x
G107			cylindrical pellets <5mm	Artificial polymer materials						x
G108			disks pellets <5mm	Artificial polymer materials						x
G109			flat pellets <5mm	Artificial polymer materials						x
G110			ovoid pellets <5mm	Artificial polymer materials						x
G111			spheruloids pellets <5mm	Artificial polymer materials						x
G112		PL23	Industrial pellets	Artificial polymer materials	x				x	
G113			Filament <5mm	Artificial polymer materials						x
G114			Films <5mm	Artificial polymer materials						x
G115			Foamed plastic <5mm	Artificial polymer materials						x
G116			Granules <5mm	Artificial polymer materials						x
G117			Styrofoam <5mm	Artificial polymer materials						x
G118			Small industrial spheres (<5mm)	Artificial polymer materials					x	
G119			Sheet like user plastic (>1mm)	Artificial polymer materials					x	
G120			Threadlike user plastic (>1mm)	Artificial polymer materials					x	
G121			Foamed user plastic (>1mm)	Artificial polymer materials					x	
G122			Plastic fragments (>1mm)	Artificial polymer materials					x	
G123			Polyurethane granules <5mm	Artificial polymer materials				x		
G124	48	PL24	Other plastic/polystyrene items (identifiable)	Artificial polymer materials		x	x	x		
G125	49	RB01	Balloons and balloon sticks	Rubber	x	x	x	x		
G126		RB01	Balls	Rubber		x		x		
G127	50		Rubber boots	Rubber		x	x	x		
G128	52	RB04	Tyres and belts	Rubber	x	x	x	x		
G129		RB05	Inner-tubes and rubber sheet	Rubber		x				
G130			Wheels	Rubber	x	x				
G131		RB06	Rubber bands (small, for	Rubber		x				

TSG_ML General- Code	OSPAR- Code	UNEP- Code	General Name	Level 1 - Materials	Core	Beach	Seafloor	Floating	Biota	Micro
			kitchen/household/post use)							
G132			Bobbins (fishing)	Rubber		x	x			
G133	97	RB07	Condoms (incl. packaging)	Rubber		x	x			
G134	53	RB08	Other rubber pieces	Rubber		x	x	x		
G135		CL01	Clothing (clothes, shoes)	Cloth/textile				x		
G136		CL01	Shoes	Cloth/textile			x			
G137	54	CL01	Clothing / rags (clothing, hats, towels)	Cloth/textile	x	x	x			
G138	57	CL01	Shoes and sandals (<i>e.g.</i> Leather, cloth)	Cloth/textile		x				
G139		CL02	Backpacks & bags	Cloth/textile		x				
G140	56	CL03	Sacking (hessian)	Cloth/textile		x				
G141	55	CL05	Carpet & Furnishing	Cloth/textile		x	x	x		
G142		CL04	Rope, string and nets	Cloth/textile		x	x	x		
G143		CL03	Sails, canvas	Cloth/textile		x		x		
G144	100	OT02	Tampons and tampon applicators	Cloth/textile	x	x				
G145	59	CL06	Other textiles (incl. rags)	Cloth/textile		x	x	x		
G146			Paper/Cardboard	Paper/Cardboard			х			
G147	60		Paper bags	Paper/Cardboard		x				
G148	61	PC02	Cardboard (boxes & fragments)	Paper/Cardboard	x	x	x	x		
G149		PC03	Paper packaging	Paper/Cardboard				x		
G150	118	PC03	Cartons/Tetrapack Milk	Paper/Cardboard	x	x				
G151	62	PC03	Cartons/Tetrapack (others)	Paper/Cardboard	x	x				
G152	63	PC03	Cigarette packets	Paper/Cardboard		x				
G153	65	PC03	Cups, food trays, food wrappers, drink containers	Paper/Cardboard	x	x				
G154	66	PC01	Newspapers & magazines	Paper/Cardboard		x		x		
G155		PC04	Tubes for fireworks	Paper/Cardboard		x				
G156			Paper fragments	Paper/Cardboard		x				
G157			Paper	Paper/Cardboard					x	
G158	67	PC05	Other paper items	Paper/Cardboard		x	x	x		
G159	68	WD01	Corks	Processed/worked wood		x				
G160	69	WD04	Pallets	Processed/worked wood	x	x	x	x		
G161	69	WD04	Processed timber	Processed/worked wood		x				
G162	70	WD04	Crates	Processed/worked wood	x	x		x		
G163	71	WD02	Crab/lobster pots	Processed/worked wood		x				
G164	119		Fish boxes	Processed/worked wood	x	x				
G165	72	WD03	Ice-cream sticks, chip forks, chopsticks, toothpicks	Processed/worked wood	x	x				

TSG_ML General- Code	OSPAR- Code	UNEP- Code	General Name	Level 1 - Materials	Core	Beach	Seafloor	Floating	Biota	Micro
G166	73		Paint brushes	Processed/worked wood		x				
G167		WD05	Matches & fireworks	Processed/worked wood		x				
G168			Wood boards	Processed/worked wood				x		
G169			Beams / Dunnage	Processed/worked wood				x		
G170			Wood (processed)	Processed/worked wood			x			
G171	74	WD06	Other wood < 50 cm	Processed/worked wood		x				
G172	75	WD06	Other wood > 50 cm	Processed/worked wood		x				
G173		WD06	Other (specify)	Processed/worked wood	x		x	x		
G174	76		Aerosol/Spray cans industry	Metal	x	x				
G175	78	ME03	Cans (beverage)	Metal	x	x	x	x		
G176	82	ME04	Cans (food)	Metal	x	x	x			
G177	81	ME06	Foil wrappers, aluminium foil	Metal		x				
G178	77	ME02	Bottle caps, lids & pull tabs	Metal	x	x				
G179	120		Disposable BBQ's	Metal		x				
G180	79	ME10	Appliances (refrigerators, washers, etc.)	Metal		x	x			
G181		ME01	Tableware (plates, cups & cutlery)	Metal		x				
G182	80	ME07	Fishing related (weights, sinkers, lures, hooks)	Metal		x	x	x		
G183		ME07	Fish hook remains	Metal					x	
G184	87	ME07	Lobster/crab pots	Metal	x	x				
G185			Middle size containers	Metal			x			
G186	83	ME10	Industrial scrap	Metal		x				
G187	84	ME05	Drums, <i>e.g.</i> oil	Metal		x	x			
G188		ME04	Other cans (< 4 L)	Metal		x				
G189		ME05	Gas bottles, drums & buckets (> 4 L)	Metal		x				
G190	86	ME05	Paint tins	Metal		х				
G191	88	ME09	Wire, wire mesh, barbed wire	Metal		х		х		
G192		ME05	Barrels	Metal				x		
G193			Car parts / batteries	Metal		x	x			
G194			Cables	Metal		х	x			
G195		OT04	Household Batteries	Metal		x				
G196			Large metallic objects	Metal			x			
G197			Other (metal)	Metal			x	x		
G198	89	ME10	Other metal pieces < 50 cm	Metal		x				
G199	90	ME10	Other metal pieces > 50 cm	Metal		x				
G200	91	GC02	Bottles incl. pieces	Glass/ceramics	x	x	x			
G201		GC02	Jars incl. pieces	Glass/ceramics		x	x			

TSG_ML General- Code	OSPAR- Code	UNEP- Code	General Name	Level 1 - Materials	Core	Beach	Seafloor	Floating	Biota	Micro
G202	92	GC04	Light bulbs	Glass/ceramics	x	x				
G203		GC03	Tableware (plates & cups)	Glass/ceramics		х				
G204	94	GC01	Construction material (brick, cement, pipes)	Glass/ceramics		x				
G205	92	GC05	Fluorescent light tubes	Glass/ceramics	x	x				
G206		GC06	Glass buoys	Glass/ceramics		x				
G207	95		Octopus pots	Glass/ceramics		x				
G208		GC07	Glass or ceramic fragments >2.5cm	Glass/ceramics		x	x			
G209			Large glass objects (specify)	Glass/ceramics			х			
G210	96	GC08	Other glass items	Glass/ceramics	x	x	x			
G211	105	OT05	Other medical items (swabs, bandaging, adhesive plaster etc.)	unidentified		x				
G212			Slack / Coal						x	
G213	181, 109, 110	OT01	Paraffin/Wax	Chemicals		x			x	
G214			Oil/Tar	Chemicals					x	
G215			Food waste (galley waste)	Food waste					x	
G216			various rubbish (worked wood, metal parts)	undefined					x	
G217			Other (glass, metal, tar) <5mm	unidentified						x

ANNEX V – SURVEY OF THE NATIONAL STRANDING NETWORKS

A progress report on relevant information regarding stranding data in ACCOBAMS Parties

Introduction

During the Sixth Meeting of the Parties to ACCOBAMS (Monaco, 22-25 November 2016), Parties requested the ACCOBAMS Scientific Committee to approach the ECS, IWC and ASCOBANS in order to develop a <u>common operational</u> <u>stranding³⁰ protocol</u> taking into account the proposed common definitions, the common data collection and the common necropsy protocol annexed to the Resolution 6.22. In addition, cetaceans are known to be affected by marine litter through ingestion and entanglement in fishing nets.

In this context a scientific exchange on cetaceans stranding issues was organised, as a dedicated workshop, covering also marine litters, at the European Cetaceans Society Conference held on 6th April 2018 in La Spezia (Italy). In this context, and as you may understand, efficient discussions could only be based on updated information from the riparian States.

Therefore, in order to draft recommendations, the ACCOBAMS Secretariat launched through the national focal points a questionnaire and a template "Stranding Network Organisation".

The aim of these two documents was to update relevant information from those already collected from some Countries in 2014 (but which was focused on life strandings):

- Evaluation of the regional coverage and the obstacles to the creating of new networks;
- Analysis of data contained in each datasheet used in the field, to determine if they contain information regarding any evident sign of human interaction and more particularly regarding marine litters;
- Description of national stranding networks in the ACCOBAMS Area

18 Countries (including 13 regional entities in Italy and Spain) answered to the questionnaire listing 102 entities involved in the national stranding networks (tab1). Unfortunately, none of the countries answered to the question "if you don't have a stranding network, why? "

Some of the information were collected from previous reports as the countries didn't answered or were in a process of restructuring their network.

The description of the involvement of each entities shows 25 which have a role in national coordination and give some precise information on the main others topics they are tackling, like biological analysis, reporting, necropsies, ... (Fig 1).

Most of the Countries have a well-documented on the field data collecting tool or a simple list of items to be observed.

From the questionnaire, some information could be collected on specific topics like necropsies, tissues banks, release and rehabilitation centre and the attention on marine debris during necropsies.

In some countries, the national coordinators implement a lot of missions but in others functions were dispatches in several specialised entities in a more "mature" networking system (Fig 2).

In the description of the "strong and weak topics", as quoted by the countries, it is clears that several countries are willing to go further in the analyse of data collected in particular related to the cause of the death and better use

³⁰ The term "stranded cetacean" is expanded to include animals, dead or alive found floating or swimming, respectively, in shallow waters, in the latter case, showing clear signs of physiological dysfunction.

of the sampling for further studies. This was also reflected in the assistance or support expected from the ACCOBAMS permanent Secretariat.

The relation to MEDACES was quite the less documented point from the answers. No one comments with the use of MEDACES data.

Follow up from the survey:

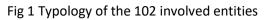
This follow up should be completed with the conclusions of the common ACCOBAMS/ASCOBANS/ECS workshop held on the April the 6th in La Spezia.

- On the field, it is clear that the well documented resolution ACCOBAMS 6.22 should be completed by a proposition of field datasheet for some countries able also to facilitate communications through the existing national data banks.
- This datasheet could be completed by some items related to marine debris.
- A web access dynamic register of the involved entities could be drafted including the availability for exchange and cooperation.
- Capacity building is needed in some several for samplings, necropsies and exchange with tissues banks.

Figures and tables

Tab 1 some networks descriptors

				Number	on entities	involved in	
	Total entities involved	Field datasheet	Debris o-bservation in necropsies	Necropsies	Tissues Bank	Release and rehabilitation	Data transmission to Medaces
Albania							
Algeria	8	Y	N			1	Y
Bulgaria	6	N	N			2	Y
Croatia	11	Y	Y	1	1		N
Cyprus	3	N	N	2		2	
Egypt		Y					
France	2	Y	Y	1	1		Y
Georgia							
Greece							
Italy	5						
Lebanon	3	Y	N	2	2		Ν
Libya	3	Y	N	3			Ν
Malta							
Morocco	1	Y	Y		1	1	N
Monaco	3						
Montenegro							
Portugal	4				1	1	N
Romania	9	Y	Y	3		2	Y
Slovenia	4			1			Y
Spain	17	Y	Y	8	5	4	Y
Syria							
Tunisia	4	Ν	Y		3	1	N
Turkey	3	Y	Y	3	1	1	Ν
Ukraine	16	Y	Y	1	2	3	Ν



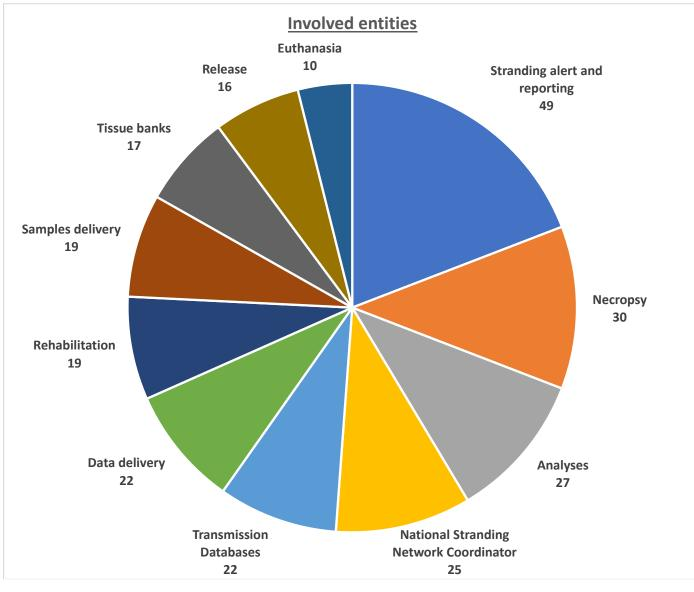
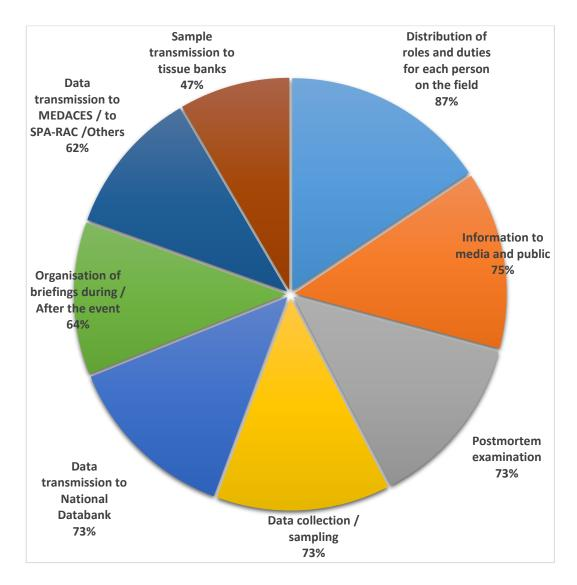


Fig 2. Coordinator functions



Tab 2 Weak points of the national networks organisations (obviously some of these topics are interrelated)

Logistic on the spot	75%
Tissues samples and tissues bank	62%
National organization / operative protocol	58%
Establishment of roles and duties for each	
person in the network	53%
Data transmission to MEDACES	50%
Post-mortem examination	40%
Public awareness / information	50%
Alert system	45%
Data collection / sampling	21%
Data transmission to National Databank	28%

Power point presentation of the results of the ACCOBAMS stranding networks survey - March/April 2018





за да разработват системите за събиране на данни върху наблюдения, случайни улови, засядания на сущата, епизоотии и други явления, свързани с китоподобните;

développer les systèmes de collecte de données sur les observations, les prises accidentelles, les **échouages**, les épizooties et autres phénomènes relatifs aux Cétacés:

accid Cétae αναπτύζουν συστήματα για την συλλογή δεδομένων που αφορούν παρατηρήσεις.

develop the systems for collecting data on observations, incidental catches,

strandings, epizootics and other phenomena related to cetaceans;

τυχαίες συλλήψεις, εκβραζόμενα ζώα, επιδημίες και άλλα φαινόμενα που σχετίζονται με τα κητώδη,

развитии систем сбора данных по наблюдениям, приловам, выбросам на побережье, эпизоотиям и другим явлениям, относящимся к китообразным;

sviluppare i sistemi di raccolta di dati sulle osservazioni, le catture accidentali, gli arenamenti, le epizoozie ed altri fenomeni relativi ai Cetacei;

razradi sustava prikupljanja podataka o promatranju, slučajnom ulovu, nasukavanju, epizootici i drugim pojavama vezanima uz kitove;

desarrollar los sistemas de recopilación de información sobre observaciones, capturas incidentales, **varamientos**, epizootias y otros fenómenos relacionados con los cetáceos;

ACCOBAMS' stranding networks

- An evaluation of the management of the stranding data base MEDACES was done in for the last Meeting of the Parties (MOP6 – November 2016).
- the Contracting Parties, recommends to assess how we can improve the coverage and the efficiency of the ACCOBAMS area's stranding networks.

At the time of this Meeting of the Parties, From the 27 ACCOBAMS Riparian States, 21 had once recorded data in MEDACES, but only 10 were regular data providers and 17 countries somehow had stranding networks or rescue centers :

- Algeria
- Bulgaria
- Croatia
- Cyprus
- France
- Georgia
- Greece
- Israel
- Italy

- Monaco
- Morocco
- Portugal
- Romania
- Slovenia
- Spain
- Tunisia
- Ukraine

ACCOBAMS MOP6 RECOMENDATIONS

From the Parties:

The budgetary contribution from ACCOBAMS to MEDACES is maintained for the next triennium in coordination with the RAC/SPA.

From the ACCOBAMS focal points:

- An evaluation of the real efficiency of their stranding network; This report
 The transfer of data from their active. The transfer of data from their national stranding database to MEDACES;
- To raise the awareness of their scientific communities toward MEDACES;
- An identification of a MEDACES national coordinator in capacity to transmit directly data to the databank.

ACCOBAMS MOP6 RECOMENDATIONS

From the ACCOBAMS Secretariat in close relation with RAC/SPA:

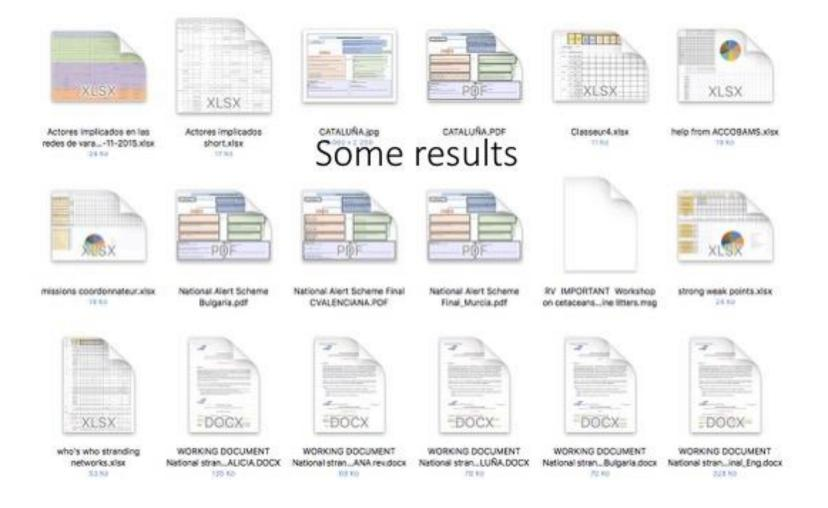
- A portal to access to MEDACES from the ACCOBAMS web-site;
- An awareness action on MEDACES utility; progress
- A revisit of the relations with RAC/SPA on MEDACES and the establishment of a trilateral MoU ACCOBAMS-RAC/SPA-MEDACES (or Spanish Ministry of progress Environment) formalizing the three years commitment;
 An analysis of the potential or the complementarity of the potential or the potential or the complementarity of the potential or the potential
- An analysis of the potential or the complementarity of other regional or worldwide network/databanks/reporting system (like GROMS, OBIS/SEAMAP, IWC, GBIF, UNEP/WCMC ...);

ACCOBAMS MOP6 RECOMENDATIONS

From MEDACES:

- A revision of the deontological code related to the inclusion of a requirement to a feedback from the users of data when publishing, through the acknowledgment of the data providers and explicit quotation in the publication;
- The implementation of a follow-up mechanism of the interrogation of the databank by, inter alia, a counter or a registration of internet access to the databank, ...
- The inclusion, in the MEDACES reports, of the relations between the MEDACES team and the scientific communities;
- An assessment of the possibility of increasing the interactivity of the database as GIS formats and linking with NETCOBAMS;
- An updating of the available in line documentation.

ACCOBAMS' stranding networks institutionnal survey



- 1- Existence of a national network for cetacean stranding monitoring?
- If yes, please specify year of establishment: Oisapointing
- ٠
- If no, please indicate the reasons:

No Country without monitoring network have answered

Building an who's who in the strandings networks

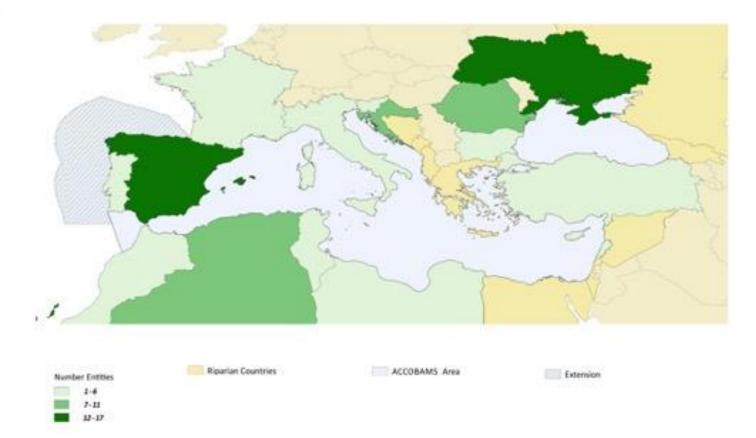
2- You are invited to fill the attached document on "Stranding Network Organisation" and to provide below additional information on relevant entities:

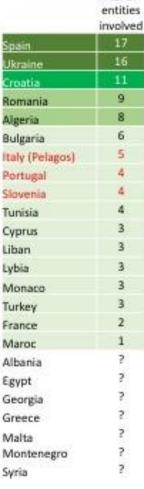
Entity Name						ROL	E			_			-		
Entity Name	Referent Person	tranding Network C	Stranding alert and reporting	Data delivery	Samples delivery	Analyses	Euthanasia	Release	Rehabilitation	Transmission Detabases	Tissue banks	Full address	Email	Phone	Fax
														-	
8							1								
							J.,								
1									1						
							3				1				

17 Parties have answered, listing 102 entities (plus the Egyptian document but received too late to take it into details)

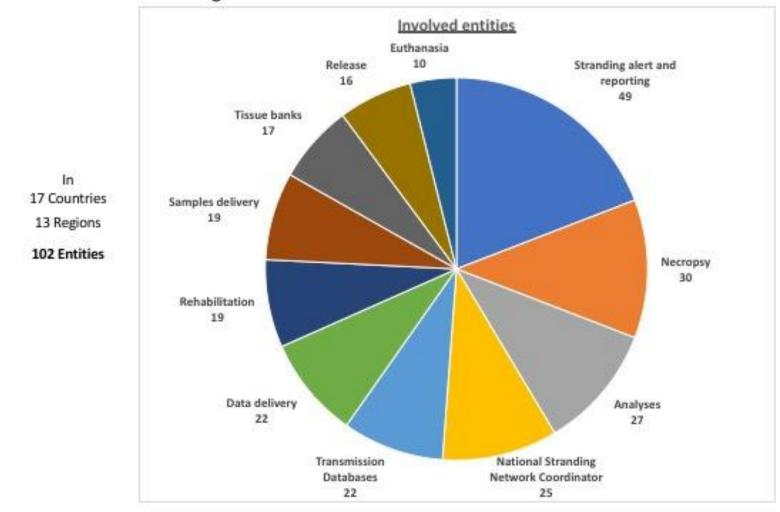
From the 26 ACCOBAMS' Parties 17 answers were received. Obviously this was quite disappointing, however the lack of answer from some of the northern Mediterranean countries does not impede the analyse of the weak points and the description of the needs for ACCOBAMS support.

102 differents entities are involved in the strandings networks of 17 ACCOBAMS' Parties





Nb. of



Who do what in the strandings networks


Focus on some special topics

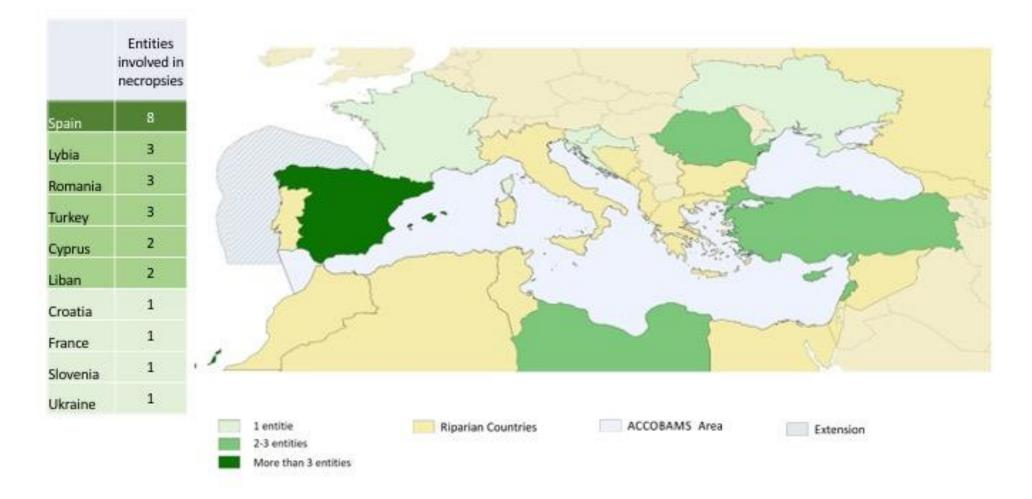




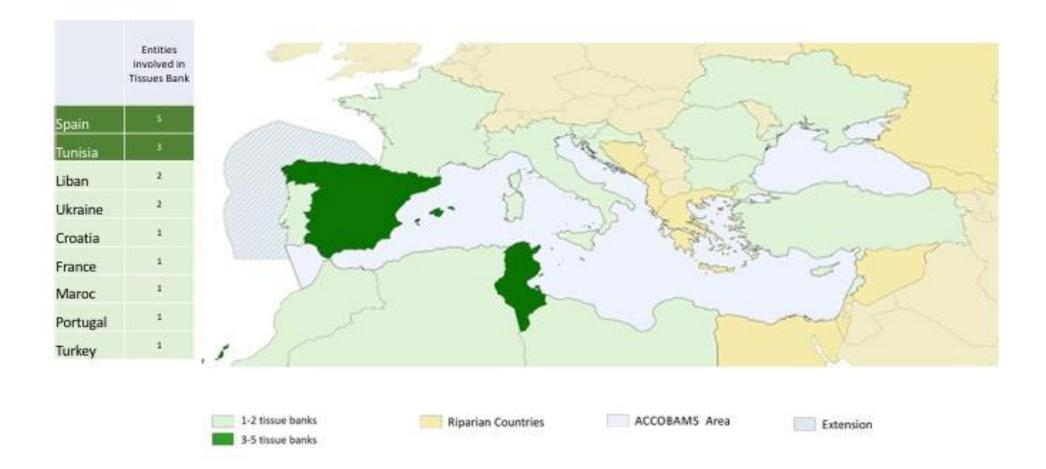




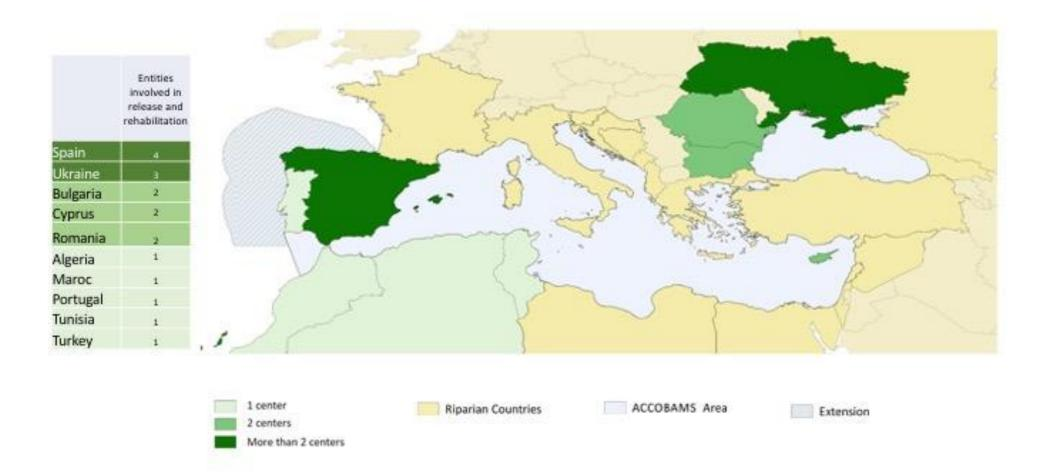




COUNTRIES HAVING TISSUES BANKS

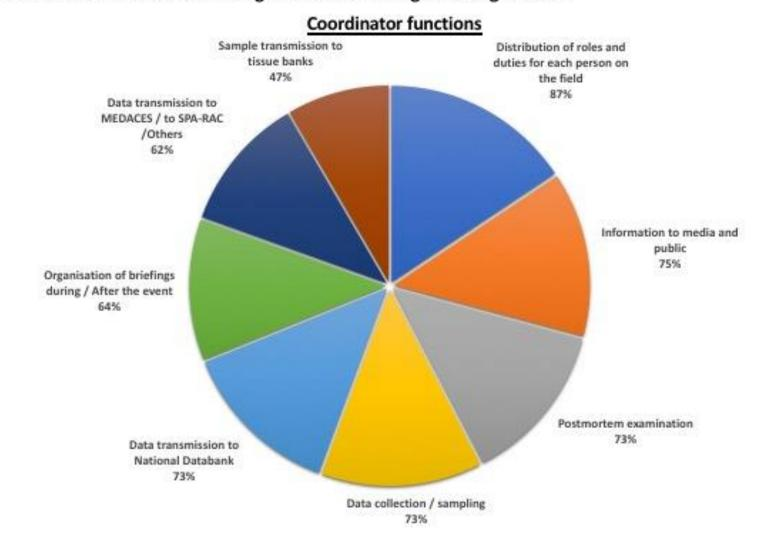


COUNTRIES WITH CENTER FOR RELEASE/REHABILITATION



8- Do you take care of marine debris during necropsy (stomach contents)?

	Marine debris examination
Croatia	Yes
France	Yes
Maroc	Yes
Romania	Yes
Spain	Yes
Tunisia	Yes
Turkey	Yes
Ukraine	Yes



3- What are missions of the National Stranding Coordinator during stranding events?

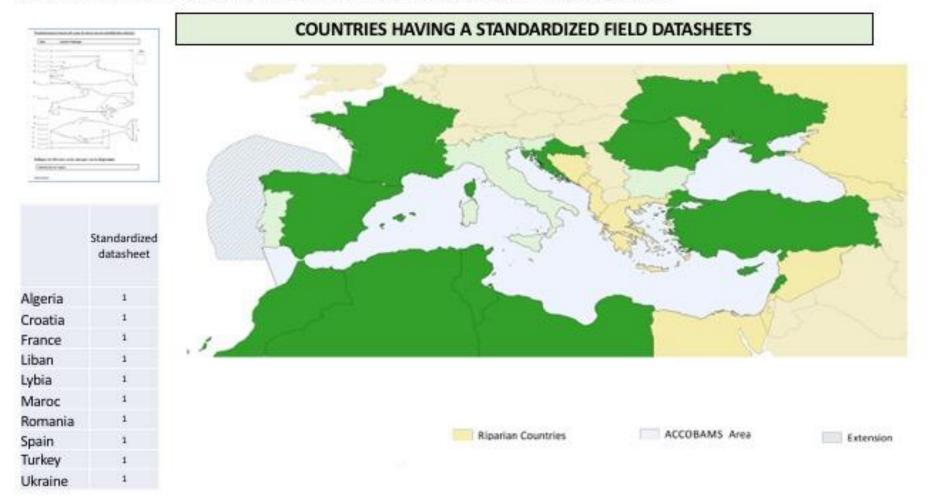
4- Overview of cetacean stranding events in your Country over the last 3 years.

4	More than 100	
3	50 to 100	
2	10 to 50	
1	Less than 10	

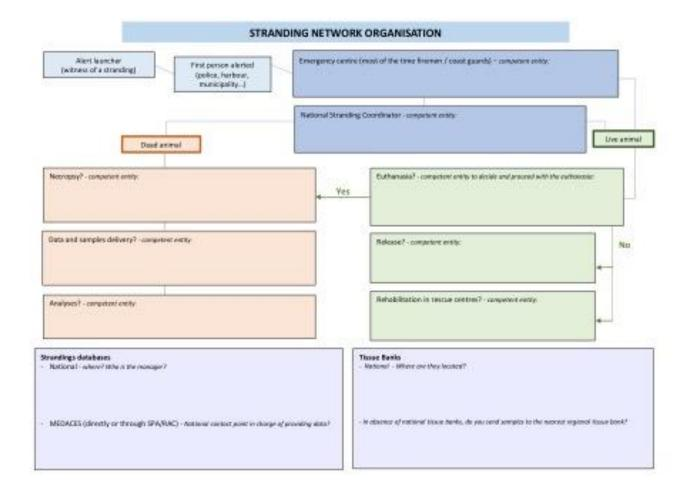


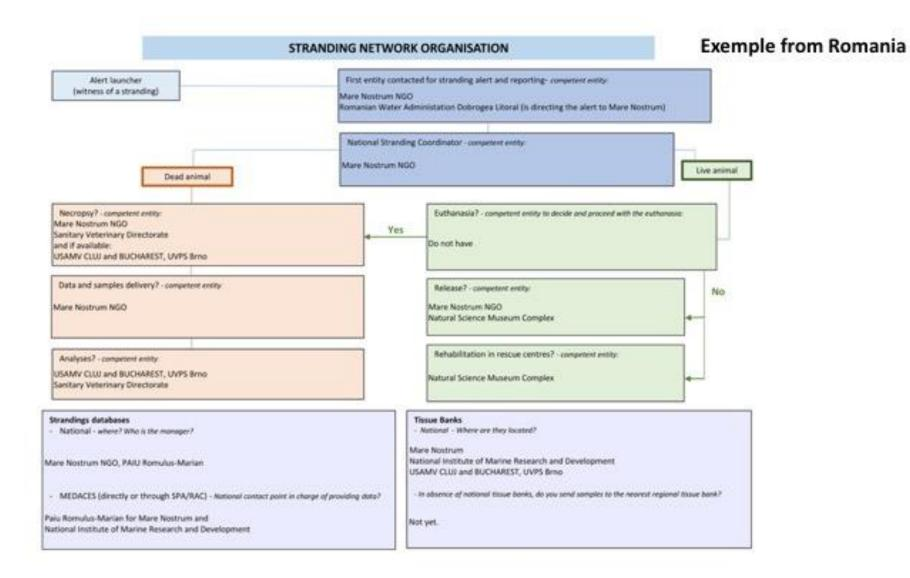
Turkey	4
France	4
Spain Med	3
Spain Atlan	3
Romania	3
Maroc	3
Bulgaria	3
Algeria	3
Ukraine	2
Tunisia	2
Lybia	2
Croatia	2
Slovenia	1
Monaco	1
Liban	1
Cyprus	1
Egypt	1
Ukraine	?
Syria	?
Portugal	?
Montenegro	?
Malta	?
Italy	?
Greece	?
Georgia	?
Albania	?

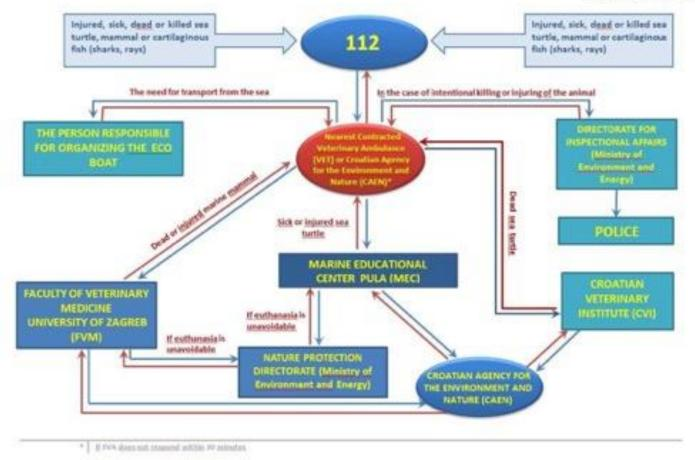
5- Data collection: Please provide the ACCOBAMS Permanent Secretariat with a copy of datasheet used or list the main information to be filled out in the field during the stranding event.



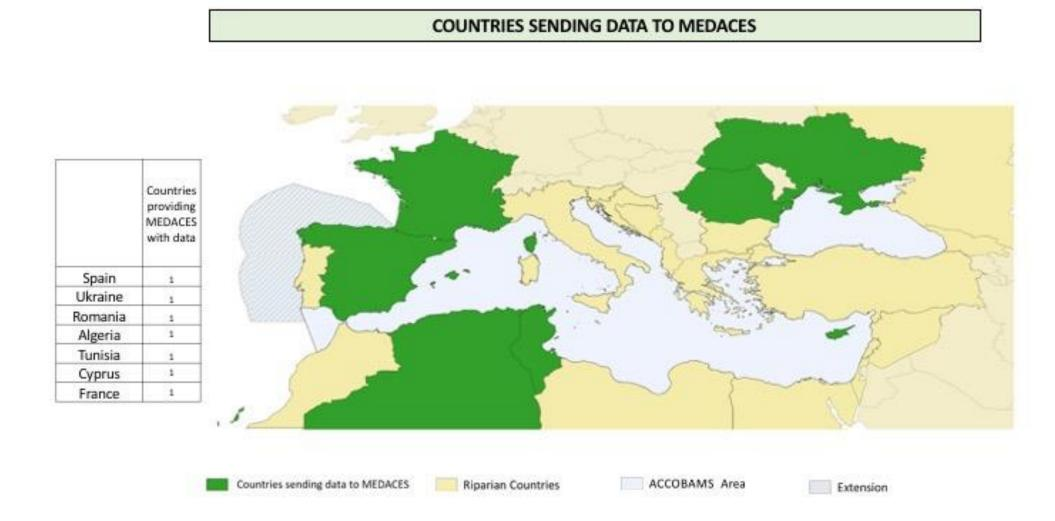
Please filled the "Stranding Network Organisation"/national alert scheme with all relevant information

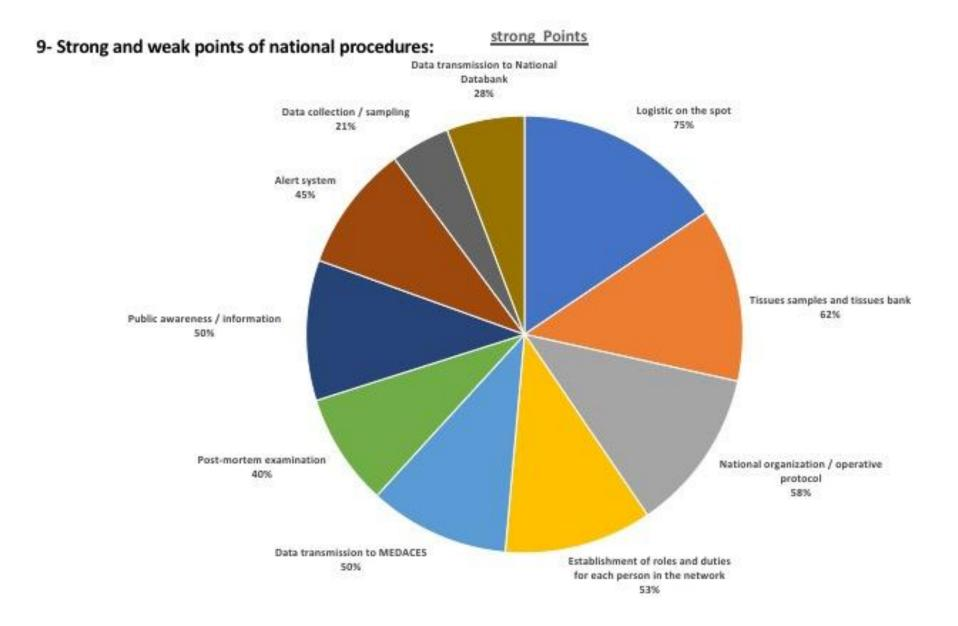


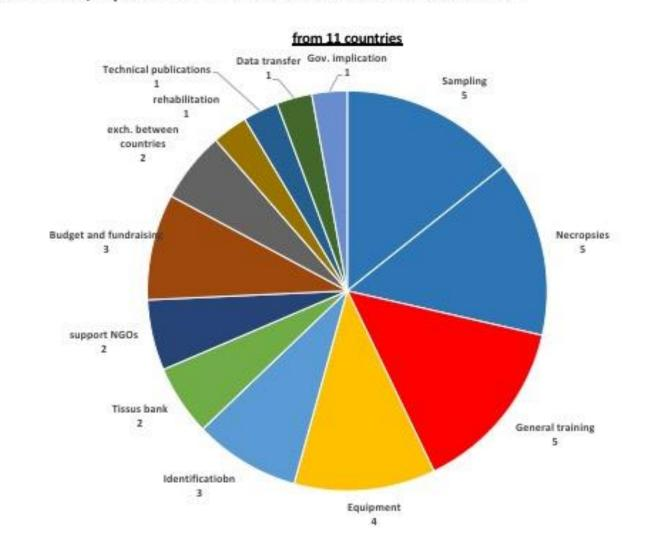




Exemple from Croatia







10- Assistance or support needed/expected from the ACCOBAMS Permanent Secretariat